# **Premierships**

First Eleven	1917-18 1936-37 1966-67	1918-19 1937-38 1974-75	1928-29 1941-42 1977-78	1930-31 1946-47 2018-19*	1931-32 1947-48 2019-20‡	1932-33 1956-57 2023-24	1933-34 1957-58
<b>Second Eleven</b>	1921-22 1975-76	1926-27 1988-89	1927-28 1993-94	1934-35	1935-36	1967-68	1969-70
Third Eleven	1927-28	1935-36	1941-42	2009-10	2023-24		
<b>Fourth Eleven</b>	1928-29	1938-39	1940-41	1948-49	1997-98		
Fifth Eleven	1965-66	1985-86	1989-90	1992-93			
Sixth Eleven	1976-77	2023-24					
Jnr.Under 17	2004-05	2013-14	2017-18	2018-19			
Jnr.Under 16A	1953-54	1955-56	1982-83	1985-86	1988-89	1989-90	2020-21
Jnr.Under 16B	1961-62						
Jnr.Under 15	2012-13	2013-14	2014-15	2022-23			
Jnr.Under 14	1985-86	1986-87					
Jnr.Under 13	2009-10 2022-23	2010-11 2023-24 (	2013-14 (two)	2018-19+	2019-20	2020-21	2021-22
Jnr.Under 12A	1994-95						
Jnr.Under 11	2007-08	2010-11	2012-13 (	(two)			

<sup>\*</sup> white ball final ‡ premiership and white ball + shared premiership

## **Life Members**

1929-30+	J R Armstrong*	1972-73	B.T Stevens*	1999-00	P.S Newton
1929-30+	T J Riley *	1972-73	J.C Macwhirter*	1999-00	D.A Weaver
1929-30+	P T Robertson*	1975-76	N.L Harbour*	2000-01	J.G Fielder*
1929-30+	J F Watson*	1975-76	J.A McDermott*	2002-03	G.I Hay
1935-36+	F Glenie*	1976-77	K.G Watson*	2002-03	S.J Hay
1951-52+	F Armstrong*	1977-78	A.M Graham*	2004-05	J.W.S. Gray
1951-52+	E R Backman*	1978-79	D.C Johnston*	2004-05	J.A. Bailes
1951-52+	L L Bristowe*	1979-80	P.O White	2006-07	G.M Burns*
1951-52+	R Moore*	1980-81	R.E.S McDermott*	2006-07	A.R Paton
1951-52+	J J Ridgway*	1981-82	G.H Pugh*	2006-07	A.J Wood
1951-52+	F Schrape*	1982-83	W.J Trevethan*	2013-14	Mrs G L Hardham
1951-52+	T Walker*	1984-85	D.J Macwhirter	2017-18	J.W Hindmarsh
1951-52+	E Wolsley*	1984-85	R.E Blaze	2018-19	W.P. Walker
1952-53	A Forscutt*	1985-86	D.L Healy*	2018-19	P.G. Hay
1952-53	F Whelan*	1988-89	P.E Hidson	2020-21	M.C. Goold
1956-57	C.M Rundell*	1992-93	P.J Way	2020-21	B.A. Hardham
1961-62	J Berry*	1992-93	D.M Hardham	2020-21	J.C. Martin
1961-62	J.J Gilbert*	1993-94	D.A McDermott	2023-24	J Lockhart
1961-62	A.J Watson*	1993-94	J.R Dennis	2023-24	Mrs J. Martin
1962-63	T.E Kirk*	1994-95	L.A Hardham		
1963-64	A.J Schrape*	1995-96	D.J Wilkinson		
1964-65	J.W McAlister OAM*	1995-96	J.E Graham		
1967-68	E.A Watson*	1996-97	S. Gifford	+ Indicat	tes the season or earlier
1967-68	V.J Williams*	1996-97	S.C Goold	* Deceas	ed
1971-72	M.F Hardham*	1998-99	I.L Walker*		
1972-73	J Hindmarsh*	1998-99	Mrs E Harbour		

Annual Report 2023-24

#### **Honour Roll**

#### **Treasurers**

1910-13 unknown 1913-14 J. West

1914-15 E. J. Day

1915-17 unknown

1917-19 L. L. Bristowe

1920-21 W. J. Wilde

1921-50 J. F. Watson

1950-56 A. J. Watson

1956-60 R. Hanna

1960-62 R.E.S. McDermott

1962-65 J. J. Gilbert

1965-66 W. G. Butler

1966-68 T. N. Wanliss

1968-70 D. J. Wilkinson

1970-71 A. R. Cooke

1971-75 R. G. Coghill

1975-76 G. M. Ryan

1976-78 P. E. Hidson

1978-80 J. R. Dennis

1980-81 R. J. Parker

1981-82 H. J. Hayes

1982-83 L. A. Hardham

1983-84 P. S. Newton

1984-88 J. R. Dennis

1988-89 P. G. Hay

1989-90 G. de Laine

1990-91 P. G. Hay

1991-98 J. R. Dennis

1998-01 P. G. Hay

2001-02 P. Hay/D. Hardham

2002-07 S. J. Hay

2007-24 M. C. Goold

#### **Presidents**

1910-13 unknown

1913-15 H. Thomson

1915-17 unknown

1917-19 R. L. Dick

1919-22 J. R. Armstrong

1922-52 T. J. Riley

1952-54 V. Rees

1954-60 T. E. Kirk

1960-66 A. J. Schrape

1966-70 J. J. Gilbert

1970-74 J. Hindmarsh

1974-75 B. T. Stevens

1975-77 W. J. Trevethan

1977-81 Dr. D. L. Healy

1981-82 J. R. Dennis

1982-86 P. E. Hidson

1986-89 S. Gifford

1989-91 G. M. Burns

1991-95 L. A. Hardham

1995-01 S. J. Hay

2001-03 G. I. Hay

2003-09 S. C. Goold

2009-13 W. P. Walker

2013-24 J. C. Martin

#### Secretaries

1910-11 Mr. Crook

1911-13 W. E Day

1913-14 H. Cooper

1914-16 E J. Day

1916-19 L.V. Mudge

1919-22 W. J. Wilde

1922-45 P. T. Robertson

1945-62 J. J. Gilbert

1962-65 R.E.S. McDermott

1965-69 B. T. Stevens

1969-70 A. K. Cooper

1970-72 B. T. Stevens

1972-74 R. E. Blaze

1974-75 D. J. Macwhirter

1975-81 A. M. Graham

1981-82 S. C. Goold

1982-83 M. T. Pellissier

1983-85 Mrs G. L. Hardham

1985-88 L. A. Hardham

1988-91 J. Gray

1991-96 S. C. Goold

1996-00 P. A. Blum

2000-01 J. W. Hindmarsh

2001-02 J. Gray

2002-07 D. M. Hardham

2007-09 P. A. Carter

2009-11 A. J. Wood

2011-24 Mrs J. Martin



Treasurer Matthew Goold



President Jarrod Martin



Secretary
Jan Martin

## **Committee of Management**

#### **SEASON 2023-24**

#### **Attendance (2 meetings convened)**

President	Jarrod Martin	2
Vice President	James Lockhart	2
Treasurer	Matt Goold	1
Secretary	Jan Martin	1
Junior Co-Ordinator	Mark Langham	2
General Committee	Alex Ross	2
General Committee	Xavier Ross	2
General Committee	Matt Anstee	2
General Committee	Alex Hay	2

## **Major Club Sponsors**

GARY PEER REAL ESTATE (CARNEGIE)

Telephone: 9563 1666

**BAILEY TIMMS LAWYERS** 

Telephone: 9544 0077

**UNIQUE COLLISION** Telephone: 0456 555 560

Visit the MCC website at http://www.murrumbeenacc.com/

## **President's Report**

Members of the Club, Ladies and Gentlemen,

On behalf of the Murrumbeena Cricket Club Committee, it gives me great pleasure to present to you the 2023/24 Annual Report and Balance Sheet for your consideration and adoption.

What an amazing season!! Season 2023/24 was one of remarkable on field success for the Murrumbeena Cricket Club, with three senior premierships and two junior premierships, making it a historic season for us.

The 1st XI had an outstanding 2023/24 season under the leadership of captain Alex Ross. The team welcomed new players Arshaan Jasani, Nic Cowling, Kunj Desai and Adam Fraine who all made significant contributions to the team throughout the season. After losing the first match of the season to Carnegie, the team put together a string of wins and was on top of the ladder with 4 matches to go in the season. This is when the season took a turn, 3 losses in the last 4 matches saw them fall to 3rd place and book themselves an away semi-final against Parkdale United. Murrumbeena needed to turn the tables on Parkdale United who had won the last match comfortably by bowling us out for 55. Batting first on a hot day Beena put up a competitive score of 233 thanks to a gutsy and ultimately match winning 98 off 211 balls from veteran Brett Hardham with good support from Will Kelly (55). The Parkdale United chase got off to a good start and they looked in control at 3-136, but with 56.5 overs of spin and 8-139 combined from Adam Fraine (6/71) and Tej Gandhi (2/68) Beena managed to wrestle control of the match back and win by 39 runs. The Grand Final away against McKinnon was one of the most competitive and nerve wracking matches I have ever watched. Batting first, Beena was in trouble at 5/69, but a captain's knock of 57 off 132 balls from Alex Ross got the innings back on track. Contributions of 26 from Xavier Ross and 19\* from Adam Fraine to go with Cooper Anstee's 33 at the top of the order meant Beena was able to scratch together a total of 173. It seemed to be under par for the ground and wicket but, as always, runs on the board are worth their weight in gold, especially in Grand Finals. All the bowlers worked extremely hard but did not get the rewards and at 2/101 McKinnon looked in the box seat to win the match. But the entire Beena team stayed upbeat, kept the buzz in the field and as every wicket fell the pressure on the McKinnon players grew. Tej Gandhi (man of the match) bowled gallantly all day ending up with figures of 6/68 off 30.5 overs and bowled Beena to victory and back into Championship division. An amazing effort from the entire team and I could not be prouder of the resilience shown by the whole team in both the semi and grand finals. An amazing day for all the players and supporters.

Zane Goold again took the reins of the 2nd XI as we welcomed some new and old faces into the team. Parth Shah joined from Carnegie and Matthew Williams made his return to the playing field after many years on the sideline. With a good mix of youth and experience the team played well throughout the season and finished the regular season 2nd on the table. The home semi-final against Carnegie unfortunately did not go to plan. Bowling first Beena dismissed Carnegie for 177, which looked under par on a flat deck at Beena with a fast outfield. Unfortunately, this proved not to be the case. Some poor batting from the top order saw Beena on the ropes at 5/77. Jimmy Handley batted cautiously and compiled 65 not out off 114, but ultimately, he ran out of partners with the score on 168. A 9-run loss was a disappointing end to the season for the 2nd XI, but with some significant improvement from some of the younger members the team will look to improve next season and win that elusive flag.

Aidan Ross led the 3rd XI to premiership glory with a perfect blend of young talent and experienced players. The team played good consistent cricket throughout the season with evergreen Leigh Hardham leading the way with the bat and Charlie Lloyd and Lachie Carter leading the wicket takers. After a solid team effort defeating Cheltenham by 30 runs in the semi-final, a grand-final on the Beena main ground against Aspendale beckoned. The match got off to a quick start thanks to James Lockhart who did the bulk of the scoring in an 88-run opening stand with Aidan Ross. James Lockhart was later dismissed for a well compiled 98 runs, falling agonisingly short of a hundred. Some more solid contributions from the middle and lower order saw the team bat out the 80 overs to put up a strong score of 9/274. A perfect start to our bowling innings saw Liam Anstee taking a wicket with just the second ball of the day. Wickets fell regularly and Aspendale fell to 5/60, but a 6th wicket partnership of 78 started to bring the game back onto level terms. Lachie Carter and Charlie Lloyd dismissed the two set batsmen and wickets then began to fall. Aspendale all out for 192, an 82-run win for the Murrumbeena 3rd XI and a deserved man of the match award to James Lockhart for his 98.

## President's Report (cont)

Sri Thangaraju once again captained the 4th XI with hopes of securing the premiership that has so far eluded him as skipper. The team once again had a fantastic home and away season finishing the season 2nd on the ladder. A strong win over Parkdale in the semi-final meant they needed to travel to rivals Middle Park for the grand final. Unfortunately, the team was not able to play their best cricket on the day and was comfortably beaten by Middle Park. Another great season from the team and I am sure they will come back again next year to hopefully win that premiership they have been working so hard for.

The Club put together a 5th XI for the first time in many years and Prayank Gupta put his hand up to lead the team. He did a fantastic job as captain and worked extremely well with the young junior players Kadyn D'Aulerio, Luke Yankov and Giorgi Tragomalis who played throughout the season. A slow start to the season turned around and the team managed to work their way up to 3rd place on the table and play off in a semifinal against Parkdale United. Unfortunately, the team was unable to bring its best form on the day and was knocked out of the finals. A fantastic effort from Prayank and the team and so pleasing from a Club point of view to have 5 teams once again on Saturday.

The Club welcomed back Jag Gill and he led our Sunday team. It was the first time we have had a Sunday team for some years, playing in the CSB Division 1 Sunday competition. Jag combined new players he brought to the Club as well as some existing club players and the team had a fantastic season. They finished the season 4th and accounted for Hampton in the semi-final. The team advanced to the grand final which they played away against Emmanuel South Oakleigh. Well supported by many Club members, the team were able to post a competitive score of 128 batting first. Some tight bowling and pressure in the field meant that Murrumbeena bowled Emmanuel out for 64. A fantastic day for the players and supporters in attendance.

The junior program was once again expertly overseen by our junior coordinator Mark Langham and his hardworking junior committee. We were able to field 15 junior teams across 5 different age groups including our U14 girls' team. It was an extremely successful season on field for the juniors with 3 teams making it through to Grand Finals and two teams winning the Premiership cup. One of the many highlights of the season being the Grand Final between our two U13B teams (Ward & Naulls). An extremely close fought match played in great spirit between the two teams. We also had a busy Woolworths Cricket Blast program which ran smoothly thanks to the help of Simon Croxford and his many parent helpers.

I want to extend my deepest gratitude to our major sponsors: Bailey Timms Lawyers, Gary Peer Real Estate, and Unique Collision. Your unwavering support has been crucial to our success, and we are sincerely thankful for your continued commitment. I also want to acknowledge and thank all our local sponsors and player sponsors for their support.

A special thanks goes to Leigh Hardham for his diligent work in organising and promoting the Special Effort raffle, a significant source of revenue for our Club.

As we eagerly anticipate the upcoming season, we are excited to build upon this year's remarkable achievements both on and off the field. To our members, sponsors, and supporters, thank you for your ongoing support. I look forward to seeing everyone around the Club next season.

Go Beena!

# **Financial Report**

The Financial Report was not received in sufficient time to include in this report, but will be available as a separate document for the AGM. Following the AGM the Financial report and statements will be inserted into the report.

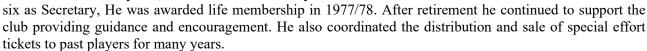
#### Alan Graham 1947-2023

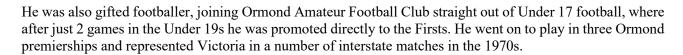
It is with much sadness we report the passing of Alan Graham, a Life Member and stalwart of the club. His contributions both on and off the field were a major factor in shaping the club as we know it today.

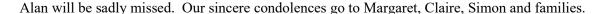
A local Murrumbeena lad, Alan played his first game for the club in 1958, graduated to senior cricket in 1963/64, and with the exception of two seasons in National Service, played continuously until retiring following the 1982/83 Season. There were some cameo appearances in lower XI's in later years. AG was a formidable player in a successful First XI era, playing 175 matches in the 1st XI in sixteen seasons.

He bowled fastish off-spin, claiming 325 First XI wickets, and was a handy batsman, scoring a First XI century in 1965/66, and another in a rare appearance in the Second XI in 1972/73. He was an outstanding fieldsman who had the knack of turning a game through his brilliance in the field. Alan was a three-time First XI premiership player, winning two of his three bowling averages in premiership years. His exceptional career was acknowledged when he was honoured and selected as member of the Murrumbeena Team of the Century.

Alan was an accomplished administrator and served on the committee for 13 years, seven as Social Secretary and










The club fielded six senior teams in the Cricket Southern Bayside; Three 2-day teams competed in Divisions 1, 3 and 5, while three 1-day teams played in Divisions 6 and 8, plus Sunday Division 1 (considered our 6th XI). We also entered a team in the CSB T20 competition.

The 1st and 2nd XIs played their home games at Peter Robertson Oval, Kangaroo Road, Murrumbeena; the 3rd and 4th XIs played at Glen Huntly Park, corner Booran and Neerim Roads, Glen Huntly; the 5th XI played on a synthetic wicket at Caulfield Park/Oval 5, while the 6th XI used Peter Robertson Oval

The club fielded 13 junior teams in the Inner South East Cricket competition: one Under 17, two Under 15, four Under 13 and seven Under 11 teams. We also fielded a team in the All Girls Cricket Competition, Under 14 grade.

Junior home grounds were spread across Murrumbeena Park (U17 and U15 turf, U13 and U11 synthetic), Glen Huntly Park (U15 turf) and Duncan Mackinnon (U13 and U11). The All Girls team played their home games at Duncan Mackinnon.

We are grateful to Glen Eira Council for allowing us use of all the grounds we used and for the preparation of the turf wickets.



## **Team Reports and Averages**

The team reports and averages for our teams follow. The names appearing above the dividing line are those players who fulfilled all qualifications to win an average.

The necessary qualifications, changed in the constitution of the Club at the eighty-sixth Annual General Meeting, follow:

#### **Batting**

- a) played in half the matches
- b) batted in seven innings
- c) made the required number of runs namely:

1st XI	200
2nd XI	170
Other Senior XIs	150
Under 16&17	120
Under 15	100

#### **Bowling**

- a) played in half the matches
- b) bowled the required number of balls
- c) taken the required number of wickets namely:

1st XI	400 balls and 20 wickets
2nd XI	300 balls and 17 wickets
Other Senior XIs	200 balls and 15 wickets
Under 16&17	120 balls and 12 wickets
Under 15	100 balls and 10 wickets

No averages are awarded to the Under 13 and Under 11 teams due to the style of play that encourages participation by all members of the team.

## First Eleven Report

CAPTAIN: Alex Ross VICE-CAPTAIN Will Kelly

After a disappointing 2022/23 season, Murrumbeena looked to 2023/24 as a great opportunity to get back up to Championship Division with our first season back in Division 1 since 2019/20.

After a rain affected Round 1, our season kicked off against cross-town rivals Carnegie, who had finished on top of the ladder last season. We went into the match full of confidence, with 3 debutants, Carnegie batted first and got to a very competitive score of 205. Our best bowlers were young pair Jack Anstee (2/29) and Kunj Desai (3/55). Our run chase started strong with Alex Hay (42), Tej Gandhi (39), and Will Kelly (36) all getting starts but ultimately Murrumbeena lost by 24 runs.

We then faced Dingley away, batted first and were under pressure in the first powerplay being 3/20. A top scoring Tej Gandhi (58), shared partnerships with Will Kelly (29), and Alex Ross (41\*) and took us to a competitive score of 171. Early wickets with the new ball put Dingley on the backfoot for the whole innings, a strong team bowling performance secured our first win for the year, bowling out Dingley for 115, a bonus point victory. Troy Ryan (3/7) led the way with Jack Anstee (2/30) providing support and Tej Gandhi (2/11) completing a man of the match performance.

Our new recruits set up back-to-back victories, beating Brighton District by 6 wickets. Kunj Desai (3/28) bowled exceptionally well in the middle order, with Troy Ryan (2/16) and Dan Parkinson (2/31) also having a great day to restrict Brighton District to 153. Nic Cowling (66) was our anchor in the top order with Tej Gandhi (34\*) and Arshaan Jasani (22) playing great supportive roles.

Murrumbeena then found itself in a top of the table clash against rivals McKinnon. We batted first and found ourselves in big trouble at 5/35. Tej Gandhi (36) again held our top order together, with Xavier Ross (17) supporting a big partnership to get us to 5/88, but the tail collapsed to be all out for 102. Early wickets were key and that is what our new ball bowlers provided. Troy Ryan (6/18) with his best match for the club to date, ripping through McKinnon's side. Jack Anstee (2/20) and Dan Parkinson (2/3) getting amongst the wickets too to bowl McKinnon out for an astonishing 42.

## First Eleven Report (cont)

Looking to keep the momentum going, we played South Caulfield Seconds away in round 6. The return of Brett Hardham (30) was crucial, opening the batting and seeing off the new ball. Tej Gandhi (63) and Xavier Ross (29) for the second consecutive week bonding for a crucial partnership to take us from 4/83 to 5/162.

Murrumbeena finished with a very competitive score of 179. Regular wickets throughout our bowling innings never gave South Caulfield a chance, with multiple contributors with the ball. Tej Gandhi (3/17) and Troy Ryan (2/16) leading the way, bowling very economically. Dan Parkinson (1/19) bowled a gutsy spell on one leg, and Adam Fraine (1/25) took a wicket on debut.

We faced Parkdale United at home to round out the white ball cricket for the season. Brett Hardham (45) again getting us off to a great start, but it was the game changing 7th wicket partnership that saw us to a nailbiting 17 run victory. Will Kelly (45\*) and Kunj Desai (18\*) put on 60 runs unbeaten to end the innings. At 3/94 in reply, Parkdale United looked set to win but spin kings Adam Fraine (3/31) and Tej Gandhi (1/34) broke the game open. Troy Ryan (3/16) and Jack Anstee (2/19) finished off the tail to round out the one dayers on a 5 game winning streak.

Into two day cricket, we played Parkdale away. We bowled first and never gave Parkdale a chance. Tej Gandhi (4/14), Kunj Desai (3/18) and Troy Ryan (2/21) all having excellent spells to bowl out Parkdale for 72. We chased their total on Day 1 with Tej Gandhi (77) and Xavier Ross (30) getting us to 6/153 before rain affected our opportunity at outright victory.

Rain also affected the first day of our clash with Carnegie, with the second day becoming a one dayer. Carnegie made 193, with Kunj Desai (2/46) bowling a crucial spell to end the innings. In reply, Will Kelly (77\*) steered us to victory in a thrilling run chase to win with 1 over to spare. Murrumbeena headed into the Christmas break top of the ladder 7-1-1, having beaten all seven opposition teams in succession.

A draw and back-to-back losses kicked off 2024. A rain affected match against Dingley resulted in a draw, then relegation-bound Brighton District chased down our 174 in an exciting match, before a top of the table clash against McKinnon ended in a 31 run defeat and dropping from top-place on the ladder.

Looking to gain momentum in February. We played South Caulfield in a crucial clash. After bowling them out for 152 with all bowlers getting amongst the wickets, our young stars in Cooper Anstee (76), Arshaan Jasani (60) and Xavier Ross (58) made light work of South Caulfield's bowling attack.

Our final game of the season was away to Parkdale United, playing for 2nd place and a home final. Murrumbeena was bowled out for 55 before Parkdale United made 264, and dropped to third on the ladder.

Into finals for the first time since 2019/20, Murrumbeena was eager to go all the way. We were back at Parkdale United again. Batting first, Brett Hardham (98) and Will Kelly (55) put together a match-defining partnership in scorching heat. Tej Gandhi (38) and Adam Fraine (17) were the backbone of the middle order to be bowled out for 233. Parkdale United battled away to threaten our imposing total being 3/136, before Adam Fraine put the team on his back to bowl 29 consecutive overs in 38\* heat. Fraine ultimately finished with 6/71, a maiden 5 wicket haul in the first eleven. Tej Gandhi also bowled with great courage, bowling 27 overs for 2/68. We bowled out Parkdale United for 194 to win a thrilling semi-final.

Up against McKinnon at their ground in the Grand Final, Murrumbeena batted first on a good looking deck. 18 year old Cooper Anstee batted patiently to see off the new ball and make 33. A few quick wickets saw us go from 1/44 to 5/69, before brothers Alex Ross and Xavier Ross came together to put the brakes on McKinnon's charge. Xavier was bowled for 26 when we were 125, before Alex was dismissed for 57. Adam Fraine (19\*) dug through with the tail, to get us to 173. In reply, McKinnon looked set at tea being 2/101, before a warhorse spell from Troy Ryan (2/48 from 20 overs) brought us right back into the contest with them now 6/120. McKinnon continued to be ahead in the tight contest, but Tej Gandhi bowled a premiership winning spell after tea, and took the final wicket to bowl out McKinnon for 169, winning the premiership by 4 runs. Tej Gandhi was awarded Man of the Match with figures of 6/68 off 31 overs.

A massive thank you to John Dennis for continuous support scoring each week, and to John Hindmarsh for his efforts as chairman of selectors and appreciated support all year. Thank you to Jarrod Martin, Jan Martin, Matthew Goold, and all committee members for their tireless work throughout the season. Go Beena.

**Best Performances**, Batting: A Hay 42; T Gandhi 39, 58, 34\*, 36, 63, 77, 66, 35; N Cowling 66; W Kelly 36, 45\*, 77\*, 39, 55; AR Ross 41\*, 57; B Hardham 30, 45, 98; X Ross 30, 58; C Anstee 76, 33; A Jasani 60

**Bowling:** K Desai 3/55, 3/28, 3/18; T Ryan 3/7, 6/18, 3/16, 4/25, 3/42; A Fraine 3/31, 3/29, 3/13, 6/71; T Gandhi 3/17, 4/14, 3/42, 4/61, 5/65, 6/68

# CSB Division 1 Premiers 2023/24



Standing: Brett Hardham, Cooper Anstee, Kunj Desai (sub), Troy Ryan, Adam Fraine, Tej Gandhi, Nic Cowling (sub), John Dennis (Scorer), Jarrod Martin (President) Kneeling: Xavier Ross, Arshaan Jasani, Alex Ross (Captain), Will Kelly (VC), Dan Parkinson, Jack Anstee

#### **First XI Grand Final**

#### McKinnon vs Murrumbeena

Played at McKinnon, 16,17 March, 2024 Umpires: John Krause, Peter Mason Toss won by A Ross (Murrumbeena)

Murrumbeena		Runs	Fours	Sixes
C Anstee	b King	33	2	
A Jasani	c Howell b van der Wert	8		
B Hardham	st D Howel b van Duyker	9	2	
W Kelly	b Weerakoon	4		
T Gandhi	lbw King	4	1	
*A Ross	c&b van Duyker	57	7	
+X Ross	b van der Wert	26	4	
A Fraine	not out	19		
D Parkinson	c Heath b Weerakoon	1		
J Anstee	c Pantling b van Duyker	6		
T Ryan	lbw van Duyker	0		
Extras	(1 nb, 5 lb)	6		
Total	(78.4 overs)	173		
- 11 (140 1 4	4 00 1 1 0 44 11 11	0 54 0		4 50

**Fall of Wickets:** 1-26 Jasani; 2-44 Hardham; 3-54 C Anstee; 4-58 Gandhi; 5-69 Kelly; 6-125 X Ross; 7-153 A Ross; 8-154 Parkinson; 9-173 J Anstee; 10-173 Ryan

Bowling	Overs	Mdns	Wkts	Runs
W King	23	9	2	62
N van der Wert	15	4	2	36
U van Duyker	27.4	11	4	35
V Weerakoon	12	2	2	35

McKinnon		Runs	Fours	Sixes
L Weiss	c X Ross b Ryan	37	6	
L Heath	c&b Gandhi	18	2	1
*W King	c Cowling (sub) b Gandhi	34	2	1
M Ferne	lbw Ryan	13	2	
U van Duyker	st X Ross b Gandhi	32	2	1
R Taylor	lbw Gandhi	0		
N van der Wert	st X Ross b Gandhi	0		
J McCulley	run out (Parkinson, Gandh	ni) 7	1	
V Weerakoon	b Gandhi	14		
+D Howell	b Fraine	6	1	
B Pantling	not out	0		
Extras	(3 b, 1 lb, 3 nb, 1 w)	8		
Total	(75.1 overs)	169		

**Fall of Wickets:** 1-36 Heath; 2-80 Weiss; 3-101 Ferne; 4-118 King; 5-118 Taylor; 6-120 van der Wert; 7-148 van Duyker; 8-149 McCulley; 9-165 Howell; 10-169 Weerakoon

Bowling	Overs	Mdns	Wkts	Runs
T Ryan	20	5	2	48
J Anstee	6	4	0	5
T Gandhi	30.5	7	6	68
A Fraine	15.2	2	1	37
D Parkinson	3	0	0	7

Murrumbeena won by 4 runs on First Innings

# First XI Results

1	Parkdale		No Dlay
			No Play
2	Carnegie Carnegie Murrumbeena	7/205 9/181	Lost K Desai 3/55 A Hay 42, T Gandhi 39, W Kelly 36
3	<b>Dingley</b> Murrumbeena Dingley	6/170 115	Won T Gandhi 58, AR Ross 41* T Ryan 3/7
4	Brighton District Brighton Dist Murrumbeena	8/153 4/156	Won K Desai 3/28 N Cowling 66, T Gandhi 34*
5	McKinnon Murrumbeena McKinnon	102 42	Won T Gandhi 36 X Ross 4 ct, T Ryan 6/18
6	South Caulfield (2) Murrumbeena Sth Caulfield 2		Won B Hardham 30, T Gandhi 63 T Gandhi 3/17
7	Parkdale United Murrumbeena Parkdale Utd	6/160 143	Won B Hardham 45, W Kelly 45* A Fraine 3/31, T Ryan 3/16
8	Parkdale Parkdale Murrumbeena	72 6/153	<b>Won</b> T Gandhi 4/14, D Parkinson 3 ct, K Desai 3/18 T Gandhi 77, X Ross 30
9	Carnegie		Won
	Carnegie Murrumbeena	7/193 7/194	W Kelly 77*
10	Dingley Dingley Murrumbeena	196 2/42	Draw T Gandhi 3/42, T Ryan 4/25
11	Brighton District Murrumbeena Brighton Dist	174 7/175	Lost T Gandhi 66 A Fraine 3/29
12	McKinnon McKinnon Murrumbeena	157 126	Lost T Gandhi 4/61, A Fraine 3/13 W Kelly 39
13	South Caulfield (2) Sth Caulfield 2 Murrumbeena	152 3/257	Won X Ross 4 ct, T Ryan 3/42 C Anstee 76, A Jasani 60, X Ross 58
14	Parkdale United	5.5	Lost
	Murrumbeena Parkdale Utd	55 264	X Ross 2 ct 1 st, T Gandhi 5/65
SF	Parkdale United Murrumbeena Parkdale Utd	233 194	Won B Hardham 98, W Kelly 55, T Gandhi 35 W Kelly 3 ct, T Gandhi 2/68, A Fraine 6/71
GF	McKinnon		Won
	Murrumbeena McKinnon	173 169	C Anstee 33, AR Ross 57, X Ross 26 T Gandhi 6/68, X Ross 1 ct 2 st, T Ryan 2/48

Annual Report 2023-24

# First XI Averages





Tej Gandhi

Runouts/Extras

Team Total

Troy Ryan

Batsman	Games	Inns	NO	Runs	HS	Average	50's	100's	Ct	Stmp
Tej Gandhi	15	13	1	461	77	38.42	4		9	
William Kelly	15	13	2	319	77*	29.00	2		6	
Brett Hardham	11	11	1	261	98	26.10	1		3	
Alex Ross	15	14	3	215	57	19.55	1		8	
Xavier Ross	15	14	1	246	58	18.92	1		19	7
Cooper Anstee	4	4	0	111	76	27.75	1		1	
Adam Fraine	10	8	2	83	19	13.83			1	
Alex Hay	5	5	0	68	42	13.60			1	
Nicholas Cowling	8	8	1	95	66	13.57	1		4	
Arshaan Jasani	8	8	0	97	60	12.13	1		3	
Kunj Desai	11	6	2	45	18*	11.25			4	
Jack Anstee	14	7	1	47	17*	7.83			1	
Jarrod Martin	3	3	1	15	14*	7.50			1	
Dan Parkinson	14	11	4	42	9*	6.00			6	
Troy Ryan	15	7	3	3	1*	0.75			5	
Spencer Hawkins	2	0								
Extras				247						
Team Total		132	22	2355		21.41				
Bowler	Games	ВВ	s v	/kts	Runs	Average		5WI	Best	
Troy Ryan	15	994	1	32	429	13.41		1	6/18	
Tej Gandhi	15	1210	)	36	570	15.83		2	6/68	
Adam Fraine	10	758	3	20	368	18.40		1	6/71	
Jack Anstee	14	600	)	16	299	18.69			2/17	
Kunj Desai	11	372	2	13	246	18.92			3/18	
Dan Parkinson	14	504		11	315	28.64			2/3	
Spencer Hawkins	2	60		1	46	46.00			1/21	
William Kelly	15	18		0	14					
Alex Hay	5	60	)	0	45					

Annual Report 2023-24 Page 13

46

17.36

2378

137

## **Second Eleven Report**

CAPTAIN: Zane Goold

With the first two games of the season being washed out, we kicked off our campaign for the 23/24 season with the local derby against Carnegie. They were at 5-104, and we felt on top, but they managed to grind out a defendable score of 180, which proved to be too much for us to chase down. Josh Vanderkruk took 4 wickets and bowled well. Path Shah made 35 with the bat, but otherwise, not too many troubled the scorers that day.

Struggling again with the bat, we secured a win against Dingley. The top score went to Adam Fraine in his first game for the club with 30, and Parth Shah had a day out with the ball, taking 5 wickets in a close run chase to secure victory. We had another win in the following match against McKinnon, which was spicier than a Mexican burrito bowl. Brett Hardham and Adam Fraine made 91 and 73 respectively, setting us up with a big first innings total of 243. Fraine followed it up with 5 wickets, bowling out McKinnon for 74.

We were still struggling with our batting performance when we played Bayside, and we again lost a tight match with a low score on the board. This would be our last loss until the final round as we started to pull together good performances with both bat and ball. We were much more suited to the longer format of the game, with wins coming against Mordialloc, with Vanderkruk taking 4 wickets and Matt Williams with 3, and 72 not out for Alex Hay to win by 9 wickets.

We secured a strong win over Heatherton, with Cooper Anstee and Jarrod Martin putting on a 105-run partnership following Matt Williams dismissal in the first over after struggling to lay bat on ball and also managing to kick a ball that broke his toe. Vanderkruk had figures of 5 for 41 off his 8 overs.

We played Dingley in a game interrupted by weather where we had them at 6 for 75, and they ended up making 161. Still, even after they got away from us, we knew that if we batted our overs, we would be able to chase down a perceived low score. We were going okay but kept losing wickets throughout the innings, being at one stage 7-126. Liam Anstee and Spencer Hawkins put together an unbeaten 72-run partnership as we ended up winning well that day, with Liam making 61 not out and really cementing his spot in the 2nds for the rest of the season.

Good wins followed against Bayside, with Jarrod Martin getting a half ton, and McKinnon, with Aashan Jasani (63) and Cooper Anstee (95) adding 171 for the opening partnership. We went into the finals with a loss against Mordialloc in the last round of the season, which ended up being the form that we took into finals. Our semi-final exit against Carnegie was a disappointing finish to what was a very dominant season. Our batting and bowling this season were some of the best I've seen from a 2nd XI team in recent years. We really have a strong team that will compete for flags, and I've thoroughly enjoyed leading this team in these last few seasons and look forward to seeing them win some silverware in years to come.

**Best Performances, Batting:** P Shah 35, 45\*; A Fraine 30, 73\*; B Hardham 91; A Jasani 34, 33, 63; A Hay 72\*; J Martin 33\*, 60, 52; C Anstee 53, 95; L Anstee 61\*; H Zandberg 30; W Parkin 42; Z Goold 42; J Handley 65\*

**Bowling:** J Vanderkruk 3/50, 5/41; P Shah 5/22, 5/48; A Fraine 5/30; M Williams 3/14, 3/30, 3/40; S Hawkins 3/13; N Paranagama 3/20; P Chivers 4/35; J Handley 3/35

#### **Second XI Results**

1 Parkdale No Play 2 Heatherton No Play 3 Carnegie Lost Murrumbeena P Shah 35 142 Carnegie 9/180 J Vanderkruk 3/50 4 **Dingley** Won A Fraine 30 Murrumbeena 138 9/131 Dingley P Shah 5/22 5 McKinnon Won B Hardham 91, A Fraine 73\* Murrumbeena 4/243 McKinnon 74 A Fraine 5/30 Bayside 6 Lost Murrumbeena 7/131 A Jasani 34 Bayside 7/133 7 Mordialloc Won Mordialloc 8/107 M Williams 3/14 Murrumbeena A Hay 72\* 1/108 8 Parkdale Draw Parkdale 166 Murrumbeena 1/54 J Martin 33\* 9 Heatherton Won C Anstee 53, J Martin 60 Murrumbeena 8/215 J Vanderkruk 5/41 Heatherton 193 10 Carnegie Draw Carnegie 119 W Parkin 3 ct Murrumbeena 1/48 Dingley Won 11 Dingley 161 M Williams 3/30 Murrumbeena A Jasani 33, L Anstee 61\* 7/198 12 McKinnon Won 113 & 4/105 S Hawkins 3/13, N Paranagama 3/20, M Williams 3/40 McKinnon Murrumbeena 3/233 A Jasani 63, C Anstee 95 13 Bayside Won 7/227 Murrumbeena J Martin 52, H Zandberg 30, P Shah 45\* Bayside 143 P Chivers 4/35 14 Mordialloc Lost Murrumbeena 168 & 3/70 W Parkin 42, Z Goold 42 J Handley 3/35, P Shah 5/48 Mordialloc 224 SF Carnegie Lost Carnegie 177 L Anstee 2/23, K Desai 2/17, S Hawkins 2/29 Murrumbeena 168 W Parkin 28, J Handley 65\*, P Shah 21

## **Second XI Averages**





Jimmy Handley

Matthew Williams

Phoenix Chivers

James Handley

Oliver Hillemacher

Harrison E Zandberg

Liam Anstee

Jarrod Martin

Zane Goold

**Team Total** 

Runouts/Extras

Tom Kelly

Naveen Paranagama

12

3

6

10

11

12

594

351

150

570

294

220

36

6

12

16

12

5

12

5

5

1

0

0

0

8

125

Josh Vanderkruk

Batsman	Games	Inns	NO	Runs	HS	Average	50's	100's	Ct	Stmp
James Handley	12	8	3	187	65*	37.40	1		6	
Jarrod Martin	10	11	2	277	60	30.78	2		2	
Adam Fraine	3	2	1	103	73*	103.00	1		1	
Alex Hay	2	2	1	72	72*	72.00	1			
Brett Hardham	2	2	0	98	91	49.00	1			
Arshaan Jasani	5	5	1	150	63	37.50	1		3	
Cooper Anstee	9	6	0	199	95	33.17	2		4	
Parth Shah	9	6	1	133	45*	26.60			1	
Liam Anstee	7	5	1	92	61*	23.00	1		3	
Wesley Parkin	10	8	1	131	42	18.71			8	3
Nicholas Cowling	6	7	2	78	19*	15.60			5	
Harrison E Zandberg	11	11	0	158	30	14.36			4	
Zane Goold	12	11	2	118	42	13.11			1	
Naveen Paranagama	7	1	0	11	11	11.00			2	
Matthew Williams	12	7	2	52	27*	10.40			1	
Spencer Hawkins	10	4	1	26	15*	8.67			3	
Phoenix Chivers	3	1	0	8	8	8.00				
Kunj Desai	1	1	0	1	1	1.00				
Oliver Hillemacher	6	1	0	0	0	0.00			1	
James Lockhart	1	1	0	0	0	0.00				
Fergus McKinnon	2	1	1	16	16*				3	
Tom Kelly	1	1	1	15	15*				2	
Joshua G Vanderkruk	9	3	3	9	5*				1	
Extras				209						
Team Total		105	23	2143		26.13				
Bowler	Games	ВІ	В	Wkts	Run	s A	vge	5WI	Best	
Joshua G Vanderkruk	9	48	0	17	241	14.18	3	1	5/41	
Parth Shah	9	58	88	17	250	14.71	<u> </u>	2	5/22	
Kunj Desai	1	4	2	2	17	8.50	)		2/17	<del></del>
Adam Fraine	3	9		6	55	9.17	7	1	5/30	
Spencer Hawkins	10	65	3	16	225	14.06	3		3/13	
Nicholas Cowling	6	13	2	3	45	15.00	)		2/32	

Annual Report 2023-24 Page 16

245

199

95

249

104

111

33

1

10

54

92 2026 15.31

16.58

19.00

20.75

20.80

22.20

33.00

16.21

3/14

3/20

4/35

3/35

2/12

2/24

1/33

#### **Third Eleven Report**

CAPTAIN: Aidan Ross

The Thirds had their best season for some time, winning the premiership for the first time in 14 years; it was a great follow-up from narrowly missing out last season. Once again we had a lot of young players step up with good performances, putting pressure on the higher elevens.

We started the season with a nail-biting win over Aspendale led by all the bowlers helping us defend 106. Notable performances were Tom Kelly with 3/11 off 8 and Liam Anstee with 2/8 off 5. Our form continued with wins over Heatherton and Clayton, starting the season 3-0. In the game against Heatherton we posted 140 after being 8/58 with Liam Anstee and Hemendar Adapa putting on a 73 run second last wicket partnership to give our bowlers something to defend, making 39\* and 30 respectively. The star of the bowlers was Charlie Lloyd with 3/16 off 5 and James Lockhart with 2/14 off 4 getting the danger man out. Then against Clayton our bowlers set us up once again, with Tom Kelly taking 3/9 off 8 in which he was the backbone of the bowling, restricting them to 8/128. We chased them down easily, with 12 overs left, to secure the bonus point, with the top order all making runs: James Lockhart 34, Leigh Hardham 41\* and Jared Williams 44\* giving the opposition no chance.

Our next game was a top of the table clash against Bayside in which they were too good for us on the day restricting us to 86 all out. We finished off the one-day games against Carnegie where our bowlers once again set us up, with young gun Liam Anstee with 1/9 off 8 and new recruit Lachie Carter taking 2/6 off 5. Our batsmen once again blitzing the game and secured another bonus point, led by Leigh Hardham who put on batting masterclass with 57 not out. After the one-dayers we were top of the ladder, setting us up for a successful second half of the season and hoping to go deep into finals. Our first two-day game was against Cheltenham which didn't up the way it was planned and ended up losing in one day. Our next game ended up in a draw against Aspendale with the second day being washed out, with Lachie Carter taking 4/40 off 20 with sublime bowling.

We started to get onto a winning streak with another great win against Heatherton thanks to Leigh Hardham's 36 and Lachie Carters 3/10 off 7. Our next game against Clayton District came with one of best individual performances I've ever witnessed in the thirds, with Leigh Hardham making 102 not out, reaching his century by hitting a 4 on the second last ball of play. This gave us confidence that we could beat anyone coming closer to finals. However our next game against ladder leaders Bayside didn't go the way we wanted with us batting first and only making 128, but there was one shining light with English import Charlie Lloyd taking 6/43. In our last game of the regular season we had some players come into form with the bat with Aidan Ross 55, young gun Sean Darvell 57 and Ben Swinton with 59, resulting in win over Carnegie by 155 runs, one of our best wins of the season.

Going to finals full of confidence, a fighting knock by Fergus McKinnon (39) in tandem with James Lockhart (30) and Daniel Venturoni (35) gave us a competitive total of 194 in the semi-final against Cheltenham. We knew they were going to come out flying and with our backs against the wall Charlie Lloyd produced a man of the match performance with 4/21 to make sure we got over the line by 30 runs. Going into the Grand Final full of confidence we batted first with James Lockhart setting the game up with an unbelievable 98, setting us up to make 274, our highest score of the year. Liam Anstee and Dan Venturoni steadied the ship with 45 and 33 respectively. Credit goes to all the bowlers on the second day. They all bowled well when they needed to, but the star of the show was once again Charlie Lloyd with 4/40. It was a great win by us with everyone contributing, whether it was in the field or batting or bowling. It was a great team performance in the end to come out on top. It was a great way to cap off the year with everyone who played playing their role to win games throughout the season. Special mention to Leigh Hardham and Charlie Lloyd who have taken out the Batting and Bowling Awards.

Bring on Division 4 next year.

**Best Performances, Batting:** H Adapa 30; L Anstee 39\*, 45; J Lockhart 34, 32, 30, 98; B Swinton 59; L Hardham 41\*, 57\*, 36, 102\*, 37; J Williams 44\*; S Darvell 32, 57; S Adapa 44; C Lloyd 33; AJ Ross 55; F McKinnon 39; D Venturoni 35, 33

**Bowling:** T Kelly 3/11, 3/9; C Lloyd 3/16, 6/43, 4/21, 4/40; L Carter 3/23, 4/40, 3/10; P Chivers 3/33; O Hillemacher 3/36; H Adapa 3/4; N Paranagama 3/31, 3/36



Standing: Shriman Adapa, Liam Anstee, Aidan Ross (Captain), Leigh Hardham, Lachlan Carter, Charlie Lloyd, Dan Venturoni, Hemenda Adapa (13th man)

Kneeling: Fergus McKinnon, Ben Swinton, Naveen Paranagama, James Lockhart, Sean Darvell

#### **Third XI Grand Final**

#### Murrumbeena vs Aspendale

Played at Murrumbeena, 16,17 March, 2024 Umpires: Greg Partridge, Luke Meyer Toss won by A Ross (Murrumbeena)

Murrumbeena		Runs	Fours	Sixes
J Lockhart	run out	98	12	1
*A Ross	c?bIrvine	8	1	
L Hardham	b E Coates	1		
+F McKinnon	c?bECoates	4	1	
S Darvell	c?bBWilliams	28	3	
D Venturoni	c O'Shea b M O'Shea	33	4	
L Anstee	c Dean b M O'Shea	45	5	
B Swinton	lbw M O'Shea	17	3	
C Lloyd	c?b Irvine	23	3	
S Adapa	not out	2		
L Carter	not out	2		
N Paranagama	dnb			
Extras	(5b, 3lb, 5 pen)	13		
Total	(80 overs) <b>9 (c</b> d	274		
	. 🗕	·		

Fall of Wickets: 1-88 Ross; 2-95 Hardham; 3-105 McKinnon;

4-115 Lockhart; 5-176 Venturoni; 6-180 Darvell; 7-223 Swinton; 8-269 Lloyd; 9-271 Anstee

Bowling	Overs	Mdns	Wkts	Runs
W Dean	6	1	0	22
J Cipriano	5	1	0	18
R Irvine	26	3	2	82
M O'Shea	19	3	3	65
E Coates	15	2	2	37
B Williams	5	2	1	20
E Sorrell	4	2	0	17

Aspendale		Runs	Fours	Sixes
+J Siemering	c McKinnon b Lloyd	0		
W Dean	b Anstee	0		
J Kelly	c Swinton b Lloyd	20	4	
E Sorrell	b Carter	58	5	2
*D Wright	lbw Carter	7		
C O'Shea	c&b Paranagama	1		
R Irvine	st McKinnon b Lloyd	53	8	
C Spirogiannis	c McKinnon b Lloyd	4		
ECoates	not out	25	2	
B Williams	c&b Paranagama	3		
M O'Shea	b Paranagama	0		
Extras	(8b 4lb 1wd 3nb 5pen)	21		
Total:	(66.5 Overs)	192		

**Fall of Wickets:** 1-0 Dean; 2-27 Siemering; 3-28 Kelly; 4-55 Wright; 5-60 C O'Shea; 6-138 E Sorrell; 7-162 Irvine; 8-163 Spirogiannis; 9-192 Williams; 10-192 M O'Shea

Bowling	Overs	Mdns	Wkts	Runs
L Anstee	6	4	1	7
S Adapa	10	3	0	30
C Lloyd	18	4	4	40
L Carter	23	3	2	62
N Paranagama	9.5	1	3	36


Murrumbeena won by 82 runs on First Innings

Annual Report 2023-24

# **Third XI Results**

1	Cheltenham		No Play
2	BYE		No Play
3	Aspendale		Won
3	Murrumbeena Aspendale	108 64	T Kelly 3/11
4	Heatherton  Murrumbeena Heatherton	140 100	Won H Adapa 30, L Anstee 39* C Lloyd 3/16
5	Clayton District Clayton Dist Murrumbeena	8/128 1/132	Won T Kelly 3/9 J Lockhart 34, L Hardham 41*, J Williams 44*
6	Bayside Bayside Murrumbeena	9/122 86	Lost L Carter 3/23
7	Carnegie Carnegie Murrumbeena	110 2/113	Won P Chivers 3/33 L Hardham 57*
8	Cheltenham Murrumbeena Cheltenham	76 1/122	Lost
9	BYE		No Play
10	Aspendale Aspendale Murrumbeena	179 0/9	Draw L Carter 4/40
11	Heatherton  Murrumbeena  Heatherton	9/175 49	Won L Hardham 36, S Darvell 32 L Carter 3/10
12	Clayton District Clayton Dist Murrumbeena	9/234 6/255	Won O Hillemacher 3/36 S Adapa 44, L Hardham 102*, C Lloyd 33
13	Bayside Murrumbeena Bayside	128 173	Lost J Lockhart 32 C Lloyd 6/43
14	Carnegie Murrumbeena Carnegie	256 101	Won AJ Ross 55, L Hardham 37, S Darvell 57, B Swinton 59 H Adapa 3/4, N Paranagama 3/31
SF	Cheltenham  Murrumbeena Cheltenham	194 164	Won J Lockhart 30, F McKinnon 39, D Venturoni 35 C Lloyd 4/21, J Vanderkruk 2/35, L Carter 2/37
GF	Aspendale  Murrumbeena  Aspendale	9/274 192	Won J Lockhart 98, S Darvell 28, D Venturoni 33, L Anstee 45, C Lloyd 23 F McKinnon 2 ct 1 st, C Lloyd 4/40, L Carter 2/62,
			N Paranagama 3/36

Annual Report 2023-24



# Third XI Averages



Leigh Hardham

Charlie Lloyd

Batsman	Games	Inns	NO	Runs	HS	Average	50's	100's	Ct	Stmp
Leigh Hardham	11	10	3	296	102*	42.29	1	1	1	
James Lockhart	11	10	0	251	98	25.10	1		2	
Sean Darvell	12	10	1	179	57	19.89	1		4	1
Aidan Ross	13	11	1	154	55	15.40	1		9	
Liam Anstee	7	5	2	96	45	32.00			3	
Jared Williams	3	3	1	61	44*	30.50			3	
Hemendar Adapa	5	4	2	53	30	26.50				
Daniel Venturoni	10	7	1	125	35	20.83			4	
Shriman Adapa	11	6	2	68	44	17.00				
Ben Swinton	8	8	1	108	59	15.43	1		2	
Fergus McKinnon	7	7	0	106	39	15.14			3	2
Charlie Lloyd	11	9	0	113	33	12.56			3	
Joshua G Vanderkruk	1	1	0	12	12	12.00				
Lachlan Carter	11	6	2	33	13	8.25			3	
Karthik Srinivasan	1	1	0	8	8	8.00				
Veeral Mehta	4	3	1	12	11*	6.00				
Phoenix Chivers	9	5	0	29	10	5.80			3	
Tom Kelly	5	4	1	16	8	5.33			1	
Naveen Paranagama	6	3	0	10	8	3.33			4	
Tim Dennis	1	1	0	3	3	3.00				
Oliver Hillemacher	3	1	0	3	3	3.00				
Shahaf Epstein	1	0								
Sridharan Thangaraju	1	0							1	
Extras				210						
Team Total		115	18	1946		20.06				
Bowler	Games	ВВ	W	kts	Runs	Average		5WI	Best	:
Charlie Lloyd	11	626		22	255	11.59		1	6/43	
Lachlan Carter	11	734		20	268	13.40			4/40	
Ben Swinton	8	6		1	0	0.00			1/0	
James Lockhart	11	22		2	14	7.00			2/14	
Tom Kelly	5	240		9	76	8.44			3/9	
Oliver Hillemacher	3	138		6	68	11.33			3/36	
Hemendar Adapa	5	168		5	60	12.00			3/4	
Liam Anstee	7	240		5	83	16.60			2/8	
Naveen Paranagama	6	340		9	152	16.89			3/31	
Joshua G Vanderkruk	1	91		2	35	17.50			2/35	
Phoenix Chivers	9	234		8	141	17.63			3/33	
Veeral Mehta	4	96		2	40	20.00			1/14	
Shriman Adapa	11	492		11	253	23.00			2/14	
Daniel Venturoni	10	252		5	155	31.00	l		2/9	)
Shahaf Epstein	1	16		0	14					
Sean Darvell	12	12		0	17					
		_		_	0.4					
Aidan Ross	13	6		0	21					
Aidan Ross Runouts/Extras	13	6		9	21 84					

## **Fourth Eleven Report**

CAPTAIN: Sridhar Thangaraju VICE CAPTAIN: Krishna Inampudi

First and foremost, a big thank you to the Murrumbeena Cricket Club Management team (senior and junior committees, coaches, volunteers) for their support in organizing this summer of cricket.

The Fourth XI carried their strong performance from the last 5 seasons and finished in second place on the ladder. The team had many of the players retained from the previous year(s); Tim Dennis joined to add additional depth to the side and take on keeping duties for the team. I am thankful to the extended support from the Sunday XI team with Jagvir, Girish, Prateek and Ashwani for doubling up to play with us in the Fourth XI.

Our schedule had 19 rounds in a 35 over-one-day division, consisting of 10 sides. Having been promoted to a higher division, we were able to win a creditable 10 games in the season, which showed the commitment and perseverance of the team to win. Overall, the Fourth XI team were highly consistent throughout the season and put up an all-round show despite stiff competition in the higher division. There were a lot of delightful moments that were cherished by everyone throughout the season.

The season started with 2 straight losses for the team in the new division and it took a couple of games to adjust in the new division. We picked up the momentum with a win against St.Brigid's/St.Louis with a confident start with the bat from K Padmanabhan and the finishing touch from Varun Tadimarri. We had consistent runs from the batsman that enabled the team to get runs on the board with difficult conditions in the first half of the season. There were vital contributions from everyone and some of the contributions that stood out were 64 from Tim Dennis, 40(20) & 44\* (36) from Varun Tadimarri. Our bowling was consistent with Krishna Inampudi and Veeral Mehta troubling the batsman with the new ball. It was followed by the spin wizardry of Brijesh Patel, Randeep Singh and Jag Gill combined with pace bowling from Karthick Dhakshinamoorthy that made it very difficult to score and saw wickets falling at regular intervals, resulting in key victories for the team in the first half of the season. Brijesh Patel bowled the most maiden overs totaling to 22 maidens for this season.

The team was able to continue the winning momentum in the second half of the season with some key batting and bowling performances. Jag Gill notched up 3 half centuries 66(72) 55(67) & 55(64), Varun Tadimarri made his best score 72(59), Ashwani Mehta 51(43), Sridharan Thangaraju 67(77) and Girish Chopra 66(68). A key win that the team cherished was the win against Middle Park in round 16 with an excellent batting display from Veeral Mehta scoring 82(96). From a bowling performance, it was a great team effort and 4-fers from Karthick Dhakshinamoorthy and Veeral Mehta were notable performances. It was a dominant win in the Semi-final against Parkdale where Girish Chopra top scored with 84(76) and an all-round bowling performance from the team. Unfortunately, the Grand Final against Middle Park did not go our way with some poor shot selection leading to a subpar total of 79.

Congratulations to all the Fourth XI players for another successful season. Thank you all for your participation and support in my third season of captaincy of the team. Many thanks to Jan Martin, Dan Parkinson, Matt Anstee, Leigh Hardham, John Hindmarsh, Jarrod Martin and all senior members for their administration and round-the-clock support. Without their extended efforts & coordination, this season wouldn't have been possible.

**Best Performances, Batting:** T Dennis 64, 38; K Padmanabhan 36, 34; V Tadimarri 44\*, 40, 36, 72, 38; R Mathyam 31, 33, 33; P Gupta 40; C Lloyd 38; A Mehta 31, 51; J Gill 30, 66, 55, 55\*, 38\*; V Mehta 82\*, 37; S Thangaraju 67\*; G Chopra 66, 84

**Bowling:** J Patel 3/16; B Patel 3/25, 3/32, 3/44; S Epstein 3/42; K Inampudi 3/14, 3/14; J Gill 3/16; S Adapa 3/11; C Lloyd 3/20, 3/17; K Dhakshinamoorthy 4/15, 3/42; R Singh 3/31, 3/31; V Mehta 4/34

# **Fourth XI Results**

1	Mordialloc, 2 Parkdale		No Play
3	Chelsea Chelsea Murrumbeena	120 104	Lost J Patel 3/16, B Patel 3/25
4	Kingston Hawthorn Murrumbeena Kingston Hawth	151 5/152	Lost T Dennis 64
5	St Brigids/St Louis StB/StL Murrumbeena	125 6/127	Won S Epstein 3/42, K Inampudi 3/14 K Padmanabhan 36, VKR Tadimarri 44*
6	<b>Hampton</b> Murrumbeena Hampton	5/204 8/142	Won R Mathyam 31, T Dennis 38, P Gupta 40, VKR Tadimarri 40
7	Middle Park Murrumbeena Middle Park	133 5/137	Lost C Lloyd 38
8	McKinnon McKinnon Murrumbeena	8/119 6/123	Won J Gill 3/16 R Mathyam 33
9	Mentone, 10 Mordiallo	oc	No Play
11	Parkdale Murrumbeena	120	Won
	Parkdale	100	S Adapa 3/11
12	Chelsea Chelsea Murrumbeena	119 5/121	Won C Lloyd 3/20, B Patel 3/32 A Mehta 31
13	Kingston Hawthorn Murrumbeena Kingston Hawth	7/167 118	Won K Padmanabhan 34, J Gill 30, V Tadimarri 36 C Lloyd 3/17, K Dhakshinamoorthy 4/15
14	St Brigids/St Louis Murrumbeena	5/218	<b>Won</b> J Gill 66, V Tadimarri 72
	StB/StL	8/132	R Singh 3/31
15			
	StB/StL Hampton Murrumbeena	8/132 8/184	R Singh 3/31 Lost J Gill 55, A Mehta 51
15	StB/StL Hampton Murrumbeena Hampton  Middle Park Murrumbeena	8/132 8/184 7/185 6/191	R Singh 3/31  Lost J Gill 55, A Mehta 51 K Dhakshinamoorthy 3/42  Won V Mehta 82*
15 <b>16</b>	StB/StL  Hampton Murrumbeena Hampton  Middle Park Murrumbeena Middle Park  McKinnon Murrumbeena	8/132 8/184 7/185 6/191 6/164 7/176	R Singh 3/31  Lost J Gill 55, A Mehta 51 K Dhakshinamoorthy 3/42  Won V Mehta 82* B Patel 3/44  Won S Thangaraju 67*
15 16 17	StB/StL  Hampton Murrumbeena Hampton  Middle Park Murrumbeena Middle Park  McKinnon Murrumbeena McKinnon  Mentone Mentone Murrumbeena Mordialloc Mordialloc	8/132 8/184 7/185 6/191 6/164 7/176 140 138 6/140 6/202	R Singh 3/31  Lost J Gill 55, A Mehta 51 K Dhakshinamoorthy 3/42  Won V Mehta 82* B Patel 3/44  Won S Thangaraju 67* T Dennis 3 ct, K Inampudi 3/14, R Singh 3/31  Won V Mehta 4/34, S Thangaraju 3 ct V Mehta 37  Lost
15 16 17 18	StB/StL  Hampton Murrumbeena Hampton  Middle Park Murrumbeena Middle Park  McKinnon Murrumbeena McKinnon  Mentone Mentone Murrumbeena Mordialloc	8/132 8/184 7/185 6/191 6/164 7/176 140 138 6/140	R Singh 3/31  Lost J Gill 55, A Mehta 51 K Dhakshinamoorthy 3/42  Won V Mehta 82* B Patel 3/44  Won S Thangaraju 67* T Dennis 3 ct, K Inampudi 3/14, R Singh 3/31  Won V Mehta 4/34, S Thangaraju 3 ct V Mehta 37

Annual Report 2023-24



# **Fourth XI Averages**



Jagvir Gill

Veeral Mehta

ньпиц.	94	igvii G	111			•	cci ai	viciita	1111	
Batsman	Games	Inns	NO	Runs	HS	Average	50's	100's	Ct	Stmp
Jagvir Gill	11	11	2	318	66	35.33	3		2	
Varun Tadimarri	17	17	2	306	72	20.40	1		8	
Ravi Mathyam	13	12	2	197	33	19.70			2	
Sridharan Thangaraju	17	16	4	215	67*	17.92	1		10	2
Karthik Padmanabhan	14	14	0	236	36	16.86			2	
Tim Dennis	15	14	1	188	64	14.46	1		10	1
Ben Swinton	2	2	1	47	28*	47.00			1	_
Girish Chopra	4	4	0	164	84	41.00	2		3	1
Prayank Gupta	1	1	0	40	40	40.00				
Ashwani Mehta	3	3	0	97	51	32.33	1			
Charlie Lloyd	4	4	1	87	38	29.00			1	
Karthik Srinivasan	3	3	1	46	19	23.00			2	
Sean Darvell	1	1	0	22	22	22.00			1	
Veeral Mehta	12	9	2	132	82*	18.86	1		2	
Randeep Singh	17	11	5	102	29*	17.00			2	
Daniel Venturoni	1	1	0	17	17	17.00				
Hemendar Adapa	3	2	1	16	14	16.00				
Brijesh Patel	14	11	2	139	27*	15.44			5	
Krishna Inampudi	14	4	2	15	15	7.50			1	
Nishant Patnaik	3	2	0	11	6	5.50				
Shriman Adapa	1	1	0	2	2	2.00				
Karthick Dhakshinamoor		3	0	6	5	2.00			2	
Jackey Patel	2	2	0	1	1	0.50				
Shahaf Epstein	3	1	0	0	0	0.00			2	
Gurmeet Dutta	2	1	1	13	13*					
Prateek Singh	1	0								
Giorgi Tragomalas	1	0								
Extras				230						
Team Total		150	27	2647		21.52				
Bowler	Games	В	B W	/kts	Runs	Average	)	5WI	Best	

Bowler	Games	ВВ	Wkts	Runs	Average	5WI Best
Veeral Mehta	12	420	20	279	13.95	4/34
Randeep Singh	17	446	20	329	16.45	3/31
Krishna Inampudi	14	487	17	281	16.53	3/14
Brijesh Patel	14	504	16	276	17.25	3/25
Karthick Dhakshinamooi	rth 15	465	17	298	17.53	4/15
Sridharan Thangaraju	17	6	1	0	0.00	1/0
Shriman Adapa	1	33	3	11	3.67	3/11
Charlie Lloyd	4	136	6	68	11.33	3/17
Jackey Patel	2	54	3	44	14.67	3/16
Shahaf Epstein	3	78	4	92	23.00	3/42
Ravi Mathyam	13	246	8	190	23.75	2/10
Varun Tadimarri	17	60	1	32	32.00	1/14
Jagvir Gill	11	342	4	199	49.75	3/16
Giorgi Tragomalas	1	6	0	7		
Prayank Gupta	1	6	0	13		
Prateek Singh	1	24	0	20		
Gurmeet Dutta	2	60	0	43		
Hemendar Adapa	3	60	0	52		
Runouts/Extras			16	104		
Team Total			136	2338	17.19	

## Fifth Eleven Report

CAPTAIN: Prayank Gupta

After many years Murrumbeena CC once more had five Saturday elevens. This shows the club's growth in recent years. With no turf wickets available, our home ground was Oval 5 at Caulfield Park, playing on a synthetic surface.

After a washout and a bye, our first game came in round 3 against Parkdale United. We had 3 under 15s players and 4 players playing their first game for Murrumbeena. Even though we lost by 45 runs, we saw couple of promising performance, including 41 runs by Karthik Srinivasan.

For our next game, we were playing away at Bayside on a low and spin friendly wicket. It was a low scoring game which we lost by 14 runs. Luke Yankov bowled exceptionally well with figures of 3/19 off 6 overs.

Back at home, we played Mordialloc arguably the best team in this division. They showcased that by restricting us to 157. Nishant Patnaik scored our first fifty for the season, 4 wickets from Aveen Nakka kept us in the game but Mordialloc eventually won by 5 wickets.

Playing Beaumaris away on a hot day, Murrumbeena batted first on a small ground and made 175, Prayank Gupta top-scored with 55. With the ball Jason Ward bowled a tidy 7 over spell, giving up only 18 runs and picking up a crucial wicket. We won a close game by 3 runs, a much-needed win.

Next game, away again, was at McKinnon. In a low scoring game, we were able to restrict them to 116. Nisheel Nagar bowled well on a spin friendly track with the figures of 1/18 in 7 overs. In our chase we needed 12 runs in 3 overs, but with only two wickets left. Gurmeet Dutta, making this debut for Murrumbeena, hit two consecutive boundaries and Luke Yankov finished the game off in the next over, hitting another four.

We then had four successive games at home. Firstly against Bayside, where with fifties from Nishant Patnaik and Ben Swinton, Murrumbeena won a high scoring game. Georgie Tragomalas bowled well with figures of 2/14 off 4 overs. Mordialloc then ended our 3 game winning streak, making 175 and winning the game by 40 runs. Highlight of the game was Gurmeet Dutta's quick fire 46 runs. Against Middle Park we put together 191, and Gurmeet Dutta this time impressed with his bowling and ended up with figures of 1/14 off 5 overs. Continuing this form, we defeated Beaumaris by 5 wickets. Nishant Patnaik scored his third fifty and a remarkable 35 runs by Kaydn D'Aulerio ensured a comfortable victory.

We travelled to McKinnon for the second time for what was probably the match of the season. After losing early wickets, we did well to make 145. McKinnon seemed comfortable in the chase but lost a few quick wickets. They needed 12 from two overs with one set batsmen. Luke Yankov came to bowl the last over and with some extraordinary bowling we managed to defend 6 runs. This win ensured a place in the finals.

Back at home against Parkdale United our winning run came to an end. Murrumbeena fell short by 5 runs chasing 194 despite some power hitting by Srini Venkatadri, who made 31 off just 21 balls. In the next game, we bowled well to restrict Bayside for 141. Stephen Hay was stand out bowler with figures of 2/18 in 7 overs. Nishant Patnaik scored another fifty to ensure a Murrumbeena victory by 6 wickets. In the last game Mordialloc made 185, with Aveen Nakka taking 5/17, but although Karthik Srinivasan scored 60 not out, we were kept to 147.

In the semi-final, Murrumbeena faced Parkdale United at their ground. All our batters struggled to score against a good bowling line up; we were all out for 61. Parkdale United chased down our score in 23 overs and won by 8 wickets.

It was a remarkable season for 5th eleven. We managed to win some close games and were competitive throughout the season. Under 15s Luke Yankov and Kayden D'Aulerio both played an important role along with senior players. Special mention to Paul Yankoff and Jason Ward for their continuous help throughout the season.

**Best Performances, Batting:** K Srinivasan 41, 60\*; J Gill 30; N Patnaik 52\*, 51\*, 30, 50\*, 53\*; C Stobbie 35; P Gupta 55, 40; B Swinton 50\*; G Dutta 31\*, 46; K D'Aulerio 35\*; S Venkatadri 36, 31; P Yankoff 39

**Bowling:** L Yankov 3/19; S Epstein 3/18; DAK Nakka 4/24, 5/17; P Gupta 3/26, 3/18; N Nagar 3/22; J Ward 3/39, 3/34

# Fifth XI Results

			I IIIII AI Nesults
1	McKinnon		No Play
2	BYE		No Play
3	Parkdale United		Lost
	Parkdale Utd Murrumbeena	5/166 121	K Srinivasan 41
4	Bayside	108	Lost
	Bayside Murrumbeena	94	L Yankov 3/19, S Epstein 3/18 J Gill 30
5	Mordialloc		Lost
	Murrumbeena Mordialloc	157 5/158	N Patnaik 52*, C Stobbie 35 DAK Nakka 4/24
6	Middle Park		Won (Forfeit)
7	Beaumaris		Won
	Murrumbeena	175	P Gupta 55
	Beaumaris	9/172	
8	McKinnon		Won
	McKinnon	6/116	
	Murrumbeena	8/119	
9	BYE		No Play
10	Parkdale United		No Play
11	Bayside		Won
	Murrumbeena	4/212	N Patnaik 51r, B Swinton 50r, G Dutta 31*
	Bayside	7/186	_
12	Mordialloc Mordialloc	7/175	Lost
	Murrumbeena	135	G Dutta 46
13	Middle Park	133	Won
13	Murrumbeena	9/191	N Patnaik 30, P Gupta 40
	Middle Park	8/140	P Gupta 3/26
14	Beaumaris		Won
	Beaumaris	7/141	
	Murrumbeena	5/144	N Patnaik 50ret, K D'Aulerio 35*
15	McKinnon		Won
	Murrumbeena	7/145	S Venkatadri 36
1.0	McKinnon	8/144	N Nagar 3/22
16	BYE		No Play
17	Parkdale United Parkdale Utd	5/104	Lost P. Gunta 2/18
	Murrumbeena	5/194 8/189	P Gupta 3/18 P Yankoff 39, S Venkatadri 31
18	Bayside	0. 203	Won
10	Bayside	141	J Ward 3/39
	Murrumbeena	4/142	N Patnaik 53ret
19	Mordialloc		Lost
	Mordialloc	185	DAK Nakka 5/17, J Ward 3/34
	Murrumbeena	9/147	K Srinivasan 60*
SF	Parkdale United		Lost
	Murrumbeena	61	
	Parkdale Utd	2/62	



# Fifth XI Averages

**Nishant Patnaik** 

Batsman	Games	Inns	NO	Runs	HS A	Average	50's	100's	Ct	Stmp	
Nishant Patnaik	12	12	4	313	53N	39.13	4				
Gurmeet Dutta	8	9	4	168	46	33.60			2		
Karthik Srinivasan	7	7	1	165	60*	27.50	1				
Kadyn D'Aulerio	14	14	4	164	35*	16.40				2	
Prayank Gupta	12	12	1	178	55	16.18	1		2		
Srinivasan Venkatadri	13	13	0	154	36	11.85			2		
Stephen Hay	6	5	3	60	26*	30.00					
Giorgi Tragomalas	3	2	1	19	16*	19.00					
Jagvir Gill	2	2	0	35	30	17.50					
Veeral Mehta	1	1	0	17	17	17.00					
Nisheel Nagar	10	10	0	130	26	13.00			2		
Craig Stobbie	3	3	0	38	35	12.67			1		
Duraga Ak Nakka	10	9	0	101	22	11.22			3		
Shriman Adapa	1	1	0	11	11	11.00					
Paul Yankoff	13	13	0	141	39	10.85			2		
Shahaf Epstein	3	3	1	19	9	9.50			1		
Aiden O'Connor	1	1	0	9	9	9.00					
Ashwani Mehta	1	1	0	8	8	8.00					
Luke Yankov	10	9	4	28	10*	5.60			1		
Jason Ward	7	3	1	10	6	5.00			1		
Kavin K Padmanabhan	8	4	1	7	4	2.33			1		
Sridhar Ravichandar	4	3	0	3	3	1.00					
James Hopley	1	1	0	0	0	0.00			1		
Ben Swinton	1	1	1	50	50N		1				
Peter Hav. Liam Verger	s. Camer	on Ward	l each i	olaved 1	game ar	nd did not	bat				

Peter Hay, Liam Vergers, Cameron Ward each played 1 game and did not bat

Extras 204

Team Total 139 26 2032 17.98

Prayank Gupta         12         384         17         288         16.94         3/18           Cameron Ward         1         16         1         5         5.00         1/5           Peter Hay         1         30         1         9         9.00         1/9           Jagvir Gill         2         78         3         29         9.67         2/15           Duraga Ak Nakka         10         255         12         162         13.50         1         5/17           Nisheel Nagar         10         222         9         141         15.67         3/22           Shahaf Epstein         3         98         5         80         16.00         3/18           James Hopley         1         42         2         34         17.00         2/34           Sridhar Ravichandar         4         84         3         54         18.00         1/15           Liam Vergers         1         18         1         20         20.00         1/20           Veeral Mehta         1         30         1         21         21.00         1/21           Jason Ward         7         366         10         243	Bowler	Games	ВВ	Wkts	Runs	Average	5WI	Best	
Peter Hay         1         30         1         9         9.00         1/9           Jagvir Gill         2         78         3         29         9.67         2/15           Duraga Ak Nakka         10         255         12         162         13.50         1         5/17           Nisheel Nagar         10         222         9         141         15.67         3/22           Shahaf Epstein         3         98         5         80         16.00         3/18           James Hopley         1         42         2         34         17.00         2/34           Sridhar Ravichandar         4         84         3         54         18.00         1/15           Liam Vergers         1         18         1         20         20.00         1/20           Veeral Mehta         1         30         1         21         21.00         1/21           Jason Ward         7         366         10         243         24.30         3/34           Luke Yankov         10         416         12         321         26.75         3/19           Stephen Hay         6         234         5         158	Prayank Gupta	12	384	17	288	16.94		3/18	
Jagvir Giİl         2         78         3         29         9.67         2/15           Duraga Ak Nakka         10         255         12         162         13.50         1         5/17           Nisheel Nagar         10         222         9         141         15.67         3/22           Shahaf Epstein         3         98         5         80         16.00         3/18           James Hopley         1         42         2         34         17.00         2/34           Sridhar Ravichandar         4         84         3         54         18.00         1/15           Liam Vergers         1         18         1         20         20.00         1/20           Veeral Mehta         1         30         1         21         21.00         1/21           Jason Ward         7         366         10         243         24.30         3/34           Luke Yankov         10         416         12         321         26.75         3/19           Stephen Hay         6         234         5         158         31.60         2/18           Giorgi Tragomalas         3         66         2	Cameron Ward	1	16	1	5	5.00		1/5	
Duraga Ak Nakka         10         255         12         162         13.50         1         5/17           Nisheel Nagar         10         222         9         141         15.67         3/22           Shahaf Epstein         3         98         5         80         16.00         3/18           James Hopley         1         42         2         34         17.00         2/34           Sridhar Ravichandar         4         84         3         54         18.00         1/15           Liam Vergers         1         18         1         20         20.00         1/20           Veeral Mehta         1         30         1         21         21.00         1/21           Jason Ward         7         366         10         243         24.30         3/34           Luke Yankov         10         416         12         321         26.75         3/19           Stephen Hay         6         234         5         158         31.60         2/18           Giorgi Tragomalas         3         66         2         71         35.50         2/14           Gurmeet Dutta         8         234         3	Peter Hay	1	30	1	9	9.00		1/9	
Nisheel Nagar       10       222       9       141       15.67       3/22         Shahaf Epstein       3       98       5       80       16.00       3/18         James Hopley       1       42       2       34       17.00       2/34         Sridhar Ravichandar       4       84       3       54       18.00       1/15         Liam Vergers       1       18       1       20       20.00       1/20         Veeral Mehta       1       30       1       21       21.00       1/21         Jason Ward       7       366       10       243       24.30       3/34         Luke Yankov       10       416       12       321       26.75       3/19         Stephen Hay       6       234       5       158       31.60       2/18         Giorgi Tragomalas       3       66       2       71       35.50       2/14         Gurmeet Dutta       8       234       3       145       48.33       1/14         Kavin K Padmanabhan       8       96       2       97       48.50       1/16         Karthik Srinivasan       7       96       1	Jagvir Gill	2	78	3	29	9.67		2/15	
Shahaf Epstein       3       98       5       80       16.00       3/18         James Hopley       1       42       2       34       17.00       2/34         Sridhar Ravichandar       4       84       3       54       18.00       1/15         Liam Vergers       1       18       1       20       20.00       1/20         Veeral Mehta       1       30       1       21       21.00       1/21         Jason Ward       7       366       10       243       24.30       3/34         Luke Yankov       10       416       12       321       26.75       3/19         Stephen Hay       6       234       5       158       31.60       2/18         Giorgi Tragomalas       3       66       2       71       35.50       2/14         Gurmeet Dutta       8       234       3       145       48.33       1/14         Kavin K Padmanabhan       8       96       2       97       48.50       1/16         Karthik Srinivasan       7       96       1       64       64.00       1/28         Shriman Adapa       1       2       0       2 <td>Duraga Ak Nakka</td> <td>10</td> <td>255</td> <td>12</td> <td>162</td> <td>13.50</td> <td>1</td> <td>5/17</td> <td></td>	Duraga Ak Nakka	10	255	12	162	13.50	1	5/17	
James Hopley         1         42         2         34         17.00         2/34           Sridhar Ravichandar         4         84         3         54         18.00         1/15           Liam Vergers         1         18         1         20         20.00         1/20           Veeral Mehta         1         30         1         21         21.00         1/21           Jason Ward         7         366         10         243         24.30         3/34           Luke Yankov         10         416         12         321         26.75         3/19           Stephen Hay         6         234         5         158         31.60         2/18           Giorgi Tragomalas         3         66         2         71         35.50         2/14           Gurmeet Dutta         8         234         3         145         48.33         1/14           Kavin K Padmanabhan         8         96         2         97         48.50         1/16           Karthik Srinivasan         7         96         1         64         64.00         1/28           Shriman Adapa         1         2         0         2	Nisheel Nagar	10	222	9	141	15.67		3/22	
Sridhar Ravichandar       4       84       3       54       18.00       1/15         Liam Vergers       1       18       1       20       20.00       1/20         Veeral Mehta       1       30       1       21       21.00       1/21         Jason Ward       7       366       10       243       24.30       3/34         Luke Yankov       10       416       12       321       26.75       3/19         Stephen Hay       6       234       5       158       31.60       2/18         Giorgi Tragomalas       3       66       2       71       35.50       2/14         Gurmeet Dutta       8       234       3       145       48.33       1/14         Kavin K Padmanabhan       8       96       2       97       48.50       1/16         Karthik Srinivasan       7       96       1       64       64.00       1/28         Shriman Adapa       1       2       0       2         Nishant Patnaik       12       1       0       2         Ashwani Mehta       1       9       0       5         Srinivasan Venkatadri       13	Shahaf Epstein	3	98	5	80	16.00		3/18	
Liam Vergers       1       18       1       20       20.00       1/20         Veeral Mehta       1       30       1       21       21.00       1/21         Jason Ward       7       366       10       243       24.30       3/34         Luke Yankov       10       416       12       321       26.75       3/19         Stephen Hay       6       234       5       158       31.60       2/18         Giorgi Tragomalas       3       66       2       71       35.50       2/14         Gurmeet Dutta       8       234       3       145       48.33       1/14         Kavin K Padmanabhan       8       96       2       97       48.50       1/16         Karthik Srinivasan       7       96       1       64       64.00       1/28         Shriman Adapa       1       2       0       2         Nishant Patnaik       12       1       0       2         Ashwani Mehta       1       9       0       5         Srinivasan Venkatadri       13       12       0       19	James Hopley	1	42	2	34	17.00		2/34	
Veeral Mehta         1         30         1         21         21.00         1/21           Jason Ward         7         366         10         243         24.30         3/34           Luke Yankov         10         416         12         321         26.75         3/19           Stephen Hay         6         234         5         158         31.60         2/18           Giorgi Tragomalas         3         66         2         71         35.50         2/14           Gurmeet Dutta         8         234         3         145         48.33         1/14           Kavin K Padmanabhan         8         96         2         97         48.50         1/16           Karthik Srinivasan         7         96         1         64         64.00         1/28           Shriman Adapa         1         2         0         2           Nishant Patnaik         12         1         0         2           Ashwani Mehta         1         9         0         5           Srinivasan Venkatadri         13         12         0         19	Sridhar Ravichandar	4	84	3	54	18.00		1/15	
Jason Ward       7       366       10       243       24.30       3/34         Luke Yankov       10       416       12       321       26.75       3/19         Stephen Hay       6       234       5       158       31.60       2/18         Giorgi Tragomalas       3       66       2       71       35.50       2/14         Gurmeet Dutta       8       234       3       145       48.33       1/14         Kavin K Padmanabhan       8       96       2       97       48.50       1/16         Karthik Srinivasan       7       96       1       64       64.00       1/28         Shriman Adapa       1       2       0       2         Nishant Patnaik       12       1       0       2         Ashwani Mehta       1       9       0       5         Srinivasan Venkatadri       13       12       0       19	Liam Vergers	1	18	1	20	20.00		1/20	
Luke Yankov       10       416       12       321       26.75       3/19         Stephen Hay       6       234       5       158       31.60       2/18         Giorgi Tragomalas       3       66       2       71       35.50       2/14         Gurmeet Dutta       8       234       3       145       48.33       1/14         Kavin K Padmanabhan       8       96       2       97       48.50       1/16         Karthik Srinivasan       7       96       1       64       64.00       1/28         Shriman Adapa       1       2       0       2         Nishant Patnaik       12       1       0       2         Ashwani Mehta       1       9       0       5         Srinivasan Venkatadri       13       12       0       19	Veeral Mehta	1	30	1	21	21.00		1/21	
Stephen Hay       6       234       5       158       31.60       2/18         Giorgi Tragomalas       3       66       2       71       35.50       2/14         Gurmeet Dutta       8       234       3       145       48.33       1/14         Kavin K Padmanabhan       8       96       2       97       48.50       1/16         Karthik Srinivasan       7       96       1       64       64.00       1/28         Shriman Adapa       1       2       0       2         Nishant Patnaik       12       1       0       2         Ashwani Mehta       1       9       0       5         Srinivasan Venkatadri       13       12       0       19	Jason Ward	7	366	10	243	24.30		3/34	
Giorgi Tragomalas       3       66       2       71       35.50       2/14         Gurmeet Dutta       8       234       3       145       48.33       1/14         Kavin K Padmanabhan       8       96       2       97       48.50       1/16         Karthik Srinivasan       7       96       1       64       64.00       1/28         Shriman Adapa       1       2       0       2         Nishant Patnaik       12       1       0       2         Ashwani Mehta       1       9       0       5         Srinivasan Venkatadri       13       12       0       19	Luke Yankov	10	416	12	321	26.75		3/19	
Gurmeet Dutta       8       234       3       145       48.33       1/14         Kavin K Padmanabhan       8       96       2       97       48.50       1/16         Karthik Srinivasan       7       96       1       64       64.00       1/28         Shriman Adapa       1       2       0       2         Nishant Patnaik       12       1       0       2         Ashwani Mehta       1       9       0       5         Srinivasan Venkatadri       13       12       0       19	Stephen Hay	6	234	5	158	31.60		2/18	
Kavin K Padmanabhan       8       96       2       97       48.50       1/16         Karthik Srinivasan       7       96       1       64       64.00       1/28         Shriman Adapa       1       2       0       2         Nishant Patnaik       12       1       0       2         Ashwani Mehta       1       9       0       5         Srinivasan Venkatadri       13       12       0       19	Giorgi Tragomalas	3	66	2	71	35.50		2/14	
Karthik Srinivasan       7       96       1       64       64.00       1/28         Shriman Adapa       1       2       0       2         Nishant Patnaik       12       1       0       2         Ashwani Mehta       1       9       0       5         Srinivasan Venkatadri       13       12       0       19	Gurmeet Dutta	8	234	3	145	48.33		1/14	
Shriman Adapa       1       2       0       2         Nishant Patnaik       12       1       0       2         Ashwani Mehta       1       9       0       5         Srinivasan Venkatadri       13       12       0       19	Kavin K Padmanabhan	8	96	2	97	48.50		1/16	
Nishant Patnaik       12       1       0       2         Ashwani Mehta       1       9       0       5         Srinivasan Venkatadri       13       12       0       19	Karthik Srinivasan	7	96	1	64	64.00		1/28	
Ashwani Mehta 1 9 0 5 Srinivasan Venkatadri 13 12 0 19	Shriman Adapa	1	2	0	2				
Srinivasan Venkatadri 13 12 0 19	Nishant Patnaik	12	1	0	2				
	Ashwani Mehta	1	9	0	5				
Runouts/Extras 9 114	Srinivasan Venkatadri	13	12	0	19				
	Runouts/Extras			9	114				
Team Total 99 2084 21.05	Team Total			99	2084	21.05			

## Sixth Eleven Report

CAPTAIN: Jagvir Gill VICE CAPTAIN: Prateek Singh

It is with great pleasure that I present to you the season report for the Murrumbeena Sixth Eleven Sunday Division 1 team for the 2023/24 season. This season marked a significant transition for many of our team as we ventured into the CSB Sunday competition after competing in the Mercantile Cricket Association.

The season comprised 14 rounds, with matches kicking off one week after the Saturday fixtures and concluding in the first week of February. Our journey was characterized by a blend of junior talent and seasoned experience, with players rising admirably to the challenges presented by the CSB Sunday Competition rules.



Jag Gill

Despite encountering initial difficulties in grasping the intricacies of the competition rules, our team displayed commendable resilience and determination throughout. It is worth noting that a lack of familiarity with the rules led to the results of 4 games being reversed; on-field there was one single loss, against Mentone in a dead rubber round 14.

However, our setbacks only served to galvanize our resolve. Despite the point deductions due to technical rule breaches, we rallied together, securing crucial victories to clinch the fourth position on the ladder.

I would like to extend my heartfelt gratitude to Prateek Singh, who assumed the captaincy duties during rounds 8 and 9 in my absence. Under his leadership, the team delivered outstanding performances, securing victories with bonus points and alleviating the pressure of qualifying for the finals. Our success this season would not have been possible without the invaluable contributions of our players.

Special mention goes to Girish Chopra, whose stellar performance made him the highest run-scorer in the CSB Sunday XI competition across all clubs.

Additionally, our U21 players - Shahaf Epstein, Luke Yankov, Sri Adapa, and Giorgi Tragomalas - deserve recognition for their dedication and commitment to both Saturday and Sunday fixtures.

I would also like to express gratitude to Aveen Kumar, Karthik Srinivasan, Krishna Inampudi, Varun Tadimarri, Sri Thangaraju, Nishant Patnaik, Paul Yankov, and Frank Tragomalas for their unwavering support throughout the season. Their contributions played a vital role in our team's success.

Furthermore, the presence of two father and son combinations - Frank & Giorgi Tragomalas and Paul & Luke Yankov - added a special dynamic to our team, exemplifying the shared passion for cricket within our ranks.

I wish to acknowledge the dedication and resilience of our regular players - Adnan Rasheed, Asad Bangash, Girish Chopra, Craig Stobbie, Baljit Sandhu, Amandeep Sandhu, Ashwani Mehta, Chander Sejwal, and Prateek Singh. Your commitment to the team, even in the face of adversity, is truly commendable.

Lastly, I would like to extend a special thanks to John Hindmarsh, Jan Martin, and Jarrod Martin for their invaluable contributions to the team. Their meticulous efforts in team selections, player registrations, and ongoing support throughout the season have been instrumental in our success. Thank you once again for your dedication and commitment.

In conclusion, the 2023/24 season has been a testament to the strength of our team spirit, determination, and collective effort. As we reflect on our achievements and lessons learned, let us carry forward the camaraderie and passion that define the essence of cricket.

Thank you to everyone who contributed to our success this season.

**Best Performances, Batting:** J Gill 36\*, 61\*, 50\*, 38, 43, 31, 36; S Gupta 41; A Mehta 39\*, 56\*, 47; P Singh 32\*, 36; G Chopra 33, 50\*, 39, 62, 35, 51\*, 39; N Singh 34; W Khan 39; A Rasheed 32, 55\*; A Sandhu 50\*, 36; C Sejwal 32\*; C Stobbie 40

**Bowling:** DAK Nakka 4/17; P Singh 4/9; S Gupta 4/33; A Mehta 3/31; G Tragomalas 3/12; S Epstein 3/26; J Gill 3/6, 3/34, 3/14, 3/21; H Adapa 3/14; K Inampudi 3/14; A Bangash 3/3; B Sandhu 3/13





Standing: Craig Stobbie, Amandeep Singh Sandhu, Shriman Adapa, Girish Chopra, Chander Sejwal, Ashwani Mehta, Baljit Sandhu, Jarrod Martin (presient),

Standing(cont): Varun Reddy, Jagvir Gill.(captain) Kneeling: Asad Bangash, Adnan Rasheed, Shahaf Epstein, Prateek Singh

#### Sixth XI Grand Final

#### **Emmanuel South Oakleigh vs Murrumbeena**

Played at Scammell Reserve, 25 February 2024 Umpires: Richard Gawthorne, Neerang Modi Toss won by Emmanuel South Oakleigh

Murrumbeena		Runs	Fours
+G Chopra	c: Y Singh b: Sundaramurthy	39	4
A Mehta	b: Maniyan	4	
A Rasheed	b: Maniyan	2	
*J Gill	b: Y Singh	25	5
A Singh Sandhu	c: Chisholm b: Maniyan	36	4
S Adapa	c: Sammut b: R Singh	2	
S Epstein	c: J Singh b: R Singh	11	1
C Sejwal	b: Maniyan	0	
C Stobbie	c: Sammut b: R Singh	1	
P Singh	b: Sundaramurthy	5	
A Bangash	not out	0*	
B Sandhu	dnb		
Extras	(4b, 1lb)	5	
Total	(33.3 overs)	128	
			~ .

Fall of Wickets: 1-7 Mehta, 2-7 Rasheed, 3-65 Gill, 4-91 Chopra, 5-108 Adapa, 6-112 Singh Sandhu, 7-112 Sejwal, 8-121 Stobbie, 9-128 Epstein, 10-128 Singh

Bowling	Overs	Mdns	Wkts	Runs
P Maniyan	7	3	4	19
J Gunawardana	4	0	0	16
J Singh	4	0	0	17
J Sammut	4	0	0	15
G Sundaramurthy	6.3	1	2	26
Y Singh	4	0	1	19
R Singh	4	1	3	11

Emmanuel South Oa	Runs	Fours	
P Chisholm (c)	c: Chopra b: Adapa	4	1
P Woodward <sup>′</sup>	b: Rasheed	2	
J Singh	st: Chopra b: Gill	26	3
R Singh	c: Singh b: Sandhu	7	
D James	c: Gill b: Sandhu	3	
N Singh	lbw: Sandhu	0	
R Parton	st: Chopra b: Gill	4	
*G Sundaramurthy	not out	11*	
Y Singh	c: Gill b: Bangash	0	
J Gunawardana	c: Tadimarri (sub) b: Bangash	2	
J Sammut	c: Tadimarri (sub) b: Bangash	1	
P Maniyan	dnb		
Extras	(1lb, 3nb)	4	
Total:	(30.2 Overs)	64	

**Fall of Wickets:** 1-8 Chisholm, 2-8 Woodward, 3-31 R Singh, 4-41 James, 5-41 N Singh, 6-48 J Singh, 7-52 Parton, 8-54 Y Singh, 9-60 Gunawardana, 10-64 Sammut

Bowling	Overs	Mdns	Wkts	Runs
A Rasheed	7	4	1	12
S Adapa	5	1	1	13
J Gill	5	2	2	7
B Sandhu	5	0	3	13
P Singh	5	1	0	11
A Bangash	2.2	0	3	3
S Epstein	1	0	0	4

Murrumbeena won by 64 runs

Page 30

Annual Report 2023-24

## Sixth XI Results

		-1/11.11.100MITO
1	Ormond Ormond 116 Murrumbeena 5/125	Won DAK Nakka 4/17, P Singh 4/9 J Gill 36*
2	Chelsea	No Play
3	Emmanuel Sth Oakleigh Emm Sth Oak 165 Murrumbeena 3/168	Lost + S Gupta 4/33 S Gupta 41, A Mehta 39*, P Singh 32*
4	Bonbeach Murrumbeena 166 Bonbeach 81	Won G Chopra 33, J Gill 61*, N Singh 34 A Mehta 3/31, G Tragomalas 3/12
5	Elsternwick Murrumbeena 5/194 Elsternwick 7/171	Lost + G Chopra 50ret, J Gill 50ret S Epstein 3/26
6	Parkdale United Parkdale Utd 75 Murrumbeena 138	Lost + J Gill 3/6 G Chopra 39, P Singh 36
7	Bentleigh	No Play
8	Elsternwick  Murrumbeena 9/239  Elsternwick 140	Won G Chopra 62, A Mehta 56*, W Khan 39 K Srinivasan 4 ct, H Adapa 3/14
9	Hampton Murrumbeena 4/171 Hampton 116	Won A Rasheed 32, A Sandhu 50r, C Sejwal 32* K Inampudi 3/14
10	Ormond Murrumbeena 8/166 Ormond 111	Won A Rasheed 55ret, C Stobbie 40 J Gill 3/34
11	Chelsea Chelsea 9/65 Murrumbeena 3/68	Won
12	Emmanuel Sth Oakleigh Murrumbeena 113 Emm Sth Oak 103	Lost + G Chopra 35, J Gill 38 J Gill 3/14
13	Bonbeach Murrumbeena 7/201 Bonbeach 7/148	Won G Chopra 51ret, A Mehta 47, J Gill 43
14	Mentone Murrumbeena 9/122 Mentone 5/126	Lost J Gill 31
SF	Hampton Murrumbeena 8/146 Hampton 8/133	Won J Gill 36 J Gill 3/21
GF	Emmanuel Sth Oakleigh Murrumbeena 128 Emm Sth Oak 64	Won G Chopra 39, J Gill 25, A Sandhu 36 G Chopra 1 ct 2 st, J Gill 2/7, A Bangash 3/3, B Sandhu 3/13

Note: In the four matches marked with + the club was deemed to have selected ineligible players, resulting in the match being awarded to the opposition

# Sixth XI Averages

Batsman	Games	Inns	NO F	Runs	HS	Average	50's	100's	Ct	Stmp
Jagvir Gill	12	12	4	360	61*	45.00	2		4	
Girish Chopra	13	13	2	404	62	36.73	3		5	10
Adnan Rasheed Ashwani Mehta	10 14	10 14	3 2	157 240	55N 56*	22.43	1 1		3 3	1
Parminder Singh	3	3	1	88	36	20.00	·		<u> </u>	<u> </u>
Amandeep Sandhu	7	5	1	121	50N	30.25	1		1	
Shivam Gupta	2	2	0	52	41	26.00	•		2	
Navjot Singh	3	2	0	46	34	23.00				
Nishant Patnaik	1	1	0	22	22	22.00				
Tim Dennis	1	1	0 0	20 59	20	20.00			4	
Wasim Khan Shahaf Epstein	3 7	3 6	1	59 71	39 26*	19.67 14.20			1 1	
Joven Gill	2	1	Ö	13	13	13.00			'	
Frank Tragomalas	4	2	1	13	13*	13.00				
Chander Sejwal	8	7	1	72	32*	12.00			1	
Craig Stobbie	9	8	0	92	40	11.50			_	
Prateek Singh	12 7	9	3 3	67	15 17	11.17			3	
Shriman Adapa Gurmeet Dutta	2	6 2	ა 1	23 5	5*	7.67 5.00				
Karthik Srinivasan	5	5	Ö	25	13	5.00			4	
Duraga Ak Nakka	2	2	1	3	3*	3.00				
Baljit Sandhu	5	2	0	5	5	2.50				
Asad Bangash	7	5	2	3	2	1.00				
Giorgi Tragomalas Hemendar Adapa	3 1	2 1	0 0	2	2 0	1.00 0.00			1	
Krishna Inampudi	3	2	0	0	0	0.00			ı	
Luke Yankov	4	2	2	19	13*	0.00				
Prayank Gupta	1	0								
Sridhar Ravichandar	1	0								
Paul Yankoff	1	0							1	
Varun Tadimarri	0								2	
Extras Team Total		128	28 2	168 2150		21.50				
Bowler	Games	ВВ	Wkt		Runs	Average		5WI	Best	
Jagvir Gill	12	342			194	9.24			3/6	
Giorgi Tragomalas Hemendar Adapa	3 1	25 42		5 3	18 14	3.60 4.67			3/12 3/14	
Duraga Ak Nakka	2	40		3 4	21	5.25			4/17	
Joven Gill	2	6		1	8	8.00			1/8	
Shivam Gupta	2	66		5	46	9.20	)		4/33	
Krishna Inampudi	3	96		6	57	9.50			3/14	
Prayank Gupta	1	18		1	11	11.00			1/11	
Prateek Singh Baljit Sandhu	12 5	369 276			168 145	12.00 13.18			4/9 3/13	
Shriman Adapa	7	204		8	124	15.50			2/12	
Wasim Khan	3	54		2	32	16.00			2/22	
Asad Bangash	7	192		8	130	16.25			3/3	
Luke Yankov	4	60		4	65	16.25			2/19	
Parminder Singh Adnan Rasheed	3	60		2	34	17.00			1/3	
Gurmeet Dutta	10 2	331 32		8 1	152 22	19.00 22.00			2/8 1/22	
Shahaf Epstein	7	168		5	117	23.40			3/26	
Ashwani Mehta	14	171		6	156	26.00			3/31	
Chander Sejwal	8	36		1	33	33.00	)		1/11	
Frank Tragomalas	4	6		0	9					
Craig Stobbie	9	12		0	19					
Runouts/Extras			1		36	40 =0				
Team Total			12	б	1611	12.79	)			

## Twenty20 XI Report

CAPTAIN: Alex Ross

The Twenty 20 team had a mixed season, with many players from outside the First XI taking part, especially in away matches. After a washout we journeyed to Como Park and took on South Yarra, and ran into a masterclass by Premier Cricket Lachlan Bangs, who scored 90 in just 35 balls which propelled them to 246, quite clearly the highest score in any Murrumbeena T20 match and way too many for us.

Our next match saw a team with more 1st XI players take on Middle Park, and a comfortable win, as we chased down their 127 for the loss of one wicket, in the 17th over, with Nic Cowling and Alex Ross sharing a 100 run opening partnership.

Our marquee player, Jack Trevethan from Richmond (and a junior player at Beena) joined us for the last two matches. At South Caulfield our depleted team was pitted against a team containing a number of 1st XI players. They reached 164 (Kunj Desai was our standout, with 4/35), but our batting was sedate, finishing at 4/101 - 5 runs an over would be acceptable across 40 overs but it's a long way from a winning score in a T20.

Back at home in the last game, with a stronger team, we kept Carnegie to 8/99 (Trevethan 3/15) and after being 2/6, Xavier Ross and Tej Gandhi took us through to victory in the 11th over.

**Best Performances, Batting:** B Hardham 39; H Zandberg 25, 25; O Hillemacher 21\*; AR Ross 45\*; N Cowling 59; C Anstee 44\*; X Ross 31\*; T Gandhi 64\*

**Bowling:** N Paranagama 2/52, 2/16, 2/21; S Adapa 2/36; N Cowling 2/10; K Desai 2/15, 4/35, 2/21; T Gandhi 2/23; J Trevethan 3/15

## Twenty20 XI Results

1	Richmond Academy	1	No Play
2	South Yarra		Lost
	South Yarra	7/246	
	Murrumbeena	9/142	B Hardham 39
3	Middle Park		Won
	Middle Park	9/127	
	Murrumbeena	1/130	AR Ross 45*, N Cowling 59
4	South Caulfield		Lost
	Sth Caulfield	5/164	K Desai 4/35, N Paranagama 3 ct
	Murrumbeena	4/101	C Anstee 44*
5	Carnegie		Won
	Carnegie	8/99	J Trevethan 3/15
	Murrumbeena	2/101	0 110 ( 0 11 min D / 10
	iviuifumbeena	2/101	X Ross 31*, T Gandhi 64*

# **Twenty20 XI Batting Averages**

Batsman	Games	Inns	NO	Runs	HS	Average	50's	Ct	Stmp	BF	Str.Rt
Shriman Adapa	1	1	1	4	4*			1		9	44.44
Cooper Anstee	4	4	2	57	44*	28.50				73	78.08
Jack Anstee	1	0	0	0	0						
Liam Anstee	2	1	0	10	10	10.00				11	90.91
Nicholas Cowling	4	4	0	85	59	21.25	1	2		69	123.19
Kunj Desai	4	2	1	15	9*	15.00		2		18	83.33
Tej Gandhi	2	1	1	64	64*		1	2		35	182.86
Brett Hardham	1	1	0	39	39	39.00				31	125.81
Spencer Hawkins	1	0	0	0	0						
Oliver Hillemacher	1	1	1	21	21*					15	140.00
Fergus McKinnon	2	1	0	7	7	7.00				6	116.67
Naveen Paranagama	4	1	0	1	1	1.00		4		2	50.00
Dan Parkinson	1	0	0	0	0						
Wesley Parkin	1	1	0	3	3	3.00			1	9	33.33
Alex Ross	3	2	1	46	45*	46.00		1		49	93.88
Xavier Ross	1	1	1	31	31*				1	23	134.78
Ben Swinton	1	1	0	0	0	0.00					1
Varun Tadimarri	1	0	0	0	0						
Jack Trevethan	2	0	0	0	0				1		
Joshua G Vanderkruk	2	0	0	0	0						
Daniel Venturoni	1	0	0	0	0						
Harrison E Zandberg	4	2	0	50	25	25.00		1		54	92.59
TOTAL		24	8	433		27.06					

# **Twenty20 XI Bowling Averages**

Bowler	Games	BB	Wkts	Runs	Average	Best	RPO
Shriman Adapa	1	24	2	36	18.00	2/36	9.00
Jack Anstee	1	18	1	20	20.00	1/20	6.67
Liam Anstee	2	42	1	76	76.00	1/49	10.86
Nicholas Cowling	4	24	2	16	8.00	2/10	4.00
Kunj Desai	4	84	8	113	14.13	4/35	8.07
Tej Gandhi	2	42	2	31	15.50	2/23	4.43
Spencer Hawkins	1	18	0	34			11.33
Oliver Hillemacher	1	24	1	40	40.00	1/40	10.00
Naveen Paranagama	4	96	7	125	17.86	2/16	7.81
Dan Parkinson	1	12	0	11			5.50
Alex Ross	3	12	0	25			12.50
Jack Trevethan	2	48	3	44	14.67	3/15	5.50
Joshua G Vanderkruk	2	36	1	46	46.00	1/12	7.67
TOTAL			28	617	22.03		

## Bentleigh/Murrumbeena Under 17B Sunday Goold XI Report

The 2023/24 season was a challenging yet character-building journey for the Murrumbeena U17 team, which merged with Bentleigh to form a unified squad. Despite facing ups and downs, the team exhibited resilience and determination, learning valuable lessons throughout the season.

The season began with a tough match against East Malvern Tooronga. Murrumbeena fell short, posting 6/69 in response to East Malvern Tooronga's 3/120. Liam Anstee top-scored with 26.

In the following round, Murrumbeena faced Mt Waverley and showed improvement, posting 5/86. However, Mt Waverley chased down the target with 4/106, handing Murrumbeena their second loss. Ollie Hillemacher impressed with the ball, taking 2 wickets.

The team continued to battle hard against Mulgrave, ending their innings at 9/86 in response to Mulgrave's 6/134. Jack Thorp scored 22, and Nathan D'Mello took 2/4.

Round 4 saw Murrumbeena facing TPCC, posting 8/61. Despite a tough loss, players like Satyam SAharma were growing in confidence, with a team top score of 15, and captain Liam Anstee contributing with the ball, taking 2 wickets.

In round 5 against Mt Waverley, Murrumbeena fought hard, posting 141. Sam Briggs and Liam Anstee put on a 113-run partnership. Satyam took 2 wickets with his finger spin, showing promise as an all-rounder.

Facing Caulfield, a strong team, Murrumbeena fell short, posting 4/87. Liam batted well with 43.

After Christmas, Murrumbeena secured their first win of the season against Carnegie, scoring 146 with runs from Luke Vanderkruk, Ishaan Tiwari, Shriman Adapa, and Satyam Sharma, and Liam Anstee top scoring with 50 not out. Satyam shone with the ball, taking 4 wickets.

Round 9 against Parkdale U17 Boys saw Murrumbeena posting 10/112, with top scores of 25 to both Roy Crough and Satyam. However, Parkdale proved too strong, reaching 5/157. Oliver Roberts chipped in with 2 wickets.

In Round 10, Murrumbeena faced Maccabi AJAX in a two-day match, falling short with 10/139 in their first innings. Liam Anstee's determined innings of 70 was a highlight.

The season concluded with a close match against East Malvern Tooronga. Despite East Malvern being in the top four, Murrumbeena secured victory, knocking them out of finals. They posted 161, but a partnership between Samuel Briggs (72) and Liam Anstee (43) of 134 set us up for a great win. To steal a line from the late Ted Whitten, we stuck it right up them

Overall, the 2023/24 season was a journey of growth and learning for the boys. Despite facing challenges, they showed resilience and determination. With each match, they gained valuable experience, laying a foundation for future success.

Best Performances, Batting: P Pant 33; S Briggs 59, 72; L Anstee 36, 43, 50\*, 70, 43

**Bowling:** S Sharma 4/14, 4/31; N D'Mello 3/14

## **Under 17B Sunday Goold XI Results**

1 East Malvern Tooronga Blue Lost

Murrumbeena 6/69 EM Tooronga 3/120

2 Mt Waverley Benjamin Lost

Mt Waverley 4/106

Murrumbeena 5/86 P Pant 33

3 Mulgrave Lost

Murrumbeena 9/86 Mulgrave 6/134

4 TPCC Lost

Murrumbeena 8/61 TPCC 2/62

5 Mt Waverley Benjamin Lost

Murrumbeena 141 S Briggs 59, L Anstee 36

Mt Waverley 2/145

6 TPCC No Play

7 Caulfield Lost

Murrumbeena 4/87 L Anstee 43

Caulfield 2/91

8 Carnegie Won

Murrumbeena 2/146 L Anstee 50ret Carnegie 104 S Sharma 4/14

9 Parkdale Lost

Parkdale 5/157 Murrumbeena 112

10 Maccabi Ajax Lost

Maccabi Ajax 9/158 S Sharma 4/31, N D'Mello 3/14

Murrumbeena 139 L Anstee 70

11 East Malvern Tooronga Blue Won

EM Tooronga 7/161

Murrumbeena 5/164 S Briggs 72, L Anstee 43

# **Under 17B Sunday Goold XI Averages**





Liam Anstee

Liam Kiernan

Batsman	Games	Inns	NO	Runs	HS	Average	50's	100's	Ct	Stmp
Liam Anstee	10	9	2	287	70	41.00	2		1	
Samuel Briggs	7	7	0	176	72	25.14	2			
Satyam Sharma	9	9	4	79	25	15.80			2	
Roy Crough	5	4	1	37	25	12.33			2	2
Shriman Adapa	8	8	3	50	19*	10.00				
Will Forstner	10	7	3	40	21	10.00			1	
Luke Vanderkruk	8	6	0	53	20	8.83				
Oliver Hillemacher	3	1	0	8	8	8.00				
Praharsh Pant	10	6	0	46	33	7.67				
Ishaan Tiwari	10	8	0	51	17	6.38			1	
Jack Thorp	9	8	1	44	22	6.29			5	
Nathan D'Mello	8	6	2	22	6	5.50				
Oliver Roberts	10	7	3	20	12	5.00			2	
Liam Kiernan	8	2	0	0	0	0.00			1	
Tahj Megna	1	0								
Extras				178						
Team Total		88	19	1091		15.81				

Bowler	Games	ВВ	Wkts	Runs	Average	5WI	Best	
Samuel Briggs	7	78	3	15	5.00		2/9	
Satyam Sharma	9	182	11	126	11.45		4/14	
Nathan D'Mello	8	168	8	138	17.25		3/14	
Oliver Roberts	10	84	4	74	18.50		2/5	
Shriman Adapa	8	174	6	126	21.00		2/20	
Praharsh Pant	10	44	1	25	25.00		1/2	
Oliver Hillemacher	3	84	2	75	37.50		2/27	
Liam Anstee	10	242	4	163	40.75		2/11	
Will Forstner	10	180	3	169	56.33		1/15	
Liam Kiernan	8	234	1	175	175.00		1/11	
Luke Vanderkruk	8	12	0	0				
Ishaan Tiwari	10	46	0	52				
Runouts/Extras			7	100				
Team Total			50	1238	24.76			

Annual Report 2023-24 Page 37

#### **Under 15 Sunday Ross XI Report**

The boys entered the 2023/24 season fresh off of last year's premiership triumph in the Under 13's. The new season posed new challenges, with all of the boys being bottom aged in the Under 15 competition and were coming up against opposition who were predominantly older.

The season commenced on the hallowed turf at the 'Beena Arena', in what was everyone's first taste of turf cricket. We got off to a good start with the bat, making a very competitive 104 off our 22 overs. Unfortunately, Mt Waverley chased the total with an over to spare.

Our first win came in the second game of the season against Croydon. It was a fantastic team effort by the boys as Croydon proved to be one of the best teams in the competition, with an entirely top age team, and finished the season runners up. Was an unbelievable match going down to the last over but we were victorious.

Our next win came up against Mt Waverley in Round 5 at home. We won the toss and batted. After falling to 4/30 the boys rallied. A 100 run partnership from Harley Lancaster and Jake Williams, with Jake making his first ever half century (58). Some lower order hitting from Jackson Robertson saw us put up a total of 160. Our bowling innings started perfectly, with star fill in Jack Egan ripping through the top order taking 3/9 from 4 overs. Mt Waverley fought back but a great team bowling performance saw us bowl them out for 125. Joe Wood 2/1, Max Sheedy 1/13, Soheeth Meela 1/13, Tadgh Brady 1/7 and Charlie Jackson 1/5 all contributed with the ball.

Unfortunately the boys were unable to record another victory for the season, however, there was still many highlights. My two favourite games of the year were the other two games against Mt Waverley and Croydon.

We unfortunately lost 7 players in our next clash against Mt Waverley and relied on fill ins from the Under 13's. The boys put up a great fight despite the age gap. We set 114 off our 24 overs, with the highlight of the day being Cam Mattinson and Jackson Robertson's 56 run partnership. The pair combined late in the innings and showed off some power hitting skills, smacking boundaries everywhere. Our star bowlers were the under 13 fill ins Eli Ward, Henry Lake, Finn Livingston and Harry Brennan. The boys fought hard but Mt Waverley won by 20 runs.

In the last game of the year we came up against 2nd placed Croydon. Unfortunately we were bowled out for 58 in the first innings, with Croydon finishing the day at 2/59 and declared overnight. The boys showed great fight and team spirit on the 2nd day. We were bowled out for 94, with Harley Lancaster (42) and Charlie Jackson (15) being the standouts with the bat. With Croydon needing 93 off of the last 11 overs, they hit us hard and came out firing. The boys bowled unbelievably, with the highlight of the day being Charlie Jackson's 5/22. It was a great way to finish off the season and I'm really proud of the boys' effort.

Our award winners this year were.

Jake Williams – Batting. Jake was a standout with the bat this season. His 265 runs included two half centuries and saw him finish 4th in the league batting.

Charlie Jackson – Bowling. Charlie started the year off bowling pace but his decision to start bowling spin was successful. Charlie could be relied upon to take a wicket and break a partnership. Charlie's 5 wicket haul in the last game of the season was one of the teams highlights for the year!

Lucas Conrad Stewart - Coaches Award. Lucas was the wicket keeper this season, bringing plenty of voice and energy in the field. Lucas was supportive of his teammates, worked hard at training and was a pleasure to coach.

Big thank you to Karl Stewart, Jodi Lancaster and Gareth Dunn who helped me out at training and filled in when I couldn't make it.

Last but not least, a massive thank you to Sue and Ian Williams for being Team Managers this season. It's a tough job with a lot of work that goes on behind the scenes. This season wouldn't be possible without you guys.

I look forward to seeing the boys progress their skills and continue to enjoy their cricket for years to come.

**Best Performances, Batting:** J Williams 27\*, 25, 58, 62, 21, 37; H Lancaster 23\*, 49, 60, 42; L Conrad-Stewart 35; J Robertson 35

Bowling: E Ward 2/14; L Dunn 2/26; C Jackson 5/22

#### **Under 15 Sunday Ross XI Results**

1 Mt Waverley Millier Lost

Murrumbeena 9/104 J Williams 27\*

Mt Waverley 1/110

2 Mulgrave No Play

3 Croydon Won

Murrumbeena 8/106 H Lancaster 23r

Croydon 4/94

4 Donvale Lost

Donvale 5/177 Murrumbeena 9/52

5 Mt Waverley Ternes Won

Murrumbeena 160 H Lancaster 49, J Williams 58

Mt Waverley 9/125 J Egan 3/9

6 Malvern Blue Lost

Murrumbeena 41 Malvern 3/118

7 Murrumbeena Yankov Lost

Murrumbeena 60 & 8/137 L Conrad-Stewart 35, J Williams 62

M'Beena Yankov3/195

8 Mulgrave Lost

Mulgrave 2/181 Murrumbeena 64

9 Mt Waverley Millier Lost

Murrumbeena 8/114 J Robertson 35

Mt Waverley 4/137

10 Donvale Lost

Donvale 7/281

Murrumbeena 168 J Williams 37, H Lancaster 60

11 Croydon Lost

Murrumbeena 58 & 94 H Lancaster 42 Croydon 2/59 & 5/66 C Jackson 5/22

## **Under 15 Sunday Ross XI Averages**







Jake Williams

**Charlie Jackson** 

**Lucas Conrad-Stewart** 

Batsman	Games	Inns	NO	Runs	HS	Average	50's	100's	Ct	Stmp
Jake Williams	10	12	2	265	62	26.50	2		3	
Harley Lancaster	8	10	2	200	60	25.00	1		1	
Jackson Robertson	9	10	2	66	35	8.25				
Lucas Conrad-Stewart	10	12	0	85	35	7.08			5	1
Charlie Jackson	9	9	1	42	15	5.25			2	
Camden Mattinson	8	7	1	31	18	5.17				
Sohith Meela	9	9	1	32	13	4.00				
Max Sheedy	9	11	1	39	10	3.90				
Joe Wood	9	11	2	28	9*	3.11			3	
Tadhg Brady	9	10	0	28	9	2.80			1	
Lenny Dunn	9	10	0	28	12	2.80				
Christian Ganas	8	8	2	12	5	2.00			1	
George Naulls	1	1	0	2	2	2.00				
Jack Egan	4	3	0	4	4	1.33			1	
Carter Ruka	1	1	0	0	0	0.00			1	
Elijah Ward	1	1	0	0	0	0.00				
Harry Brennan	1	0								
Harry Lake	1	1	1	0	0					
Finn Lillingston	1	1	1	0	0					
Unnamed Fill-in Player	s 2	2	1	10	0					
Extras				286						
Team Total		129	17	1158		10.34				

Bowler	Games	ВВ	Wkts	Runs	Average	5WI	Best
Elijah Ward	1	12	2	14	7.00		2/14
Finn Lillingston	1	18	1	11	11.00		1/11
Charlie Jackson	9	180	9	159	17.67	1	5/22
Jack Egan	4	78	3	56	18.67		3/9
Harry Lake	1	18	1	20	20.00		1/20
Joe Wood	9	151	4	95	23.75		2/1
Christian Ganas	8	96	4	101	25.25		1/6
Lenny Dunn	9	150	4	118	29.50		2/26
Harley Lancaster	8	102	2	93	46.50		1/18
Sohith Meela	9	108	3	146	48.67		1/5
Max Sheedy	9	144	2	108	54.00		1/7
Camden Mattinson	8	120	2	123	61.50		1/13
Tadhg Brady	9	108	2	148	74.00		1/7
Jackson Robertson	9	120	1	85	85.00		1/8
Jake Williams	10	120	1	119	119.00		1/14
Carter Ruka	1	12	0	2			
Harry Brennan	1	18	0	6			
George Naulls	1	18	0	21			
Unnamed Fill-in Players	3 2	30	1	38			
Runouts/Extras			3	52			
Team Total			45	1515	33.67		

Annual Report 2023-24 Page 40

#### **Under 15 Sunday Yankov XI Report**

Let's not pull any punches. It was another tough year. We were in a division with different teams from last year. Some of the these teams were well drilled and difficult to play against.

Full credit to our boys. Many games were decided early on in the innings. But true to form the boys kept on fighting to the bitter end. It can be difficult to play in games when your backs against the wall all game. But it shows resilience to persevere through to the end with your head held up high.

I'm super proud of our efforts even though we didn't make finals.

To the boys who want to continue on next year. Keep on playing and giving it your all. In your sporting journey you will be in teams that thrash sides and you will be in teams that get thrashed. But keep on playing and you will learn so much from all the teams you play in. Many of you are going to be great cricketers, you're just at the beginning of your journey.

For me I'm at the end of my coaching journey. But I had a great time with you boys. Thanks for all your efforts.

Some outstanding moments.

Giorgi and Luke with 80. Seth and Kaydn with 50.

Archer great bowling unlucky to not get more wickets and batting much improved.

Darcy top effort in all games love your commitment.

Will bowling much improved, keep on working on your batting.

Seth batting really well. Technique sound. Work on run rate.

Kavin improved all facets in your game. Keep on working on your technique.

Max bowling great. Improved a lot this year. Keep it up.

Brodie came a long way for a relatively new player. Keep on playing and improving.

Anish bowling improved a lot. Some awesome spells.

Kaydn didn't get a lot of starts but you were a perfect fit to open. You'll get more big innings.

Giorgi. Batting improved a lot. Keep on working on technique. Bowling great.

Luke bowling and batting well. Keep working on both.

Bingo we didn't see you much. Good luck with whatever you do.

Good luck boys with your cricket and the rest of your lives.

**Best Performances, Batting:** L Yankov 41, 80\*; A Desai 36, 22\*, 22; S De Silva 56; A Heath 22; G Tragomalas 86, 47, 24, 22; K Padmanabhan 22; K D'Aulerio 21, 50\*

**Bowling:** D Langham 2/10, 2/6, 3/30; S De Silva 2/8, 2/20; A Desai 3/2, 3/8, 2/12; L Yankov 2/14, 2/2; A Heath 2/16, 2/16; G Tragomalas 2/19

#### **Under 15 Sunday Yankov XI Results**

1 Mt Waverley Lost

Mt Waverley 7/121 K D'Aulerio 2 ct 1 st, D Langham 2/10, S De Silva 2/8

Murrumbeena 113 L Yankov 41, A Desai 36

2 Croydon Lost

Croydon 7/104 A Desai 3/2

Murrumbeena 71

3 Mulgrave Lost

Murrumbeena 43

Mulgrave 5/140 L Yankov 2/14

4 Malvern Blue Lost

Malvern 3/133 Murrumbeena 8/86

5 Mt Waverley Millier Won

Mt Waverley 114

Murrumbeena 236 S De Silva 56, G Tragomalas 86

6 Donvale Draw

Murrumbeena Donvale

7 Murrumbeena Ross Won

M'beena Ross 60 & 8/137 A Desai 3/8

Murrumbeena 3/195 L Yankov 80ret, G Tragomalas 47

8 Croydon Lost

Murrumbeena 7/76 Croydon 5/189

9 Mt Waverley Ternes Won

Mt Waverley 8/119

Murrumbeena 4/136 K D'Aulerio 50ret

10 Malvern Blue Lost

Murrumbeena 91 Malvern 7/275

11 Mulgrave Lost

Murrumbeena 81

Mulgrave 9/247 D Langham 3/30

## **Under 15 Sunday Yankov XI Averages**







Luke Yankov

**Anish Desai** 

**Archie Heath** 

Batsman	Games	Inns	NO	Runs	HS A	verage	50's	100's	Ct	Stmp
Luke Yankov	9	9	1	190	80N	23.75	1		3	
Giorgi Tragomalas	10	9	0	196	86	21.78	1		3	
Anish Desai	10	10	1	122	36	13.56			1	
Archer Heath	9	9	3	78	22	13.00			3	
Kadyn D'Aulerio	10	10	1	98	50N	10.89	1		7	1
Will Bakas	10	8	3	44	14*	8.80				
Seth De Silva	10	9	1	70	56	8.75	1		3	
Max Gordon	10	8	1	50	15	7.14			3	
Brodie Downes	9	6	1	27	15*	5.40			5	
Kavin K Padmanabhan	10	9	2	35	22	5.00			3	
Isaac Pickering	5	1	0	4	4	4.00				
Darcy Langham	8	7	0	26	10	3.71			6	
Jonathan Tragomalas	5	1	1	0	0					
Unnamed Fill-in Players	3	2	1	6	0					
Extras				182						
Team Total		98	16	1128		13.76				

Bowler	Games	ВВ	Wkts	Runs	Average	5WI Best
Anish Desai	10	186	10	119	11.90	3/2
Jonathan Tragomalas	5	3	1	1	1.00	1/1
Darcy Langham	8	162	9	120	13.33	3/30
Luke Yankov	9	222	9	144	16.00	2/2
Archer Heath	9	258	9	167	18.56	2/16
Seth De Silva	10	162	7	157	22.43	2/8
Kavin K Padmanabhan	10	153	6	152	25.33	1/3
Max Gordon	10	198	5	153	30.60	1/2
Giorgi Tragomalas	10	196	5	157	31.40	2/19
Brodie Downes	9	162	4	134	33.50	1/2
Kadyn D'Aulerio	10	72	2	70	35.00	1/12
Will Bakas	10	144	3	107	35.67	1/7
Isaac Pickering	5	36	0	33		
Unnamed Fill-in Players	3	42	3	58		
Runouts/Extras			6	63		
Team Total			79	1635	20.70	

Annual Report 2023-24 Page 43

#### Girls Under 14 Lillingston XI Report

Murrumbeena fielded a team of 9 girls in the AGCC in the Under 14 C (Stage 1) Competition. Training was on Monday nights lead by myself and our team Manager, Julia Cornelius. Games were held on a Wednesday nights, with Duncan MacKinnon as our home ground.

Five of the team returned from the previous season, while three were brand new to girls cricket. One team member came to us from another club.

The team only played 8 games from a possible 13 due to weather and some forfeits, both by our team and an opposition team during the season. We won four games and finished 4th on the ladder, qualifying for a semi-final that was eventually cancelled under the heat policy after only two overs were bowled.

The team was less competitive compared to the previous season as we lost our three strongest players to Washington Park.

Isabel McWatt was our best batter this season and won the batting award with 143 runs. She had a high score of 25 and made 20+ on four occasions.

Silvie Lillingston won the bowling award, taking 12 wickets at an average of 7.58. Her best figures were 5 for 2. Silvie was also runner up in the batting award hitting 126 runs.

Eve McCausland won the Coach's Award for a second consecutive year due to her leadership, work ethic, enthusiasm and improvement across the season. Eve really enjoyed her cricket and was a pleasure to coach.

Of the girls that played this year three will be over age for the 24/25 season and unlikely to play with us next year. I expect five of the other eligible girls to play next season, meaning that we will need to find several new players to enable us to field a team in the U14 AGCC.

Scott Lillingston & Julia Cornelius

**Best Performances, Batting:** I McWatt 25\*, 24\*, 20\*, 24\*; S Lillingston 24, 21\*, 29\*; E McCausland 21\* **Bowling:** S Lillingston 5/2, 2/6, 2/10, 2/9; A Wadhwani 2/8, 3/9, 3/7; B Laing 2/9, 2/10

### Girls Under 14 Lillingston XI Averages







Silvie Lillingston



**Eve McCausland** 

Player	Games	Runs	Wkts
Bridgette Laing Silvie Lillingston Charlotte Little Eve McCausland Audrey McWatt Isabel McWatt Zara Rajah Frederica Sigmund Akshayini Wadhwani	10 9 9 10 9 9 2 9	52 126 64 107 69 143 22 10 41	7 12 1 3 0 4 0 0

Annual Report 2023-24

## **Girls Under 14 Lillingston XI Results**

1	Kingston Hawthorn		Won (Forfeit)
2	Cheltenham Cheltenham Murrumbeena	113 8/85	Lost
3	Mt Waverley		Lost
4	Cheltenham		No Play
5	Brighton District Brighton Dist Murrumbeena	5/53 152	<b>Won</b> S Lillingston 5/2
6	Toorak-Prahran Red Toorak-Prah Murrumbeena	153 122	Lost
7	Mt Waverley		No Play
8	<b>Brighton District</b>		Won (Forfeit)
9	Mt Waverley Mt Waverley Murrumbeena	147 144	Lost
10	Cheltenham Cheltenham Murrumbeena	9/90 111	Won
11	Mt Waverley Mt Waverley Murrumbeena	147 111	Lost
12	Cheltenham Murrumbeena Cheltenham	7/75 114	Lost
13	Toorak-Prahran Red Toorak-Prah Murrumbeena	123 105	Lost A Wadhwani 3/9
14	Mt Waverley Mt Waverley Murrumbeena	9/90 146	<b>Won</b> A Wadhwani 3/7
SF	Mt Waverley Mt Waverley Murrumbeena	0/12	Draw

#### **Under 13 Friday Naulls XI Report**

The U13 Friday Maroon team had a year the boys should be extremely proud off. Undefeated through the regular season before losing a very close grand final against a very good Murrumbeena Ward side.

Post the Christmas break there was more of an understanding around setting the pace with the bat, showing more intent when you have wickets in hand and looking to post a competitive score. Our collective fielding effort was also a highlight with some great catches held, sharp runouts and commitment in the field to stop boundaries and twos. We bowled teams out in 7 of the games, which shows how well we bowled as a team.

And although we didn't win the shield to lose only one game all year and showing real improvement in everyone's individual game but also how to play more effectively and as a team the kids should look back with pride as to how the season played out.

I really enjoyed coaching the boys and we had a fun and supportive group of parents who all chipped in throughout which created a fantastic environment to be part of on Friday nights. Big shout out to Scott who helped with the umpiring each week and Dianne for being an amazing manager.

Archie Heath: Although the first time we have had the pleasure of him being in the team he has been in and around the boys for the past couple of seasons. Known for his fearsome bowling it was his batting and captaincy that really shone for us. A number of very important knocks with the bat (picking up the batting award with 280runs) and a voice of encouragement and calm over the back half of the season.

**Aryan Shetty**: Aryan always came to trainings and the games with a smile on his face that showed commitment to the game and the team. Was our opening bowler for the run of games post-Christmas into the final and bowled well. Always had cookies for the team for every game of the season as well:)

**Carter Ruka**: Another standout year for Carter picking up the coaches award for his all round performances with bat, ball and in the field. 264 runs at an average of 66 and 10 wickets at 9.8 was just outstanding.

**Elliott Tame**. Elliot had some amazing purple patches with bat and ball throughout the year and we he got on a roll was unstoppable. A fantastic pair of hands in the field saw him take some catches that many would not have. A great year with improvement from the last.

**Finn Lillingston**. Probably the hardest worker on the team. Always doing extra net sessions and throwing himself around the field responsible for just as many runs saved with his fielding as his 183 runs with the bat. 11 wickets with the ball and a deserved winner of the bowling award for the season as well as the bowling award for the league. Well done Finn.

**George Naulls**: George along with Finn were our two best fielders, quick over the ground and responsible for many saved runs and run outs. George was also our spinner for the team ending up with 10 wickets for the season is a great return which showed more control with the ball. Formed a great opening partnership with Archie for the run of the games into the final.

**Gus Commerford**: Mr Cricket, Mr Positive and our number 1 keeper. Gus had a great year. Consistent with the bat scoring 214 runs for the year and picking up the best average with the bat for the entire league is a great return. Was very tidy behind the stumps and also willing the team on and keeping everyone on their toes as a good keeper should.

**Pranav Arora**: Pranav's attitude and commitment to the team really showed through this year and Pranav was one of the most consistent batters for the team with 224 runs for the season. He also kept wicket where he was tidy which limited the amount of overs he bowed but he still picked up 3 wickets for the season. A great season and one of the most consistent throughout.

**Shriyam Shukla**. Shriyam had a great season especially with the ball in hand and the knack of picking up wickets whenever he came on and finished the season with 9 wickets which was a great return. Committed to the team wearing whites at every training with an infectious smile

**Shubhan Adapa**. Shuban had a great season playing up a grade in U13 where he did not look out of place contributing 106 runs with the bat and 3 wickets for the season despite missing the first few games is a great return. He will continue to improve and expect him to have a wonderful career.

**Best Performances, Batting:** C Ruka 33\*, 23\*, 34\*, 27\*, 27\*; P Arora 22, 24\*, 35\*, 42\*; T O'Neill 20\*; A Heath 31, 31\*, 40\*, 22\*, 40\*, 32, 27\*; G Commerford 21\*, 21, 21\*, 22; G Naulls 26\*, 21\*; S Adapa 26\*; E Tame 34\*, 30\*, 27\*, 31; F Lillingston 21\*, 23\*

**Bowling:** C Ruka 2/0, 2/2; G Commerford 3/1; A Heath 2/9; F Lillingston 2/6, 2/4, 2/12, 2/10; E Tame 3/0; G Naulls 2/7, 2/16; S Shukla 2/2, 3/21

#### **Under 13 Friday Naulls XI Results**

1 **Malvern Purple** Won Malvern 8/50 C Ruka 2/0, C Ruka 3 ct, G Commerford 3/1, A Heath 2/9 Murrumbeena 7/120 C Ruka 33\*, P Arora 22 Murrumbeena Ward 2 Won Murrumbeena 2/116 T O'Neill 20ret M'beena Ward 7/109 F Lillingston 2/6 Ashwood 3 Murrumbeena A Heath 31, C Ruka 23\*, G Commerford 21\* 3/185 G Naulls 2/7, F Lillingston 2/4 Ashwood 7/79 Malvern Blue 4 Murrumbeena 3/116 Malvern 6/785 Mt Waverley Campbell Batesford Won Mt Waverley S Adapa 2/10, F Lillingston 2/12 5/82 Murrumbeena G Naulls 26\*, S Adapa 26ret, E Tame 34\* 4/182 Mt Waverley Boyle Won 6 Mt Wav Boyle 5/88 Murrumbeena 3/160 C Ruka 34ret, E Tame 30\* 7 Mt Waverley Campbell Batesford No Play 8 **Malvern Purple** Won Murrumbeena 6/149 A Heath 31\*, G Commerford 21, P Arora 24ret Malvern 8/44 S Shukla 2/2 9 Murrumbeena Ward Won M'beena Ward 8/124 Murrumbeena 5/149 A Heath 40ret Won Ashwood Murrumbeena A Heath 22ret 2/139 Ashwood 8/33 E Tame 3/0 **Malvern Blue** 11 C Ruka 27ret, G Commerford 21ret Murrumbeena 4/128 Malvern 3/122 G Naulls 2/16 No Play 12 BYE 13 Mt Waverley Boyle Won Mt Wav Boyle 8/88 F Lillingston 2/10 Murrumbeena 3/168 A Heath 40\*, E Tame 27ret, F Lillingston 21ret 14 Mt Waverley Campbell Batesford Murrumbeena 7/208 A Heath 32, P Arora 35ret, C Ruka 27\*, E Tame 31, F Lillingston 23\* Mt Waverley 5/87 C Ruka 2/2 **SF** Malvern Purple Murrumbeena G Naulls 21ret, P Arora 42\* 4/141 Malvern S Shukla 3/21 6/93 GF Murrumbeena Ward Lost M,beena Ward 4/130 Murrumbeena 8/119 A Heath 27\*, G Commerford 22

### **Under 13 Friday Naulls XI Averages**





1

14

13


14

14

Timothy O'Neill Carter Ruka Aryan Shetty

Shriyam Shukla

Elliot Tame TOTAL



Carter Rukka



**Finn Lillingston** 

1/9

2/0

1/6

3/0

3/21

Batsman	Games	Inns	NO	Runs	HS A	Average	50's	100's	Ct	Stmp
Shubhan Adapa	12	12	4	106	26N	13.25			2	
Pranav Arora	14	14	8	224	42*	37.33			5	
Gus Commerford	14	14	10	214	22	53.50			10	3
Archer Heath	14	14	8	280	40N	46.67			5	
Finn Lillingston	14	14	9	183	23*	36.60			1	
George Naulls	14	14	8	179	26*	29.83			3	
Timothy O'Neill	1	1	1	20	20N					
Carter Ruka	14	14	10	264	34N	66.00			6	
Aryan Shetty	13	13	3	61	19*	6.10			1	
Shriyam Shukla	14	13	7	68	11N	11.33				
Elliot Tame	14	14	8	204	34*	34.00			1	
TOTAL		137	76	1803		29.55				
Bowler	Games	ВВ	WI	kts	Runs	Average		5WI	Best	
Shubhan Adapa	12	143		3	118	39.33			2/10	
Pranav Arora <sup>'</sup>	14	121		3	88	29.33			1/1	
Gus Commerford	14	48		4	23	5.75			3/1	
Archer Heath	14	174		7	93	13.29			2/9	
Finn Lillingston	14	180		11	122	11.09			2/4	
George Naulls	14	181		10	128	12.80			2/7	
T: 11 ON 11		40		4	•	0.00			410	

10

9

9 70

12

178

156

166

179

9

98 154

168

143 1144

9.00

9.80

51.33

18.67

15.89

16.34

Annual Report 2023-24 Page 48

#### **Under 13 Friday Taylor XI Report**

After playing a couple of years together in under 11s, this was the first season the boys played as a team in under 13s and we welcomed Lauchie Hitchcox into the side.

The team were full of enthusiasm during the season and attendance at training sessions was always at 100%

Team leaders Harry Brennan and Flynn Corrie were announced at the start of the season and these two boys were given extra responsibilities and captained the side on most occasions.

The team completed the home and away season undefeated and won their Semi Final comfortably with great contributions from Harry Brennan 21 not out with the bat and Henry Taylor taking 4/1 with the ball.

The Grand final was a close affair which came down to the last ball of the game. We ended up winning by 2 runs!!! The stand out performer was Flynn Corrie with 24 not out of his 20 balls and Barney Frost and Harry Brennan taking 2 wickets each. Harry Brennan was awarded Player of the match for his 11 not out with the bat, 2/11 off 4 overs and also contributing to a run out.

Harry also won the club batting award and has won the ISEC batting aggregate with a total of 243 runs.

Henry Taylor took out the Bowling award with 13 wickets.

Jono Tragomalas has also won the ISEC bowling averages with a bowling average of 5.9.

First year player Krishna Alturi won the coaches award.

A big thank you to Elise Brennan for all her work as Team Manager this season.

An extremely successful season for this side and im hoping they can push themselves for bigger and better things in the years to come.

**Best Performances, Batting:** J Tragomalas 25\*, 22\*; T Hage 22\*, 20; H Lake 22\*, 23\*; H Brennan 21, 23\*, 24\*, 37\*, 34\*, 21\*; F Corrie 24, 26\*, 20\*, 25\*, 24\*, 24\*; H Taylor 26\*; H Sheedy 25

**Bowling:** H Taylor 2/1, 3/4, 2/5, 4/1; F Corrie 2/8, 2/6, 2/9; J Tragomalas 3/4, 2/0; B Frost 3/4, 2/13; T Hage 4/5, 2/5; H Brennan 2/5, 2/2, 2/14

# **Under 13 Friday Taylor XI Results**

1	Malvern White	Won
	Malvern 7/69 Murrumbeena 3/80	H Taylor 2/1, F Corrie 2/8
2	Mulgrave Murrumbeena 6/135 Mulgrave 8/31	Won J Tragomalas 25*, T Hage 22* J Tragomalas 3/4, B Frost 3/4
3	Glen Waverley Green Glen Waverley MurrumbeenaH Brennan 21	Won
4	BYE	No Play
5	CUCC Astros 2  Murrumbeena 4/146  CUCC Astros 2 8/40	Won F Corrie 24, H Brennan 23ret
6	Notting Hill-Brandon Park Murrumbeena 2/103	Won
_	NH-Brandon Pk 7/61	T Hage 4/5
7	Malvern Orange	No Play
8	Malvern White Malvern 3/67	Won
	Murrumbeena 4/122	F Corrie 26*, H Brennan 24ret
9	Mulgrave 8/15 Murrumbeena 5/162	Won H Taylor 3/4, J Tragomalas 2/0 H Taylor 26ret, T Hage 20, H Brennan 37*
10	Glen Waverley Green Glen Waverley 8/76 Murrumbeena 4/109	Won H Taylor 2/5 F Corrie 20ret, H Lake 22*
11	Oakleigh Murrumbeena 7/98 Oakleigh 5/63	Won H Brennan 34*
12	CUCC Astros 2 CUCC Astros 2 7/51 Murrumbeena 4/148	Won F Corrie 2/6 F Corrie 25ret, H Sheedy 25, H Lake 23*
13	Notting Hill-Brandon Park NH-Brandon Pk 5/93 Murrumbeena 6/107	Won H Brennan 2/5 F Corrie 24ret
14	Malvern Orange Murrumbeena 1/122 Malvern Orange 8/50	Won J Tragomalas 22* T Hage 2/5, F Corrie 2/9, H Brennan 2/2
SF	Malvern White Murrumbeena 4/96 Malvern 8/52	Won H Brennan 21* H Taylor 4/1
GF	Notting Hill-Brandon Park Murrumbeena 3/89 NH-Brandon Pk 7/87	Won F Corrie 24ret H Brennan 2/14, B Frost 2/13

Annual Report 2023-24

Page 50

## **Under 13 Friday Taylor XI Averages**







Harry Brennan

Henry Taylor

Krishna Atluri

Batsman	Games	Inns	NO	Runs	HS A	verage	50s	100s	Ct	St
Krishna Atluri	13	13	8	87	15N	17.40			2	1
Harry Brennan	14	14	10	243	37*	60.75			2	
Flynn Corrie	14	14	8	228	26*	38.00			3	
Barney Frost	13	13	5	69	14*	8.63			4	
Thomas Hage	14	14	8	147	22*	24.50			4	
Lachlan Hitchcox	12	12	3	56	10	6.22				
Harry Lake	12	12	7	101	23*	20.20			3	
Harry Sheedy	14	14	7	111	25	15.86			2	
Henry Taylor	14	14	10	137	26N	34.25			3	
Jonathan Tragomalas	15	14	5	138	25*	15.33			2	
TOTAL		134	71	1317		20.9				

Bowler	Games	ВВ	Wkts	Runs	Average	5WI	Best
Krishna Atluri	13	66	1	53	53.00		1/5
Harry Brennan	14	231	9	79	8.78		2/2
Flynn Corrie	14	198	12	105	8.75		2/6
Barney Frost	13	162	12	88	7.33		3/4
Thomas Hage	14	202	12	77	6.42		4/5
Lachlan Hitchcox	12	126	4	57	14.25		1/4
Harry Lake	12	162	4	112	28.00		1/1
Harry Sheedy	14	84	2	29	14.50		1/1
Henry Taylor	14	175	13	80	6.15		4/1
Jonathan Tragomalas	15	156	10	59	5.90		3/4
TOTAL			79	739	9.35		

Annual Report 2023-24 Page 51

#### **Under 13 Friday Ward XI Report**

What an amazing Premiership Winning season from these boys. We had a couple of departures from the team during the off season which opened up spots for Jaski and Nick. Both had amazing seasons as our opening bowlers and always looked threatening. Nick ended up receiving the coaches award for his team spirit, his application to improve and encouraging those around him. Jaski also had a great year with the bat, being our second highest run scorer with 238 runs with an average of 59.5.

Our highest run scorer was Billy who scored 250 runs, an average of 50 and was consistently able to put us in a winning positi on. Tate was our leading wicket taker with 12 wickets, his leg spin continues to improve, and he was a deserving winner of the bowling award.

Our two opening batsmen Jack and Eli performed well against the oppositions best bowlers and ensured in most games, that batting was easier for the batsmen who followed them. Jack's keeping continued to improve – his keeping in the finals was first class! Eli also had a great year with the ball, taking 9 wickets and being our equal second highest wicket taker. His bowling in the Grand Final was a massive contributor to us winning the game. Leo started slowly with the bat, but finished the year on fire. His bowling turned out to be our secret weapon in the finals. Angus missed the start of the season but was no doubt the difference to our team when he returned, his power hitting in the back half of the year gave us great momentum. Our Skipper Dylan had an amazing season with the bat and ball, with some outstanding batting performances, he led the team proudly. Riley had his best season of cricket yet. He was the leading wicket taker for a big part of the year and finished as equal second highest wicket taker. He also made some big running scores.

A massive congratulations to a team that has been an absolute pleasure to coach. The way they came together after the Christmas break and worked as a team to ultimately win a premiership is truly inspiring.

**Best Performances, Batting:** J Thethi 27\*, 20\*, 26\*, 32\*, 23\*, 23\*, 21\*; T Langham 21\*, 27\*; B Bletsas 54, 22\*, 20\*, 34\*, 29\*, 20, 20\*; D Fitzpatrick 31\*, 42; T O'Neill 20; E Ward 21\*, 20\*; J Carrie 25; L Trojak Nyamuka 21\*, 23\*, 22\*; A Brooks 25\*, 25\*, 33\*, 25\*; R Krom 27

**Bowling:** E Ward 2/4, 2/7, 2/2, 2/16; T Langham 2/6, 2/17, 2/10; B Bletsas 2/4, 2/6; R Krom 3/14; L Trojak Nyamuka 2/14, 2/8; D Fitzpatrick 3/9; A Brooks 2/14

# **Under 13 Friday Ward XI Results**

1	Malvern Blue Murrumbeena 3/130 Malvern 8/69	Won J Thethi 27* E Ward 2/4, T Langham 2/6, B Bletsas 2/4
2	Murrumbeena Naulls M'beena Naulls 2/116 Murrumbeena 7/109	Lost B Bletsas 54
3	Oakleigh Murrumbeena 3/122 Oakleigh 8/48	Won D Fitzpatrick 31ret E Ward 2/7, B Bletsas 2/6
4	Mt Waverley Boyle  Murrumbeena 8/102  Mt Wav Boyle 5/92	Won T O'Neill 20, J Thethi 20*
5	Malvern Purple Murrumbeena 2/126 Malvern 6/86	Won T Langham 21* R Krom 3/14
6	Ashwood Murrumbeena 5/163 Ashwood 3/70	Won E Ward 21*, J Carrie 25, J Thethi 26*
7	BYE	No Play
8	Malvern Blue Murrumbeena 6/120 Malvern 6/111	Won L Trojak Nyamuka 21ret, A Brooks 25ret
9	Murrumbeena Naulls Murrumbeena 8/124 M'beena Naulls 5/149	Lost D Fitzpatrick 42, J Thethi 32*, R Krom 27
10	Mt Waverley Campbell Batesford Mt Waverley 8/96 Murrumbeena 0/159	<b>Won</b> E Ward 2/2 L Trojak Nyamuka 23ret, B Bletsas 22ret
11	Mt Waverley Boyle  Murrumbeena 3/151  Mt Wav Boyle 7/112	Won A Brooks 25ret, J Thethi 23ret, B Bletsas 20* L Trojak Nyamuka 2/14, D Fitzpatrick 3/9
12	Malvern Purple Malvern 3/87 Murrumbeena 3/201	Won A Brooks 2/14 E Ward 20ret, A Brooks 33ret, J Thethi 23ret, B Bletsas 34*
13	Ashwood Murrumbeena 5/167 Ashwood 5/67	Won A Brooks 25ret, T Langham 27ret, B Bletsas 29*
SF	Malvern Blue Malvern 7/102 Murrumbeena 4/113	Won L Trojak Nyamuka 2/8, T Langham 2/17 L Trojak Nyamuka 22ret, J Thethi 21ret, B Bletsas 20
GF	Murrumbeena Naulls Murrumbeena 4/130 M'beena Naulls 8/119	Won B Bletsas 20ret E Ward 2/16, T Langham 2/10

Annual Report 2023-24

Page 53

### **Under 13 Friday Ward XI Averages**







**Billy Bletsis** 

Nicholas Sprzagala

**Tate Langham** 

Batsman	Games	Inns	NO	Runs	HS A	verage	50s	100s	Ct	St
Billy Bletsas	13	13	8	250	54	50.00	1		3	
Angus Brooks	10	10	7	182	33N	60.67			3	
Jack Carrie	12	12	7	100	25	20.00			9	
Dylan Fitzpatrick	14	14	4	152	42	15.20			3	
Riley Krom	13	13	4	133	27	14.78			3	
Tate Langham	14	14	8	147	27N	24.50			1	
Timothy O'Neill	1	1	0	20	20	20.00				
Nicholas Sprzagala	13	13	6	83	17*	11.86				
Jaskirat S Thethi	14	14	10	238	32*	59.50			4	
Leo Trojak Nyamuka	13	12	7	160	23N	32.00			1	
Elijah Ward	15	14	9	147	21*	29.40			4	
Leo Ward	1	1	0	1	1	1.00				
Unnamed Fill-in Players	3 2	0								
TOTAL		131	70	1613		26.44				

Bowler	Games	ВВ	Wkts	Runs	Average	5WI	Best
Billy Bletsas	13	157	8	110	13.75		2/4
Angus Brooks	10	114	5	106	21.20		2/14
Jack Carrie	12	24	1	18	18.00		1/12
Dylan Fitzpatrick	14	192	6	143	23.83		3/9
Riley Krom	13	187	9	163	18.11		3/14
Tate Langham	14	198	12	174	14.50		2/6
Timothy O'Neill	1	12	0	7			
Nicholas Sprzagala	13	186	5	141	28.20		1/4
Jaskirat S Thethi	14	204	5	140	28.00		1/3
Leo Trojak Nyamuka	13	101	6	78	13.00		2/8
Elijah Ward	15	199	9	175	19.44		2/2
Leo Ward	1	18	0	7			
Unnamed Fill-in Players	s 2	6	0	1			
TOTAL			66	1263	19.13		

Annual Report 2023-24 Page 54

#### **Under 13 Sunday Scott XI Report**

We had a sensational home and away season, which concluded with us on top of the table. The boys won some tight games, especially chasing a total, with some mature, composed batting and partnerships built on common-sense and effort. Unfortunately we lost the semi-final to Carnegie, but every player developed their skills through the season, made some tight friendships and had fun: the name of the game.

Well done boys, and to a fantastic set of parents who supported the team right through the season. Our players were:

**Aadi Joshi**: left handed batsmen with a nice technique. Strong through the offside, with some work required scoring to leg. Took wickets at key times in tight matches. His bowling developed nicely through the season and took a couple of key wickets later in the season when needed.

**Rohan Nallareddy**: developed his game over the season, with increased effort making a difference. Focus on technique and application through practice will help grow his game. Great team man who is always quick to encourage.

**Harry Lake**: very promising leggy who bowls with guile and skill. Batting really progressed this season, with more focus on technique and getting in behind the ball. Formed a solid opening combination with Raj Patel. Handy effort behind the stumps in a couple of games.

**Tim O'Neill**: very accomplished opening batsmen who scored heavily when he got set and did so often, bagging the Batting Award. A great season behind the stumps as 'keeper, taking a few screamers. Natural leader in the field with a growing understanding of tactics and strategy. Great summer!

**Carter Ruka**: left arm quick bowler made life very difficult for opening batsmen and was unlucky not to take more wickets. Deadly arm in the field and took some very good catches. Opportunity to focus on footwork with his batting. Super dedicated to practice, building his skills and making a contribution.

**Kai Bhagat**: promising right arm medium bowler with great control. Will take plenty of wickets as he progresses through the ranks. Scored some handy lower order runs when we needed them. Very good catcher and ground fielder.

**Liam Scott**: game made nice progression this year. Ran 2nd in the wicket taking aggregate. Batting technique is improving – practice, practice, practice.

**Finn Lillington**: a fill-in for a game or 2 turned into a great season in the Sunday team in addition to the Friday commitment. Super competitive cricketer who is always looking to be in the game and make a contribution. Took the Bowling Award and scored plenty of top order runs for us. Well played.

**Rajveer Patel**: very fluent left-handed opening bat, with brilliant technique and temperament allowing him to be patient when required, and then attack when able. Bowls right arm medium with good line and length. Great foundation for being a very accomplished junior cricketer.

**James Qureshi**: made really good progress with his right arm medium pacers during the season. Great dedication to training and being involved in the competition on Sundays, offering great encouragement to his mates. Success with the bat will come with time and focus on technique.

**Best Performances, Batting:** T O'Neill 20, 37\*, 24\*, 48\*, 22\*, 31\*, 37\*, 28\*, 43\*, 26\*; R Patel 25\*, 30\*; F Lillingston 33\*, 27\*, 22, 20\*, 23\*, 33\*; C Ruka 26\*, 21\*, 31; R Nallareddy 20\*

**Bowling:** L Scott 3/8, 2/6; F Lillingston 2/15, 2/4, 2/4; H Lake 3/4, 2/15; A Joshi 2/4; C Ruka 2/6, 2/3; T O'Neill 2/5; R Patel 2/4, 2/7; K Bhagat 2/24

#### **Under 13 Sunday Scott XI Results**

1 **Maccabi AJAX Colts** Won Macc Ajax Colts 8/77 L Scott 3/8 Murrumbeena 5/103 T O'Neill 20, F Lillingston 33\* 2 Carnegie Won Murrumbeena 1/145 T O'Neill 37r, F Lillingston 27r Carnegie F Lillingston 2/15 6/115 Kerala Strikers 3 Won Kerala Strikers 5/104 F Lillingston 3 ct, H Lake 3/4 Murrumbeena 6/113 F Lillingston 22, C Ruka 26\* 4 **Emmanuel Sth Oak Blue** Won Emm S Oak 8/102 A Joshi 2/4 4/119 Murrumbeena C Ruka 21r, R Nallareddy 20r, T O'Neill 24r 5 Mackie Won Murrumbeena 8/125 T O'Neill 48\* Mackie 3/123 **Maccabi AJAX Giants** Won 6 T O'Neill 22ret, R Patel 25\* Murrumbeena 5/116 Macc AJAX Giants8/78 C Ruka 2/6, F Lillingston 2/4 7 **BYE** No Play 8 **Kerala Strikers** Won Kerala Strikers 7/71 C Ruka 2/3 Murrumbeena T O'Neill 31\* 6/77 9 **Maccabi AJAX Colts** Won Macc Ajax Colts 6/65 T O'Neill 2/5 Murrumbeena 6/124 T O'Neill 37ret, F Lillingston 20\* 10 BYE No Play 11 Mackie Won Murrumbeena 4/121 T O'Neill 28ret, F Lillingston 23\* Mackie 8/101 R Patel 2/4, K Bhagat 2/24 Emmanuel Sth Oak Blue Emm S Oak 7/92 R Patel 2/7, F Lillingston 2/4 Murrumbeena 5/92 13 Carnegie Murrumbeena 6/162 C Ruka 31, T O'Neill 43\*, F Lillingston 33\* Carnegie 6/112 14 Kerala Strikers Lost Kerala Strikers 8/134 F Lillingston 2/4, L Scott 2/6 8/52 Murrumbeena

Lost

H Lake 2/15

R Patel 30ret, T O'Neill 26\*

Murrumbeena

Carnegie

4/110

5/112

SF Carnegie

## **Under 13 Sunday Scott XI Averages**







Carter Ruka

Timothy O'Neill

Finn Lillingston

Batsman	Games	Inns	NO	Runs	HS A	verage	50s	100s	Ct	St
Kai Bhagat	10	10	4	43	12*	7.17				
Harry Brennan	2	2	1	32	18N	32.00			1	
Julian De Stefanis	2	1	1	3	3N					
Thomas Hage	1	1	0	0	0	0.00				
Aadi Joshi	11	9	6	48	13N	16.00				
Harry Lake	11	11	4	89	17	12.71			4	
Finn Lillingston	11	11	7	197	33*	49.25			8	
Rohan Reddy Nallaredo	ly 11	11	4	62	20N	8.86			3	
George Naulls	1	1	0	5	5	5.00				
Timothy O'Neill	13	13	11	365	48*	182.50			7	2
Rajveer Patel	12	12	5	134	30N	19.14			2	
James Qureshi	13	12	3	51	12*	5.67			3	
Carter Ruka	13	13	3	134	31	13.40			5	
Liam Scott	13	13	4	35	9	3.89			1	
Unnamed Fill-in Players	: 1	1	0	26	0	0.00				
TOTAL		121	53	1224		18.00				

Bowler	Games	ВВ	Wkts	Runs	Average	5WI	Best
Kai Bhagat	10	156	4	112	28.00		2/24
Harry Brennan	2	36	1	20	20.00		1/6
Julian De Stefanis	2	18	0	16			
Thomas Hage	1	18	0	17			
Aadi Joshi	11	121	7	83	11.86		2/4
Harry Lake	11	192	7	139	19.86		3/4
Finn Lillingston	11	169	11	92	8.36		2/4
Rohan Reddy Nallaredd	y 11	150	2	123	61.50		1/7
George Naulls	1	18	1	17	17.00		1/17
Timothy O'Neill	13	144	6	84	14.00		2/5
Rajveer Patel	12	197	8	156	19.50		2/4
James Qureshi	13	169	5	131	26.20		1/4
Carter Ruka	13	227	8	113	14.13		2/3
Liam Scott	13	168	9	111	12.33		3/8
Unnamed Fill-in Players	1	12	1	5	0.00		
TOTAL			70	1219	17.41		

Annual Report 2023-24 Page 57

### **Under 11 Saturday Brennan Report**

Season 2023/2024 marked the commencement of competitive cricket for the vast majority of the team. The team quickly adapted to the challenges presented by having to wear protective equipment. Early skills developed included padding up at speed, running between the wickets with pads on and tolerating an itchy head under a hot helmet. With these skills mastered, the players focussed on developing their consistent bowling actions whilst maintaining a straight arm and standing their ground whilst batting by not backing away from the stumps. These fundamental skills held them in good stead and it was clear following the Christmas break that their time spent playing on beaches and in backyards had turned the team into a force to be reckoned with. By the end of the season the team were as switched on as a coach could ask for, backing up in the field and down the wicket when batting at the non-strikers end. Its fair to say if they improve as much as they did in this year, over every year to come, they will be playing some fierce cricket by the time they hit the senior grades.

Elliot Charles was a standout with the bat, hitting a whopping 138 runs for the season. His flourishing cover drives became a highlight of later matches. Vedh Kumaresh (109), Oliver Jones (101) and Jack Brennan (100) all managed to crack the magical 100 run figure for the season.

Oliver Jones led from the front with the ball, taking 10 wickets. He showed maturity beyond his years and his ability to clearly plot his way through an over was often on display. Ollie Rappoccio (6 wickets), Suhas Aditya Sunkisala (6 wickets), Callum Scott (6 wickets) and Vedh Kumaresh (5 wickets) all were formidable when at their best.

Claire Lake, and Mahiin Doshi's improvement with both bat and ball ensured they made significant contributions when it mattered.

Ultimately, we won more games than we lost, played in good spirit on all occasions and otherwise had a great deal of fun. A very successful season.

Thank you to the forever organised Elise Brennan as Team Manager and all the parents especially those who assisted with training and on match day.

Andrew Brennan

**Best Performances, Batting:** E Charles 20\*, 22\*, 20\*, 28\*; O Rappoccio 20\*; J Brennan 25\*; O Jones 24\* **Bowling:** S Sunkisala S Sunkisala 2/8, 2/21; O Jones 2/4, 2/14, 2/9; V Kumaresh 2/12, 2/6; C Scott 2/10, 2/14; E Charles 2/12

#### **Under 11 Saturday Blue Brennan**

1 Brighton District Won

Brighton Dist 9/90 Murrumbeena 9/97

2 Mt Waverley Goode Won

Murrumbeena 11/110 E Charles 20ret

Mt Waverley 7/75

3 Clayton District - Green Lost

Murrumbeena 8/83 Clay Dist Green11/119

4 Trakkers Red Won

Murrumbeena 10/104

Trakkers Red 9/95 S Sunkisala 2/8

5 TPCC Colts Lost

TPCC Colts 12/128

Murrumbeena 12/127 E Charles 22ret

6 Brighton District Won

Brighton Dist 9/93 O Jones 2/4

Murrumbeena 10/105

7 Mt Waverley Goode Lost

Mt Waverley 12/129 V Kumaresh 2/12, C Scott 2/10

Murrumbeena 11/111

8 Clayton District - Green No Play

9 Trakkers Red No Play

10 TPCC Colts Lost

TPCC Colts 12/124 Murrumbeena 10/102

11 Brighton District Won

Murrumbeena 13/135 O Rappoccio 20ret, J Brennan 25ret

Brighton Dist 12/122

12 Mt Waverley Goode Won

Mt Waverley 11/110 E Charles 2/12

Murrumbeena 13/139

13 Clayton District - Green Won

Murrumbeena 20/207 E Charles 20ret, O Jones 24\*

Clay Dist Green 8/83 V Kumaresh 2/6, C Scott 2/14, O Jones 2/14

14 Trakkers Red Lost

Trakkers Red 18/188 S Sunkisala 2/21, O Jones 2/9

Murrumbeena 15/157 E Charles 28ret

#### **Under 11 Saturday Taylor Report**

This was the second year for most of the team and we welcomed the inclusion of Shubhan Adapa, Remzi Cavagna and Mason Stanley into the side this season.

The boys performed fairly consistently and we completed the season winning most of our games.

Attendance at training was high which showed as the skill development increased during the season.

The Batting award went to Shubham Patel who played some entertaining innings striking the ball well and playing some big boundary hitting shots.

The Bowling award went to Shubhan Adapa who bowled some fiery spells and sent the stumps flying on many occasions. Shubhan also came second in the batting aggregate award. Congratulations Shubhan on a fine season.

Arjun Shetty won the Coaches award for not only his enthusiasm during all training sessions, but his constant encouragement of team mates on game days which kept the team spirits high.

A big thanks to team manager Jacqui Hitchcox for all her hard work and Adam Power for his help as assistant coach.

Best Performances, Batting: S Patel 20\*, 24\*, 35\*; K Taylor 24\*

**Bowling:** Patel 3/7, 2/14, 2/12; R Cavagna 2/10; J Modi 3/12; S Adapa 3/4, 3/11, 2/5; W Hitchcox 3/9; T Power 3/10, 2/18; M Stanley 2/4, 2/9; A Shetty 2/4

#### **Under 11 Saturday Taylor Results**

1 Trakkers Blue Won

Trakkers Blue 8/82 S Patel 3/7, R Cavagna 2/10

Murrumbeena 11/114

2 Mt Waverley Sturgeon Lost

Murrumbeena 11/113

Mt Waverley 15/154 S Patel 2/14

3 Glen Waverley Gold Lost

Murrumbeena 12/124 Glen Waverley 14/142

4 Toorak-Prahran Purple Lost

Toorak-Prah 22/220 Murrumbeena 9/97

5 Ashwood Won

Ashwood 10/100 J Modi 3/12

Murrumbeena 13/136

6 Carnegie Won

Murrumbeena 16/165 S Patel 20\*

Carnegie 11/115 S Adapa 3/4, S Patel 2/12

7 Clayton District Navy Won

Murrumbeena 14/144

Clayton Dist 12/121 W Hitchcox 3/9, T Power 3/10, M Stanley 2/4

8 Trakkers Blue No Play

9 Mt Waverley Sturgeon No Play

10 Glen Waverley Gold Won

Murrumbeena 15/155 Glen Waverley 13/138

11 Toorak-Prahran Purple Lost

Murrumbeena 8/88

Toorak-Prah 20/207 T Power 2/18

12 Ashwood Won

Murrumbeena 20/200 S Patel 24ret, K Taylor 24\* Ashwood 9/94 M Stanley 2/9, A Shetty 2/4

13 Carnegie Won

Carnegie 12/126 S Adapa 3/11 Murrumbeena 17/174 S Patel 35\*

14 Clayton District Navy Won

Clayton Dist 9/96 S Adapa 2/5 Murrumbeena 11/114

Annual Report 2023-24

#### **Under 11 Sunday Croxford Report**

This was the boys' 2nd season playing with expectations high, and they did not disappoint! The message was to have fun with their mates, but keep working hard on the basics and the results will come. This was evident as the boys were competitive in every game that they played.

**Harvey Clark** had another solid year, taking 11 wickets and finishing off the season equalling his highest score of 11. But his willingness to take the game on when given his chance was a pleasure to see!

**Benny Copes** had a disrupted season due to injury, but that didn't slow him down, taking 8 wickets and notching 80 runs. I'm looking forward see what he can do with a full season next season.

**Lewis Waycott** came on leaps and bounds with his leggies and with the bat. His first boundary of the year was a big achievement! With a rock solid defence, his 55 runs for the year was brilliant! But he has proved himself to be Mr Reliable behind the stumps, a role I can see him making his own for years to come.

**Lachie "The Rig" Page** found not only his voice this year, but also his strength! He was sensational with the bat, playing text book shots all around the ground, notching a brilliant 119 runs for the season. His bowling was very consistent too, taking 9 wickets. I can't wait to see him improve even further next season.

**Sammy Sheedy** improved again out of sight! The smiling assassin proved deadly with the ball, taking 10 wickets and bowling very consistently. But his batting in the last few games was a highlight, smashing bowers to all corners of the ground!

**Alex Baker-Smith** had a big year, smashing 76 runs and taking 11 wickets, which was unlucky not to be more. A clear highlight was a cut shot he played against Caulfield, which was text book and beautiful to watch!

**Jude Langham** again had a big season! His return of 129 runs was an outstanding effort, which only 1 of his innings was less than 10. He was unlucky with the ball, but bowled consistently all year. Jude also showed that he is very handy behind the stumps when given the chance.

**Henry Costello** had a terrific season with both the bat and ball! His text-book cover drives showed that he's becoming a very handy cricketer, notching 82 runs. His bowling was very solid, whipping them down at speed, taking 10 for the year.

**Charlie Watson** is a boy of few words, but had a massive impact making 159 runs and winning the bowling taking 12 wickets. Charlie was never quiet, always involved in the game whether it be taking wickets, making runs, or just non stop talking in the field!

**Ollie Croxford** had another huge year! He was the pillar of the batting, notching up 240 runs for the season including a brilliant 31 against Ajax Red in a tight game. With the ball, Ollie was very consistent, and once again completed a hattrick.

I huge thanks has to go to Nick Costello as assistant coach. His ideas and thoughts were invaluable in helping the boys develop and improve. He was an amazing sounding-board for me and also a very good leveller at times too. Thank you very much mate!

Also a big thanks to Scott Baker-Smith for being an amazing team manager, keeping us organised and being brilliant support to me too. You're an absolute legend!

Finally to the parents, the support you showed the boys was unbelievable! The dads were always front and centre helping at training, which allowed the boys to improve so much. But also the mums for always being there supporting the boys on game days.

I can't wait for another big summer of cricket with a great group!

**Best Performances, Batting:** O Croxford 31\*, 27\*, 20\*, 27\*, 23\*; C Watson 22\*, 21\*

**Bowling:** B Copes 2/0, 2/3; H Costello 3/9, 2/18, 2/26; K Taylor 2/19; O Croxford 2/13, 3/15; S Sheedy 2/3, 2/17; C Watson 2/15, 2/16, 2/2; A Baker-Smith 2/16, 2/8; H Clark 2/7, 3/10, 2/5, 2/6; J Langham 2/11; L Page 3/15, 3/12; L Waycott 2/7

#### **Under 11 Sunday Croxford Results**

1 Murrumbeena Littlejohn Won Murr Littlejohn 7/70 Murrumbeena 16/161 2 **Murrumbeena Fleming** Won Murr Fleming 6/60 B Copes 2/0, H Costello 3/9 Murrumbeena 12/126 3 Maccabi Ajax Red Lost Murrumbeena 13/134 O Croxford 31\* Maccabi Ajax 13/135 4 Mt Waverley Athiththan Won Mt Waverley 11/113 H Costello 2/18, K Taylor 2/19 Murrumbeena 12/127 5 Maccabi Ajax Green Won Murrumbeena 14/143 Maccabi Ajax 9/95 O Croxford 2/13, S Sheedy 2/3, C Watson 2/15 6 Glen Iris Loureys Lost Murrumbeena 15/152 O Croxford 27\* Glen Iris 15/155 A Baker-Smith 2/16, H Clark 2/7, O Croxford 3/15 7 South Caulfield Lost Sth Caulfield 14/143 J Langham 2/11, H Clark 3/10 Murrumbeena 13/130 O Croxford 20ret Maccabi Ajax Red 8 Lost Maccabi Ajax 15/152 A Baker-Smith 2/8, L Page 3/15 Murrumbeena 11/113 C Watson 22ret 9 Murrumbeena Littlejohn Won Murr Littlejohn10/102 L Page 3/12, B Copes 2/3 Murrumbeena 13/134 O Croxford 27ret South Caulfield Lost H Clark 2/5 Sth Caulfield 14/143 Murrumbeena 11/117 Maccabi Ajax Green Won Maccabi Ajax 11/110 C Watson 2/16 Murrumbeena 14/144 12 Mt Waverley Athiththan Lost Murrumbeena 14/147 Mt Waverley 16/168 L Waycott 2/7, H Costello 2/26 Murrumbeena Fleming Won Murr Fleming 10/106 C Watson 2/2 Murrumbeena 18/180 O Croxford 23ret, C Watson 21ret 14 Maccabi Ajax Red Lost Murrumbeena 13/139

H Clark 2/6, S Sheedy 2/17

Annual Report 2023-24

Maccabi Ajax 16/163

#### **Under 11 Sunday Fleming Report**

What a first season of cricket these boys had, week to week they showed so much improvement with bowling, batting and fielding. The team were a real pleasure to coach, great listeners and took in everything that Grant and I taught them. They worked so hard at cricket training, they loved playing and more importantly had fun doing it.

**Harry Robertson** - Had a great first year of cricket, his batting improved with every week and his bowling was a standout ending up with 7 wickets for the year and taking multiple catches.

**Fergus McCallum** - Started as a classic opening batsmen, but when the ball was in his hitting spot they stayed hit. After round 5 he took on leg spin, some of his deliveries were special.

**Tommy Robertson** - Had a great year, his bowling and batting improved from round one to round 15, especially round 15 with the highest score for the match with 19 runs. His wicket keeping was fantastic to watch.

**Farran Brady** - batting improved week on week and his fielding was excellent with 4 runouts. His fiery quick bowling was a highlight he gave his all every week and I loved his celebrations when he got a wicket. We were lucky enough to see it 12 times throughout the season.

**Ziggy McCallum** - improved every week with his batting and bowling. His standout game was against Glen Iris round 11 where he did everything, kept wicket, took catches, bowled, took wickets and his top scored with 19 runs.

**Charlie Fleming** - Had a fantastic year, he made 124 runs for the season, taking 7 wickets. His favourite shots were the hook shot and cover drives. Highest score was 21 runs, his fielding was also great taking 4 catches and 5 runouts for the year.

**Luca Mammolito** - Had a fantastic year and for me his improvement from week 1 to week 15 was incredible. He always played with a smile on his face. He was a true all-rounder, his wicket keeping was brilliant to watch if he couldn't stop it with his hands, he would stop it with his feet. I loved watching him play his cover drives for 4 by far his best shot.

**Harry Leverington** - Had and exceptional season with the bat making 125 runs and taking 7 wickets with his left arm wrong uns. His batting was a standout, his feet movement and technique was definitely not of a first-year cricket player he really could hit the ball all over the park.

**Otto Sim** - His batting was exceptional, I can't remember Otto ever going out, he has a great eye and is technically great. Otto Bowling this year was a pleasure to watch he took the most wickets in the under 11s division for Murrumbeena with 15. I loved watching him eye up and focus on where he was going to bowl and more often than not would hit the top off the stump. Well done Otto on a great first year of cricket.

**Best Performances, Batting:** C Fleming 20\*

**Bowling:** F Brady 2/2, 3/5, 2/10, 2/19; O Sim 5/10, 2/4, 4/8; C Fleming 2/9, 2/13; F McCallum 2/15, 2/14; L Mammolito 2/5; Z McCallum 2/14; H Robertson 2/3; H Leverington 4/21, 2/24

#### **Under 11 Sunday Fleming Results**

1 Maccabi Ajax Red Lost

Maccabi Ajax 13/134 F Brady 2/2

Murrumbeena 8/80

2 Murrumbeena Croxford Lost

Murrumbeena 6/60 Murr Croxford 12/126

3 Murrumbeena Littlejohn Won

Murrumbeena 14/140

Murr Littlejohn13/130 O Sim 5/10, F Brady 3/5

4 South Caulfield Lost

Sth Caulfield 12/123 C Fleming 2/9

Murrumbeena 9/92

5 Glen Iris Loureys Won

Murrumbeena 15/154

Glen Iris 13/130 F McCallum 2/15, C Fleming 2/13, L Mammolito 2/5

6 Maccabi Ajax Green Lost

Murrumbeena 12/125

Maccabi Ajax 14/144 Z McCallum 2/14, F Brady 2/10

7 Mt Waverley Athiththan Lost

Mt Waverley 14/144 H Robertson 2/3

Murrumbeena 10/103

8 Murrumbeena Littlejohn Won

Murr Littlejohn10/105 F McCallum 2/14, O Sim 2/4

Murrumbeena 11/114

9

Maccabi Ajax Red Lost
Maccabi Ajax 15/151 O Sim 4/8

Murrumbeena 8/82

Mt Waverley Athiththan Lost

Mt Waverley 10/109

Murrumbeena 9/94

11 Glen Iris Loureys Lost

Murrumbeena 12/127 C Fleming 20ret

Glen Iris 12/128

12 South Caulfield Lost

Sth Caulfield 18/181 H Leverington 4/21

Murrumbeena 13/131

13 Murrumbeena Croxford Lost

Murrumbeena 10/106

Murr Croxford 18/180

14 Murrumbeena Littlejohn Los

Murr Littlejohn17/174 F Brady 2/19, H Leverington 2/24

Murrumbeena 12/125

#### **Under 11 Sunday Littlejohn Report**

Well, what a great season of cricket for our young men and for 7 of our 9 members it was their first year ever playing cricket. Our season focus was around fun and the fundamentals of the game.

So we started the season learning the rules of cricket, then quickly moved to working on developing the fundamentals skills, all with the aim of being able to throw and catch over 20 meters, bowling 6 consecutive ball on the stumps and learning to play straight when batting - using our top hand.

We also work on running between the wickets and what make this easier, and how important it is to always be aware and ready to back up in the field (remember your always in the game)

The improvement we saw for all the boys from our first game to our last was outstanding and we hope this will give the boys the confidence to return to playing cricket again next season – which is ultimately our goal at U11 giving the players the competency with the fundamental skill to play therefore making the game fun and giving them confidence.

I would like to thank all the parents for their support and guidance and allowing me to coach their boys, I would like to give a special shoutout to Dan Aitken (Team Manager and Assistant Coach) it would also be remiss of me not to thanks Dan Hill and Andrew Hill with helping at training, scoring, and umpiring.

Lastly thank you to the players; Shourya, Sam, Tilak, Shaurya, Boyd, Bodhi, Raph, Aanyansh and Max. I loved every minute of coaching these young men, they reminded me of what's important in any junior sport and that is making the game fun and allowing every participant the opportunity to express and showcase their strengths.

**Best Performances, Batting:** A Shukla 21\*, 22\*, 21\*; S Singh 31\*, 37\*; 22/074 Littlejohn 21\*; R Stawski 22\*; T Barot 21\*

**Bowling:** S Singh 4/1, 2/3, 2/6, 2/7; A Shukla 2/4, 2/6; T Barot 2/20, 2/17, 2/9, 2/8; M Aitken 2/10, 3/16; R Stawski 2/6, 2/3, 2/9; S Hill 2/9

#### **Under 11 Sunday Littlejohn Results**

1 Murrumbeena Croxford Lost Murrumbeena Murr Croxford 16/161 2 Maccabi Ajax Red Lost Maccabi Ajax 16/164 Murrumbeena 6/60 3 Lost Murrumbeena Fleming Murr Fleming 14/140 S Singh 4/1 Murrumbeena 13/130 **Glen Iris Loureys** Won Murrumbeena 17/173 A Shukla 21ret, S Singh 31\* Glen Iris 12/129 A Shukla 2/4, S Singh 2/3 South Caulfield 5 Lost Sth Caulfield 12/125 T Barot 2/20 Murrumbeena 9/97 Mt Waverley Athiththan 6 Lost Mt Waverley 14/142 S Singh 2/6, M Aitken 2/10 Murrumbeena 9/93 Maccabi Ajax Green Won 7 Murrumbeena 10/108 Maccabi Ajax 10/103 T Barot 2/17 Murrumbeena Fleming 8 Lost Murrumbeena 10/105 A Shukla 22\* Murr Fleming 11/114 9 Murrumbeena Croxford Murrumbeena 10/102 22/074 Littlejohn 21\* R Stawski 2/6 Murr Croxford 13/134 Maccabi Ajax Green Lost Murrumbeena 12/126 Maccabi Ajax 12/128 T Barot 2/9, M Aitken 3/16 **South Caulfield** Won Sth Caulfield 10/105 R Stawski 2/3, S Hill 2/9 Murrumbeena 12/126 12 Glen Iris Loureys Murrumbeena 20/208 S Singh 37ret, R Stawski 22\* 7/72 R Stawski 2/9 Glen Iris Maccabi Ajax Red Lost Maccabi Ajax 15/151 A Shukla 2/6, T Barot 2/8 Murrumbeena 11/113 14 Murrumbeena Fleming Won Murrumbeena 17/174 T Barot 21ret, A Shukla 21\*

Annual Report 2023-24

Murr Fleming 12/125

S Singh 2/7

#### **Under 11 Sunday Naulls Report**

The Under 11 Sunday Naulls team had a successful season, winning all but two matches. The squad was made up of nine players, many of whom were playing their third season of cricket. The main goals of the team this season were to build partnerships when batting, and to bowl straight and full when bowling. In the field, the boys looked to walk in with the bowler, back up when the ball was being thrown at the stumps and to vocally support all bowlers.

When batting, the team worked on building partnerships and placing value on their wicket. For most matches, the boys did not lose too many wickets and avoided gifting too many bonus runs to the opposition. Raff Holden was the standout batter making 302 runs. He timed the ball beautifully and was quick to put the bad balls away. Other players to impress with the willow were Rory Crawford (211 runs), Will Gurry (199 runs), and Murphy Brady (185 runs).

Bowling was arguably the strength of this team, with a mix of seam and spin keeping the opposition guessing. Whilst it was an even spread, Will Gurry took the most wickets (13) with his leg spinners. Murphy Brady (12), Jack Fleming (11) and Rory Crawford (10) also contributed well.

The Coaching Award went to Jack Fleming for his positive attitude and support for his teammates. Jack improved his batting and bowling as the season progressed. He impressed as one of the regular wicket keepers, bowled fast every week and was a fun and reliable teammate.

It was a pleasure coaching all of the boys this season. Most of the team will play in the Under 13 competition next season which will be an excellent challenge for them. Congratulations on a wonderful and enjoyable season of cricket.

Paul Gurry and Tim Naulls

**Best Performances, Batting:** R Holden 34\*, 21\*, 23\*, 27\*, 21\*, 24\*, 27\*, 25\*, 24\*, 20\*, 26\*; M Brady 29\*, 24\*, 25\*; D Krishnan 23\*; R Crawford 23\*, 24\*, 23\*, 27\*, 25\*; W Gurry 20\*, 22\*, 29\*; F Naulls 22\*, 20\*

**Bowling:** W Gurry 2/4, 2/5, 2/19, 3/18, 2/9; F Naulls 2/6, 2/19; M Brady 3/5, 3/3, 2/2, 2/7; R Crawford 2/4; J Fleming 2/9, 2/6, 2/1; L Biffin 3/4; E Little 3/2, 2/15; R Holden 2/14, 2/5; D Krishnan 2/7

#### **Under 11 Sunday Naulls Results**

1 Emmanuel Sth Oakleigh Won

Emm Sth Oak 3/33 W Gurry 2/4

Murrumbeena 7/79

2 Murrumbeena Ward Lost

Murr Ward 11/119 Murrumbeena 10/106

3 BYE No Play

4 Glen Waverley Gold Won

Glen Waverley 8/84 F Naulls 2/6, M Brady 3/5, W Gurry 2/5, R Crawford 2/4

Murrumbeena 23/233 R Holden 34ret, M Brady 29ret, D Krishnan 23\*, R Crawford 23\*

5 Maccabi Ajax Blue Won

Murrumbeena 17/177 R Holden 21ret, M Brady 24ret

Maccabi Ajax 10/106 J Fleming 2/9

6 Ashwood Won

Ashwood 5/50 M Brady 3/3

Murrumbeena 19/192 R Crawford 24ret, R Holden 23ret

7 Malvern Brown Won

Murrumbeena 17/176 R Crawford 23ret, R Holden 27ret, W Gurry 20ret

Malvern Brown 9/96 J Fleming 2/6, M Brady 2/2, W Gurry 2/19

8 Maccabi AJAX Gold Won

Murrumbeena 17/178 R Holden 21ret

Maccabi Ajax 7/72 L Biffin 3/4, E Little 3/2, J Fleming 2/1, W Gurry 3/18

9 Mt Waverley Halge Won

Murrumbeena 15/156 R Holden 24ret, W Gurry 22ret, M Brady 25ret

Mt Waverley 12/129 F Naulls 2/19

10 Brighton District Ice Won

Bri Dist Ice 9/99 R Holden 2/14

Murrumbeena 19/194 R Crawford 27ret, R Holden 27ret

11 Caulfield Won

Murrumbeena 15/152 R Holden 25ret, W Gurry 29\*, F Naulls 22ret

Caulfield 11/115 M Brady 2/7

12 Murrumbeena Ward Wor

Murr Ward 14/146 D Krishnan 2/7, W Gurry 2/9, E Little 2/15

Murrumbeena 17/172 R Holden 24ret

13 Brighton District Storm Won

Murrumbeena 19/194 F Naulls 20ret, R Crawford 25ret, R Holden 20ret

Bri Dist Storm 9/93

14 Maccabi AJAX Gold Lost

Murrumbeena 15/156 R Holden 26ret Maccabi Ajax 19/192 R Holden 2/5

Annual Report 2023-24 Page 69

#### **Under 11 Sunday Ward Report**

This was the second season for this U11 team and what a great season was. With only one loss over the entire season, it was a truly dominant performance from a great bunch of kids. The winner of the coaches award this year was Henry Byrne. Henry had a great year with the bat and ball and was our most improved player. He has really started to improve his cricket craft. Jack Byrne won the bowling award - which also included an amazing hattrick. He also opened the batting and was one of our highest run scorers. Hugh won the batting award again this season with a great mix of technique and power hitting. He also performed well with the ball.

Owen Lockyer kept most of the year, opened the batting and bowled well which showed his all-round status in the team. Angus was the only inclusion into our side this year and was his first cricket season. While he came in raw, he was super enthusiastic and his improvement throughout the year is a credit to his hard work and attitude. The two Leo's - Leo Ward and Leo Fitzpatrick - both improved on their seasons from last year. Leo Ward bowled his big inswingers and got better as the year progressed. Leo Fitz started to bowl consistently and was one of the leading wicket takers for the year, he also kept for many games. Myles Thomas was a steady as ever with the bat and may have found his niche with the keeping gloves late in the season. Lachie was a major contributor with not only bat and ball, but his fielding was first class. He was also our best trainer.

Great year of cricket for the boys and great improvement shown by all players. I am looking forward to seeing them take on the under 13's next season.

Best Performances, Batting: H Stewart 22\*, 26\*, 20\*; O Lockyer 23\*; J Byrne 24\*

**Bowling:** J Byrne 3/7, 3/5, 2/9; L Fitzpatrick 2/7; L Jeffkins 2/7, 2/1, 2/10; O Lockyer 3/1, 2/2, 3/4; L Ward 2/8, 2/11; M Thomas 2/6; H Byrne 2/5, 2/22; H Stewart 3/10

#### **Under 11 Sunday Ward Results**

1 BYE No Play

2 Murrumbeena Naulls Won

Murrumbeena 11/119 Murr Naulls 10/106

3 Emmanuel Sth Oakleigh Won

Murrumbeena 18/189

Emm Sth Oak 7/71 J Byrne 3/7, L Fitzpatrick 2/7, L Jeffkins 2/7

4 Malvern Brown Won

Malvern 6/67 O Lockyer 3/1, L Ward 2/8, L Jeffkins 2/1

Murrumbeena 12/122 H Stewart 22ret

5 Ashwood Won

Ashwood 7/77 J Byrne 3/5

Murrumbeena 17/174

6 Maccabi Ajax Blue Won

Murrumbeena 19/191 H Stewart 26ret Maccabi Ajax 8/82 M Thomas 2/6

7 Glen Waverley Gold No Play

8 Caulfield Won

Murrumbeena 13/133 H Stewart 20\* Caulfield 6/62 H Byrne 2/5

9 Mt Waverley Goddard Won

Murrumbeena 12/126 Mt Waverleybd 9/94

10 Brighton District Storm Won

Brighton Dist 6/62 O Lockyer 2/2, L Jeffkins 2/10

Murrumbeena 17/172 O Lockyer 23ret

11 Maccabi AJAX Gold Won

Maccabi Ajax 9/97 Murrumbeena 13/137

12 Murrumbeena Naulls Lost

Murrumbeena 14/146

Murr Naulls 17/172 H Byrne 2/22, O Lockyer 3/4

13 Brighton District Ice Won

Murrumbeena 12/128 Brighton Dist 8/86

14 Caulfield Won

Caulfield 11/110 J Byrne 2/9, L Ward 2/11, H Stewart 3/10

Murrumbeena 17/175 J Byrne 24ret

### **Under 11 Averages**

Player

Jack Brennan

Elliot Charles

Mahiinn Doshi

Vedh Kumaresh

Ollie Rappoccio

Suhas Aditya Sunkisala

Oliver Jones

Claire Lake

Callum Scott



**Elliot Charles** 



**Oliver Jones** 



**Saturday Taylor** 

Saturday Brennan

Games

11

8

12

11

10

11

12

11

Wkts

3 0

10 5

3

6

Runs

100

138

20

101

109

26

77

88

49



Jack Brennan



**Shubham Patel** 

Player	Games	Runs	Wkts
Shubhan Adapa	10	122	12
Remzi Cavagna	9	73	7
William Hitchcox	11	70	6
Jaival Modi	12	119	7
Shubham Patel	12	156	10
Tate Power	11	82	8
Arjun Shetty	12	82	7
Mason Stanley	12	36	6
Kyan Taylor	14	92	4



**Arjun Shetty** 



**Oliver Croxford** 





**Charlie Watson** 



Lachie Page



**Harry Leverington** 



**Otto Sim** 

Annual Report 2023-24 Page 72

### **Under 11 Averages**



**Shourya Singh** 



Luca Mammolito



Player

Farran Brady

Charlie Fleming Harry Leverington

Luca Mammolito

Fergus McCallum Ziggy McCallum Harry Robertson

Tommy Robertson Otto Sim

Sunday Littlejohn

**Sunday Fleming** 

Games

14

14

14

14

14

13 12

11

14

Wkts

12

8

6

15

Runs

68

124

115

68

48 109

49

67

92



Raff Holden



**Hugh Stewart** 

Player	Games	Runs	Wkts
Maxwell Aitken	14	87	7
Tilak Barot	14	91	13
Bodhi Hill	13	75	4
Samuel Hill	13	72	4
Boyd Littlejohn	12	148	2
Shubham Patel	12	28	1
Aayansh Shukla	13	162	9
Shourya Singh	10	163	13
Raphael Stawski	13	127	9





Will Gurry

Player	Games	Runs	Wkts
Lucius Biffin	11	42	4
Murphy Brady	13	185	12
Rory Crawford	13	211	9
Jack Fleming	13	156	10
Will Gurry	13	199	13
Raffety Holden	13	302	7
Devan Krishnan	10	110	5
Elliott Little	12	43	8
Fergus Naulls	13	172	8

**Sunday Ward** 



Jack Byrne



**Henry Byrne** 

Player	Games	Runs	Wkts
Henry Byrne	11	86	8
Jack Byrne	11	143	13
Leo Fitzpatrick	11	77	10
Angus Gemetzis	12	91	6
Lachlan Jeffkins	12	131	10
Owen Lockyer	12	134	12
Hugh Stewart	12	187	8
Myles Thomas	12	107	5
Leo Ward	12	52	6

### **Senior Club Averages**

Listed below are the averages of all senior players who scored 150 runs or more for the season, or who took 15 wickets or more. Players listed "above the line" met the qualifying standards for the First XI, and thus qualified for the Jim McDermott and Don Johnston awards.

Batsman	Games	Inns	NO	Runs	HS	Average	50's	100's
Leigh Hardham	11	10	3	296	102*	42.29	1	1
Tej Gandhi	15	13	1	461	77	38.42	4	
Girish Chopra	17	17	2	568	84	37.87	5	
Jagvir Gill	25	25	6	713	66	37.53	5	
James Handley	12	8	3	187	65*	37.40	1	
Nishant Patnaik	16	15	4	346	53N	31.45	4	
Cooper Anstee	13	10	0	310	95	31.00	3	
Brett Hardham	13	13	1	359	98	29.92	2	
William Kelly	15	13	2	319	77*	29.00	2	
Jarrod Martin	13	14	3	292	60	26.55	2	
Ben Swinton	11	11	3	205	59	25.63	2	
James Lockhart	12	11	0	251	98	22.82	1	
Ashwani Mehta	18	18	2	345	56*	21.56	2	
Arshaan Jasani	13	13	1	247	63	20.58	2	
Varun Tadimarri	17	17	2	306	72	20.40	1	
Sean Darvell	13	11	1	201	57	20.10	1	
Alex Ross	15	14	3	215	57	19.55	1	
Xavier Ross	15	14	1	246	58	18.92	1	
Prayank Gupta	14	13	1	218	55	18.17	1	
Sridharan Thangaraju	18	16	4	215	67*	17.92	1	
Karthik Srinivasan	16	16	2	244	60*	17.43	1	
Karthik Padmanabhan	14	14	0	236	36	16.86		
Charlie Lloyd	15	13	1	200	38	16.67		
Tim Dennis	17	16	1	211	64	14.07	1	
Gurmeet Dutta	12	12	6	186	46	31.00		
Liam Anstee	14	10	3	188	61*	26.86	1	
Adam Fraine	13	10	3	186	73*	26.57	1	
Adnan Rasheed	10	10	3	157	55N	22.43	1	
Ravi Mathyam	13	12	2	197	33	19.70		
Kadyn D'Aulerio	14	14	4	164	35*	16.40		
Veeral Mehta	17	13	3	161	82*	16.10	1	
Aidan Ross	13	11	1	154	55	15.40	1	
Nicholas Cowling	14	15	3	173	66	14.42	1	
Harrison E Zandberg	11	11	0	158	30	14.36		
Srinivasan Venkatadri	13	13	0	154	36	11.85		

Bowler	Games	ВВ	Wkts	Runs	Average	5WI	Best	
Charlie Lloyd	15	762	28	323	11.54	1	6/43	
Lachlan Carter	11	734	20	268	13.40		4/40	
Troy Ryan	15	994	32	429	13.41	1	6/18	
Krishna Inampudi	17	583	23	338	14.70		3/14	
Veeral Mehta	17	546	23	340	14.78		4/34	
Jagvir Gill	25	762	28	422	15.07		3/6	
Tej Gandhi	15	1210	36	570	15.83	2	6/68	
Adam Fraine	13	854	26	423	16.27	2	6/71	
Randeep Singh	17	446	20	329	16.45		3/31	
Naveen Paranagama	13	691	21	351	16.71		3/20	
Shriman Adapa	20	731	22	390	17.73		3/11	
Duraga Ak Nakka	12	295	16	183	11.44	1	5/17	
Joshua G Vanderkruk	10	571	19	276	14.53	1	5/41	
Parth Shah	9	588	17	250	14.71	2	5/22	
Matthew Williams	12	594	16	245	15.31		3/14	
Spencer Hawkins	12	713	17	271	15.94		3/13	
Brijesh Patel	14	504	16	276	17.25		3/25	
Prayank Gupta	14	408	18	312	17.33		3/18	
Kunj Desai	12	414	15	263	17.53		3/18	
Karthick Dhakshinamoort	h 15	465	17	298	17.53		4/15	
Jack Anstee	14	600	16	299	18.69		2/17	
Luke Yankov	14	476	16	386	24.13		3/19	

Annual Report 2023-24

## **Senior Fielding**

minimum 5 dismissals

Note: this report relies on catches being credited in the scorebooks, and entered into PlayHQ. In the lower elevens unfortunately this is not always the case.

Player	Total	Catches	Stumpings
Xavier Ross	26	19	7
Girish Chopra	19	8	11
Sridharan Thangaraju	13	11	2
Tim Dennis	11	10	1
Wesley Parkin	11	8	3
Varun Tadimarri	10	10	
Nicholas Cowling	9	9	
Tej Gandhi	9	9	
Aidan Ross	9	9	
Fergus McKinnon	8	6	2
Alex Ross	8	8	
Liam Anstee	6	6	
Sean Darvell	6	5	1
Jagvir Gill	6	6	
James Handley	6	6	
Arshaan Jasani	6	6	
William Kelly	6	6	
Naveen Paranagama	6	6	
Dan Parkinson	6	6	
Karthik Srinivasan	6	6	
Cooper Anstee	5	5	
Brijesh Patel	5	5	
Troy Ryan	5	5	

### **Junior Club Averages**

Due to the nature of the modified playing conditions for Under 11sthe Girls team, where batters can be dismissed multiple times, and bowlers can take more than ten wickets, in an innings, these figures only take into account the Under 13, 15 and 17 age groups. Minimum 200 runs, 10 wickets.

Batsman	Games	Inns	NO	Runs	HS	Average	50's	100's
Timothy O'Neill	15	15	12	405	48*	135.00		
Angus Brooks	10	10	7	182	33N	60.67		
Jaskirat S Thethi	14	14	10	238	32*	59.50		
Harry Brennan	17	16	11	275	37*	55.00		
Gus Commerford	14	14	10	214	22	53.50		
Billy Bletsas	13	13	8	250	54	50.00	1	
Finn Lillingston	26	26	17	380	33*	42.22		
Liam Anstee	10	9	2	287	70	41.00	2	
Flynn Corrie	14	14	8	228	26*	38.00		
Pranav Arora	14	14	8	224	42*	37.33		
Elliot Tame	14	14	8	204	34*	34.00		
Leo Trojak Nyamuka	13	12	7	160	23N			
Archer Heath	23	23	11	358	40N			
Carter Ruka	28	28	13	398	34N		_	
Jake Williams	10	12	2	265	62	26.50	2	
Samuel Briggs	7	7	0	176	72	25.14	2	
Harley Lancaster	8	10	2	200	60	25.00	1	
Luke Yankov	9	9	1	190	80N		1	
George Naulls	16	16	8	186	26*	23.25		
Giorgi Tragomalas	10	9	0	196	86	21.78	1	
Harry Lake	24	24	12	190	23*	15.83		
Dylan Fitzpatrick	14	14	4	152	42	15.20		
Bowler	Games	ВВ	Wkts	Run	s A	verage 5	WI	Best
Jonathan Tragomalas	20	159	11	6		5.45		3/4
Henry Taylor	14	175	13	8		6.15		4/1
Barney Frost	13	162	12	8	-	7.33		3/4
Silvie Lillingston	9	162	12	9		7.58	1	5/2
Thomas Hage	15	220	12	9		7.83		4/5
Akshayini Wadhwani	9	144	10	8		8.30		3/7
Flynn Corrie	14	198	12	10		8.75		2/6
Finn Lillingston	26	367	23	22		9.78		2/4
Harry Brennan	17	285	10	10		10.50		2/2
Satyam Sharma	9	182	11	12		11.45		4/14
Carter Ruka	28	417	18	21		11.83		2/0
Anish Desai	10	186	10	11		11.90		3/2
Tate Langham	14	198	12	17		14.50		2/6
George Naulls	16	217	11	16		15.09		2/7
Archer Heath	23	432	16	26		16.25		2/9
Elijah Ward	16	211	11	18		17.18		2/2
Harry Lake	24	372	12	27	1	22.58		3/4

#### **Senior Notable Partnerships**

First	171	A Jasani (63) - C Anstee (95)	2nd XI	
	103 101	A Jasani (60) - C Anstee (76)	1st XI T20 XI	Rnd 13 v South Caulfield
	88	N Cowling (59) - AR Ross (45*)	3rd XI	Rnd 3 v Middle Park
Second	00 105	AJ Ross (8) - J Lockhart (98) J Martin (60) - C Anstee (53)	2nd XI	Final v Aspendale Rnd 9 v Heatherton
Second			1st XI	
	103 97	C Anstee (76) - X Ross (58)	2nd XI	Rnd 13 v South Caulfield Rnd 5 v McKinnon
	97 95*	J Martin (25) - B Hardham (91)	2nd XI	Rnd 7 v Mordialloc
	95 71*	A Hay (72*) - J Martin (26*) L Hardham (41*) - J Williams (44*)	3rd XI	Rnd 5 v Clayton District
	71	R Mathyam (33) - G Chopra (66)	4th XI	Rnd 19 v Mordialloc
Third	141	V Tadimarri (72) - J Gill (66)	4th XI	Rnd 14 v St Brigids/St Louis
HIIIU	112	W Kelly (55) - B Hardham (98)	1st XI	Semi Final v Parkdale United
	96*	T Gandhi (64*) - X Ross (31*)	T20 XI	Rnd 5 v Carnegie
	73	T Dennis (38) - P Gupta (40)	4th XI	Rnd 6 v Hampton
	71	N Cowling (66) - T Gandhi (34*)	1st XI	Rnd 4 v Brighton District
Fourth	104	J Gill (55) - A Mehta (51)	4th XI	Rnd 15 v Hampton
. Garai	79*	A Mehta (39*) - P Singh (32*)	6th XI	Rnd 3 v Emmanuel Sth Oakleigh
	77	W Parkin (42) - Z Goold (42)	2nd XI	Rnd 14 v Mordialloc
	73	C Stobbie (35) - N Patnaik (52*)	5th XI	Rnd 5 v Mordialloc
	62	W Kelly (29) - T Gandhi (58)	1st XI	Rnd 3 v Dingley
	61	V Tadimarri (38) - J Gill (38*)	4th XI	Semi Final v Parkdale
	60	AR Ross (25) - W Kelly (77*)	1st XI	Rnd 9 v Carnegie
	59	B Hardham (98) - T Gandhi (35)	1st XI	Semi Final v Parkdale United
Fifth	87	X Ross (30) - T Gandhi (77)	1st XI	Rnd 8 v Parkdale
	83	AR Ross (29) - T Gandhi (66)	1st XI	Rnd 11 v Brighton District
	79	T Gandhi (63) - X Ross (29)	1st XI	Rnd 6 v South Caulfield (2)
	62	D Venturoni (35) - F McKinnon (39)	3rd XI	Semi Final v Cheltenham
	61	D Venturoni (33) - S Darvell (28)	3rd XI	Final v Aspendale
Sixth	80	T Dennis (15) - V Mehta (82*)	4th XI	Rnd 16 v Middle Park
	75	T Gandhi (58) - AR Ross (41*)	1st XI	Rnd 3 v Dingley
	60*	W Kelly (45*) - K Desai (18*)	1st XI	Rnd 7 v Parkdale United
Seventh	122	B Swinton (59) - S Darvell (57)	3rd XI	Rnd 14 v Carnegie
	60	L Anstee (25) - P Shah (45*)	2nd XI	Rnd 13 v Bayside
	56*	V Mehta (82*) - B Patel (27*)	4th XI	Rnd 16 v Middle Park
Eighth	72*	S Hawkins (15*) - L Anstee (61*)	2nd XI	Rnd 11 v Dingley
Ninth	73	H Adapa (30) - L Anstee (39*)	3rd XI	Rnd 4 v Heatherton
Tenth	43	G Dutta (46) - J Ward (1*)	5th XI	Rnd 12 v Mordialloc

Note: The mandatory retirements in the Fourth XI mean that most large partnerships involve more than one pair of batsmen. They will only appear in this listing if it can be determined that only two players were involved.

### Historian's Report

The club has not previously won **three senior premiers**hips in a season, and when the two Under 13 flags are added, the total of **five** is also unprecedented. Equally, this is the first time we have had six senior teams competing in the finals – we had five in 1948/49 and four teams a few times, but only in 1928/29 and 2007/08 did we have 4 out of 4 teams play in the finals.

**Leigh Hardham** extended his club records for number of runs scored and total number of games played, and also now has the most number of batting averages won at the club, 20. Leigh reached milestones of 16,000 club runs, and 15,000 senior runs, and completed his twelfth century; he has now scored one in each decade he has played – 1960s through 2020s – which is quite remarkable.

During the season **Cooper Anstee** and **Arshaan Jasani** put together an opening partnership of 171 in the Second XI. Both were promoted, and they compiled another 100 opening partnership next match in the Firsts XI. This is the only time I have found a pair making successive 100 partnerships in two different teams. And while on the subject of multiples, **Jagvir Gill** has become the first player to win averages in two teams in a season.

**Congratulations** to **Jarrod Martin** on reaching the 5,000 run milestone, and to **Zane Goold** for getting to 3,000 senior runs. With the ball Veeral Mehta reached the 200 wicket milestone. **Shriman Adapa** played his 100th Junior game, while **Sridharan Thangaraju** and **Karthik Padmanabhan** each reached 100 senior games.

Remember, the club's statistics are now available online. Go to the club's website at www.murrumbeenacc.com and under the menu item "Records" you will find links to various statistical reports – or go to "All Club Records" to query the database and find your own information.

John Dennis

#### **Club Awards**

These awards commemorate two of the finest players to represent the club. They are awarded based on the aggregate performances across all senior elevens, but subject to the qualifying conditions of the First XI.

The Jim McDermott award for this season went to evergreen **Leigh Hardham** who scored 296 runs at an average of 42.3. This is the fifth time Leigh has won this award.

Charlie Lloyd took 28 wickets for the season across the 3rd and 4th XIs, at a fine average of 11.5, and takes home the Don Johnston award.







**Charlie Lloyd** 

#### Jim McDermott & Don Johnston Winners

This award was introduced in 1992 in honour of the 2 players who had outstanding Turf careers.

Season	Jim McDermott	Runs	Ave	<b>Don Johnston</b>	Wickets	Ave
1992-93	J Bailes	333	41.63	N Paton	21	11.05
1993-94	B Nash	300	60.00	S Goold	31	12.45
1994-95	D Hardham	345	34.50	B Nash	20	12.25
1995-96	R Paulpillai	394	39.40	C Bannon	29	12.90
1996-97	P Way	515	57.22	P Way	30	10.47
1997-98	P Way	556	55.60	J Hancock	57	9.05
1998-99	K Jayasuriya	302	43.14	A Paton	28	12.79
1999-00	K Jayasuriya	309	44.14	J Gange	21	10.14
2000-01	L Hardham	318	35.33	J Gange	21	11.00
2001-02	I Konara	365	36.50	A Paton	24	11.00
2002-03	L Hardham	334	33.40	D Anderson	36	8.86
2003-04	L Hardham	417	46.33	S Thornton	33	10.27
2004-05	J Ivory	262	32.75	D Hardham	24	7.75
2005-06	T Lamb	475	47.50	D Hardham	23	8.48
2006-07	T Lamb	615	47.31	M Hardy	33	12.42
2007-08	R Symons	251	35.86	D Hardham	28	9.68
2008-09	J Bailes	417	59.57	D Carrick	20	7.30
2009-10	R Symons	347	38.56	L Hardham	21	7.57
2010-11	L Hardham	209	69.67	W Rudge	49	10.24
2011-12	T Lamb	464	42.18	P Gupta	27	14.70
2012-13	T Lamb	760	50.67	A Paton	26	9.38
2013-14	J Atkinson	439	43.90	I Khan	21	9.00
2014-15	T Lamb	500	38.46	T Lamb	29	13.48
2015-16	D Parkinson	212	53.00	P Carter	22	13.77
2016-17	R Grenville	337	30.64	J Ward	20	14.45
2017-18	B Kruger	735	81.67	D Parkinson	23	12.78
2018-19	B Kruger	778	64.83	D Prasad	25	10.72
2019-20	D Prasad	377	53.86	B Kruger	23	10.09
2020-21	J Williams	353	35.30	no award		
2021-22	L Hardham	213	35.50	J Patel	28	7.93
2022-23	T Gandhi	359	39.89	J Anstee	20	16.50
2023-24	L Hardham	296	42.29	C Lloyd	28	11.54

Annual Report 2023-24

### **Records and Notable Performances**

#### **BATTING**

	Overall			Turf Only		
HIGHEST N	UMBER OF RUN	IS				
	L. Hardham	15014		L. Hardham	14470	
HIGHEST N	UMBER OF RUN	IS in FIR	ST XI			
	L. Hardham	9786				
HIGHEST N	UMBER OF RUN	IS IN A S	SEASON			
1 <sup>st</sup> Eleven 2 <sup>nd</sup> Eleven 3 <sup>rd</sup> Eleven 4 <sup>th</sup> Eleven 5 <sup>th</sup> Eleven 6 <sup>th</sup> Eleven	B. Kruger A. Lundy S. Watson A. Forscutt D. McDermott A Poore	778 635 516 578 671 534	2018-19 1935-36 1939-40 1938-39 1985-86 1975-76	D. Hardham J. McAlister P. Way	448 468 556	1988-89 1956-57 1997-98
HIGHEST N	UMBER OF RUN	IS IN A S	SINGLE SEASON for the	e CLUB		
	J. Bailes M. Morris	823 901	1989-90 2019-20 (including mid-	B Kruger week T20 matches)	778	2018-19
BEST BATT	ING AVERAGE	N A SEA	ASON			
1 <sup>st</sup> Eleven 2 <sup>nd</sup> Eleven 3 <sup>rd</sup> Eleven 4 <sup>th</sup> Eleven 5 <sup>th</sup> Eleven 6 <sup>th</sup> Eleven	B. Kruger J. McAlister D. Allamby D. McDermott R Smale T McIlvenna	81.7 70.0 76.5 62.6 93.8 65.7	2017-18 1952-53 1987-88 1982-83 1989-90 1976-77	D. Hardham	64.0	1988-89
HIGHEST IN	IDIVIDUAL SCO	RE				
1 <sup>st</sup> Eleven 2 <sup>nd</sup> Eleven 3 <sup>rd</sup> Eleven 4 <sup>th</sup> Eleven 5 <sup>th</sup> Eleven 6 <sup>th</sup> Eleven	E. Wolsley A. Forscutt S. Hay S. Hancock D. McDermott A Poore	198 177 156 178 218 129	1932-33 v Tooronga (G 1922-23 v Tooronga 1987-88 v Sandringham 1997-98 v Beaumaris 1985-86 v Notting Hill 1977-78 v Princes Park	J. Mark	181 172*	2013-14 v Cheltenham 1985-86 v Sth Caulfield
HIGHEST IN	ININGS SCORE					
1 <sup>st</sup> Eleven 2 <sup>nd</sup> Eleven 3 <sup>rd</sup> Eleven 4 <sup>th</sup> Eleven 5 <sup>th</sup> Eleven 6 <sup>th</sup> Eleven	446 1937-38 378 1930-31 443 1941-42 362 1956-57	v Malve v Ashbu v Sandri v Glen li	rton (GF) ingham ris	8/370 2006-07 v 0 8/378 1964-65 v 0 9/425 1983-84 v i	Ormond	
HIGHEST R	ECORDED PAR	ΓNERSH	IPS			
1st wkt A 1st " Ti 2nd " A 2nd " Ti 3rd " A 4th " A 4th " Ti 5th " A 6th " A 7th " A 8th " A 9th " A 10th " A	II 271 A Lougurf 223 J Atkir 209* J Baile urf 208 L Woo III 264 A Cror 209 R Sym II 232 J Graf III 218 G Hay III 160 A Graf III 17 P Way	ghron (11 nson (87) es (100*) ed (125) ell (107) nin (105*) nons (98) nam (146 (70) phy (39*) nam (103 ch (60)	9) R Smale (157) T Lamb (181) B Nash (116*) A Wood (133) W Driver (116) G Eakins (137) T Newton (120) *) A Cooke (97) J Martin (132) P Hiland (100*) B) P Way (57) D Murphy (91*) J Dennis (29*)	1989-90 5th XI 2013-14 1st XI 1993-94 5th XI 2009-10 4th XI 1958-59 1st XI 1931-32 2nd XI 2007-08 3rd XI 1966-67 1st XI 2000-01 2nd XI 1981-82 3rd XI 1972-73 2nd XI 1982-83 2nd XI 1968-69 2nd XI	v Chelt v St Le v Middl v Richn v Toord v McKii v Flemi v Old M v Highe v Moord v Highe	onards e Park nond District onga nnon (SF) ington-Kensington (SF) Mentonians ett ett abbin Park

Annual Report 2023-24 Page 79

the wicket have not been determined

### **Records and Notable Performances**

#### **BOWLING**

	_		50112			
	Overall			Turf Only		
HIGHEST NUM	BER OF WICKETS					
	A. Schrape	954		D. Johnston	823	
LICUEST NUM	IBER OF WICKETS in					
HIGHEST NOW				A Deter	F20	
	A. Schrape	747		A Paton	530	
HIGHEST NUM	IBER OF WICKETS II	N A SEASO	ON			
1 <sup>st</sup> Eleven	D. Johnston	89	1955-56			
2 <sup>nd</sup> Eleven	D. Johnston	77	1969-70			
3 <sup>rd</sup> Eleven	J. McAlister	59	1957-58	N4 N7 1 1	00	1000 70
4 <sup>th</sup> Eleven 5 <sup>th</sup> Eleven	W. Bailey C. Tuddin	73 68	1949-50 1932-33	M. Vandersluys	68	1969-70
6 <sup>th</sup> Eleven	J. Hilton	68	1975-76			
	IG AVERAGE IN A SE		4040.40	A . O = la =	<b>5</b> 00	4054.55
1 <sup>st</sup> Eleven 2 <sup>nd</sup> Eleven	L. Bristowe J. Wilde	4.00 4.80	1918-19 1920-21	A. Schrape J. McNabb	5.20 5.70	1954-55 1954-55
3 <sup>rd</sup> Eleven	L. Rees	5.20	1952-53	B. Taylor	5.75	1985-86
4 <sup>th</sup> Eleven	P. Brown	5.20	1945-46	A. Cooper	5.91	1962-63
5 <sup>th</sup> Eleven	W.Harwood	4.00	1930-31	7 Occpoi	0.01	1002 00
6 <sup>th</sup> Eleven	J. Hilton	6.72	1977-78			
HIGHEST NUM	IBER OF WICKETS IN	N AN INNIN	IGS			
1st Eleven	A. Paton	9/18	2000-01 v Old Men	tonians		
. 2.01011	A. Schrape	9/23	1949-50 v North Ca			
	A. Schrape	9/29	1954-55 v Moorabb			
	P. Way <sup>'</sup>	9/34	1981-82 v Bentleigh	1		
2 <sup>nd</sup> Eleven	J. McNabb	9/3	1954-55 v Hampton			
	E. Cove	9/14	1920-21 v Ormond			
	D. Johnston	9/39 †		University (2nd inns)		
	R. Hanna	9/60	1957-58 v MHSOB			
3 <sup>rd</sup> Eleven	W Gray	9/19	1928-29 v Oakleigh			
	M. Hardham	8/5	1959-60 v Ormond	(0 1: )		
	R. Trevethan	8/8 8/25 *	1976-77 v Ormond			
	C. Rudge P. Hidson	8/25 * 8/25	1966-67 v Brighton 1982-83 v Nth Caul			
	C. Rudge	8/26	1972-73 v McKinno			
	M. Hardham	8/27	1959-60 v Sandring			
	P. Hidson	8/35	1974-75 v Chelsea	indin		
	C. Rudge	8/39	1972-73 v McKinno	n		
	D. Allamby	8/41	1986-87 v Ormond			
	D. Tigges	8/33	2002-03 v Highett			
4 <sup>th</sup> Eleven	R. Johnston	9/13	1959-60 v Carnegie	<del>)</del>		
	D. McDermott	9/31	1964-65			
	C. Rudge	9/51	1972-73 v Chelsea			
Eth Elemen	N. Harbour	9/52	1969-70 v Highett	O (OF O1:)		
5 <sup>th</sup> Eleven 6 <sup>th</sup> Eleven	C Rudge J Hilton	9/24 * 9/31		Cross (GF, 2nd inns)		
	including hat-trick † i		1975-76 v McKinno o hat-tricks	n (zna inns)		
	BER OF WICKETS IN	Ū				
1st Eleven	A. Schrape R. Parker	14/46 14/61	1949-50 v North Ca 1969-70 v East Mal			
	F. Glenie	14/01	1930-31 v East Cau			
	H. Scoullar	14/100	1934-35 v Ormond	inou		
2 <sup>nd</sup> Eleven	E. Cove	14/14	1920-21 v Ormond			
·	A. Smith	14/53	1958-59 v Hamptor	1		
	D. Johnston	14/64	1969-70 v Latrobe l			
3 <sup>rd</sup> Eleven	C. Rudge	16/65	1972-73 v McKinno			
4 <sup>th</sup> Eleven	A. Cooper	15/59	1962-63 v Franksto	n		
	N. Harbour	15/89	1969-70 v Highett			
5 <sup>th</sup> Eleven	C Rudge	12/34	1965-66 v Southern	r Cross (GF)		
6th Flores	W. Moore	12/85	1962-63 v Clayton	n		
6 <sup>th</sup> Eleven	J Hilton	14/61	1975-76 v McKinno	II		

Annual Report 2023-24

Page 80

# **Senior Batting Averages**

					Dutting A	voia	900			
Season	First XI		Second XI		Third XI		Fourth XI		Fifth XI	
10/11	Unknown									
11/12	Unknown									
12/13	RL Dick	27.6								
		19.2								
13/14	W Kemp									
14/15	EJ Day	35.8								
15/16	W Bristowe	20.1								
16/17	L Bristowe	18.5								
17/18	A Forscutt									
18/19	EJ Day	58.0								
19/20	A Forscutt	24.5	F Armstrong	20.8						
20/21	T Quarterman		A Freeman	29.0						
21/22	H Moyes	27.0	F Armstrong	20.0						
	•		•							
22/23	T Walker		E Watson snr							
23/24	E Backman		E Wolsley							
24/25	F Glenie		E Forscutt							
25/26	W Perrins		F Armstrong							
26/27	E Wolsley		T Walker		A Sanday					
27/28	W Perrins		W Bristowe		A Sanday		E Andrews			
28/29	F Armstrong		G Eakins		P Love		P Day			
29/30	E Wolsley		L Gregory		J Heywood		A Lundy		R Mathers	
30/31	C Williams	21.0		25.5		11.3	•	21.2		12.1
		21.0	L Gregory	25.5	R Mathers		A Lundy	31.3	JW Murray	
31/32	C Williams	32.4	L Gregory	32.4	E Robertson	16.8	A Lundy	29.0	F Whelan	16.8
32/33	E Wolsley	40.9	G Eakins	27.2	A Forscutt	33.3	J Berry	10.6	A Lundy	32.5
33/34	C Williams		N Dennis		J Reid		D Taylor		W Riley	
34/35	E Wolsley	38.6	A Lundy	27.9	A Forscutt	28.8	A Watson	19.1	E Cove	16.7
35/36	J McAlister	44.9	A Lundy	39.7	A Forscutt	26.0	E Cove	18.3	E Watson	14.2
36/37	A Robertson	31.7	A Lundy	32.4	l Jack	36.3	E Cove	20.2	K Hardcastle	14.4
37/38	J McAlister	70.3	R Bailey	25.4	S Watson	23.8	A Watson	13.2	K Watson	15.1
38/39	J McAlister	30.3	A Robertson	41.0	L Watson	28.3	A Forscutt	32.1	J Evans	17.0
39/40	A Robertson		K Watson		S Watson		A Forscutt		D Dent	
40/41	A Robertson		R Moore		S Watson		L Bristowe		J Eakins	
41/42	K Rice		S Meeks		P Brown		L Bristowe		R Parker	
42/43	A Robertson		W Flude		S Watson		T Walker		J McCarron	
43/44	J McAlister	35.5	M Quinliven	21.0	J Berry	26.7	B Carland	22.6		
44/45	J McAlister		S Meeks		E Armstrong		A Watson			
45/46	J McAlister	28.2	W Gallagher	21.5	S Watson	30.2	A Forscutt	22.5	R Waterman	17.6
46/47	C Rundell	40.0	R Moore	35.5	K Robinson	21.0	K Walker	25.9	N Quayle	23.1
47/48	H Rushen	47.0	K Rice	24.2	S Francis	20.0	J McKinnon	37.4	B Carland	16.2
48/49	J McAlister		S Meeks	33.5	S Francis	21.3	T Ryan	36.8	R Mainsbridge	21.7
49/50	H Rushen	38.0	F Hayes	25.8	S Francis	28.3	A Watson	17.5	L Cooper	15.1
50/51	J McAlister	38.0	J Berry	27.6	E Watson	21.2	W Flude	25.7	A Bristowe	13.9
51/52	S Meeks	35.5	R McDermott	22.7	J Harwood	18.9	L Cooper	19.9	G Peddle	8.5
52/53	K Parker	48.0	J McAlister	70.0	M Hardham	33.7	L Cooper	21.3	G Tuddin	14.0
53/54	K Parker	46.6	H Rushen	31.4	J Berry	26.8	G Tuddin	29.7	N Riach	27.8
54/55	K Parker	22.6	N Thornhill	20.6	M Hardham	23.6	W Armstrong	16.5	A Watson	27.0
							•		A Watson	
55/56	G Pugh	23.6	J McAlister	25.6	G Browne	31.2	E Watson	23.1		
56/57	D Johnston	25.1	K Watson	18.2	J McAlister	31.0	E Watson	18.0		
57/58	J McDermott	26.7	R Hanna &	16.0	R Booth	23.7	D McDermott	28.3		
			R Aubrey							
58/59	D Kivell	38.1	R Aubrey	18.2	J McAlister	20.5	K Watson	18.1		
59/60	J McDermott	19.1	J McAlister	27.7	B Chalk	11.8	B Murray	30.1		
60/61	J McDermott	24.3		12.6		19.1	J Macwhirter	22.1	V Rodwell	16.6
			G Pugh		D Greig					16.6
61/62	D Kivell	33.1	G Pugh	16.8	J McAlister	25.7	K Jungwirth	22.6	D Davis	20.6
62/63	J McDermott	22.2	P White	21.0	R Craig	21.2	K Watson	12.2	W Singleton	17.6
63/64	J McDermott	29.1	PC Newton	28.4	M McMahon	22.5	J McAlister	33.5	P Willis	22.8
64/65	PC Newton	30.3	J McAlister	26.0	W Trevethan	28.1	N Woodberry	20.4	N Burne	16.4
65/66	PC Newton	29.7	P White	23.6	K Sharkie	16.4	A Robertson 8	20.4	T O'Bryan	22.4
							D Hardham		,	
66/67	J Graham	42.7	R Blaze	31.6	L Cooper	20.3	J McAlister	19.6	P Willis	24.1
67/68	A Cooke	44.5	B Brown	26.1	W Trevethan	17.6	J McAlister	16.9	A Watson	26.0
68/69	PC Newton	34.4	D Macwhirter	35.7	W Trevethan	21.8	J McAlister	25.3	A Watson	27.3
69/70	l Walker	37.3	P Way	37.4	A Cooper	14.4	D McDermott	24.7	No Winner	
70/71	A Cooke	40.9	PC Newton	34.4	J Coghill	11.7	No Winner			
71/72	R Blaze	30.4	B Fitts	26.9	J Coghill	15.9	E Watson	18.9		
72/73	D Healy	34.2	JA Gilbert	19.9	l Walker	10.4	J Ricato	11.4	l Hyde	10.0
73/74	R Coghill	32.8	J Siemon	21.0	H Hayes	15.2	D McDermott		P Blake	15.3
74/75	J Whitelaw	31.7	I Wilton	24.1	PS Newton	26.1	J Frew	21.4	J Cafarella	28.2
, . 3	J TTIMOIG VV	J			. 5 . 10111011	_5.1	3 3 **		Janarona	_5.2

# **Senior Batting Averages (Cont.)**

			Octiloi	Duti	ing Aver	agus	(30111.)			
Season	First XI		Second XI		Third XI		Fourth XI		Fifth XI	
75/76	D Hardham	27.4	B Fitts	45.1	G Burns	29.2	G Krenn	27.8	E Watson	27.6
76/77	J Whitelaw	47.3	D Macwhirter	24.4	J Coghill	22.0	J Frew	45.6	K Watson	32.5
77/78	J Whitelaw	41.1	D Hardham	26.2	S Gifford	24.3	G Krenn	25.5	J Gange	30.2
78/79	J Graham	25.2	J Pinches	15.6	J McDermott	24.3	P Hay	20.4	J Gange	40.7
79/80	J Graham	29.5	D Macwhirter	14.5	G Hay	22.3	S Gifford	31.3	John Hindmarsh	30.2
80/81	P Hay	18.3	J McDermott	16.9	G Keetley	24.0	W Walker	28.9	P Gellie	18.1
81/82	J Graham	36.5	A Read	19.9	M Delaharpe	35.6	S Gifford	23.4	D Sturt	27.9
82/83	L Hardham	49.5	D Murphy	44.5	M Pellissier	42.0	D McDermott	62.6	G Russell	38.5
83/84	L Hardham	40.9	D Hardham	26.1	J Mark	44.7	P Hiland	53.6	John Hindmarsh	25.9
84/85	L Hardham	36.9	R Blaze	33.7	l Walker	42.4	J Dennis	32.4	H Laurenson	35.3
85/86	R Humphries	37.8	l Walker	17.3	R Bailes	28.3	S Gifford	23.0	D McDermott	83.9
86/87	L Hardham	35.4	P Hiland	26.3	D McDermott		G Burns	26.4	N Paton	17.8
87/88	L Hardham	36.6	K O'Halloran	28.1	D Allamby	76.5	G Burns	27.3	J Gray	32.7
88/89	L Hardham	49.8	D Hardham	64.0	R Blaze	27.0	D McDermott	25.2	A Loughron	20.4
89/90	L Hardham	42.5	D Hardham	18.8	J Bailes	33.7	J McDermott	29.8	R Smale	93.8
90/91	D Jacobson	24.7	M Doyle	32.5	R Breddy	32.5	G Hay	30.9	N Eagleton	15.1
91/92	R Humphries	37.1	D Hardham	29.0	A Price	28.0	S Gifford	16.0	Rob Gray	40.1
92/93	L Hardham	26.8	G Stogiannidis	30.6	D McDermott	45.4	A Loughron	16.0	Rob Gray	23.3
93/94	B Nash	36.8	K O'Halloran	36.9	D Hardham	23.5	D Evans	19.6	C Lee	14.6
94/95	D Allamby	26.3	D Hardham	34.5	G Hay	30.6	R Breddy	28.2		
95/96	R Paulpillai	39.4	A Trevethan	21.6	l Walker	22.8	S Gifford	25.1	S Hancock	28.7
96/97	K Jayasuriya	42.5	D Hardham	18.9	R Jones	37.8	P Way	57.2	J Gange	29.8
97/98	K Jayasuriya	40.1	P Hay	21.4	l Walker	19.6	P Way	55.6	S Busch	51.8
98/99	K Jayasuriya	43.1	P Hay	23.5	P Way	27.2	J Gange	23.9		
99/00	K Jayasuriya	44.1	P Hay	19.5	No Winner		G Rogers	29.0		
00/01	L Hardham	35.3	D Hardham	37.7	B Smith	20.1	A Youl	16.8		
01/02	I Konara	36.5	G Hay	24.3	D McDermott	17.6	No Winner			
02/03	S Hawking	28.9	L Hardham	33.4	J Seal	32.6	J Gray	21.3		
03/04	L Hardham	46.3	No Winner		D McDermott	27.4	J Bamford	27.8		
04/05	J Ivory	32.8	No Winner		l Walker	28.7	Robin Nahas	21.0		
05/06	T Lamb	49.4	No Winner		A Spittal	48.0	No Winner			
06/07	T Lamb	47.3	S Hay	25.0	JN Banks	37.8	No Winner			
07/08	N Bird	23.4	JN Banks	39.0	R Symons	35.9	D McDermott			
08/09	N Bird	23.9	A Wood	30.9	J Bailes	66.2	A Favaloro	30.5		
09/10	B Middleton	27.2	T Jedwab	35.3	R Symons	41.8	A Wood	25.4		
10/11	T Lamb	61.8	R Phillips	29.5	R Symons	33.2	No Winner			
11/12	T Lamb	42.2	R Phillips	29.4	P Gyi	17.5	P Hay	20.4		
12/13	T Lamb	50.7	Z Goold	31.6	V Mehta	17.2	No Winner			
13/14	J Atkinson	42.9	R Phillips	27.7	I Khan	22.0	T Jedwab	40.7		
14/15	T Lamb	38.5	L Hardham	31.2	No Winner		D Rea	18.8		
15/16	D Parkinson	53.0	M McMahon	48.8	D Hardham	17.5	D Rea	28.9	G Hansen	24.7
16/17	R Grenville	30.6	L Hardham	26.1	D Bonnici	31.2	A Saldi	28.3	H Holzer	26.0
17/18	B Kruger	81.7	L Hardham	45.6	D Bonnici	27.3	P Shetty	22.9	G Eyres	57.0
18/19	B Kruger	64.8	L Hardham	36.6	No Winner		D Prasad	31.6		
19/20	M Morris	50.4	Z Goold	27.6	No Winner		D Prasad	53.9		
20/21	A Hay	27.1	D Venturoni	19.0	No winner		K Padmanabh			
21/22	A Ross	30.2	H Zandberg	26.4	L Hardham	33.2	R Mathyam	26.6		
22/23	T Gandhi	39.9	J Handley	30.4	L Hardham	26.4	S Thangaraju			
23/24	T Gandhi	38.4	J Handley	37.4	L LHardham	42.3	J Gill	35.3	N Patnaik	39.1
49/40	Sixth XI	111								
48/49 75/76	K Anderson	14.1								
75/76 76/77	T McIlvenna	41.9 65.7								
77/78	T McIlvenna T McIvenna	65.7 38.9								
23/24	J Gill	36.9 45.0								
23/2 <del>4</del>	o Gili	45.0								

# **Senior Bowling Averages**

			361	1101 1	Downing F	Mela	iges			
Season	First XI		Second XI		Third XI		Fourth XI		Fifth XI	
10/11	Unknown									
11/12	Unknown									
12/13	W Bradley	7.5								
13/14	F Carter	9.6								
14/15	W Bristowe	7.5								
15/16	EJ Day	6.7								
16/17	L Bristowe	7.6								
17/18	Unknown									
18/19	L Bristowe	4.0								
19/20	A Watson snr	7.2	W Wilde	8.5						
20/21	A Watson snr	6.5	J Wilde	4.8						
21/22	W Wilde		A Freeman							
22/23	T Walker		E Watson snr							
23/24	F Cameron		L Emmins							
24/25	F Glenie		F Glenie							
25/26	F Glenie		J Jackson							
26/27	M Yates		J Jackson		A Sanday					
27/28	T Walker		W Grant		R Harper		E Andrews			
28/29			_		F Scrivenor					
	F Schrape		W Grant				A Cronin		\\/	
29/30	J Hanley	0.0	W Grant		W Gray	0.4	S Cooper	0.0	W Harwood	4.0
30/31	F Scrivenor	6.3	W Isbister	5.7	K Addison	8.4	C Tuddin	6.9	W Harwood	4.0
31/32	F Schrape	8.8	E Grant	9.1	W Harwood	10.9	C Tuddin	5.6	A Schrape	8.3
32/33	F Schrape	8.2	W Gray	6.4	W Harwood	5.7	J Berry	6.2	C Tuddin	6.2
33/34	F Glenie		W Gray		P Brophy		F Whelan		M Condron	
34/35	F Schrape	7.9	W Gray	8.4	W Harwood	5.4	F Whelan	9.0	R Dutton	5.6
35/36	F Schrape	10.0	H Waters	7.0	W Grant	7.9	W Harwood	8.3	K Hardcastle	14.4
36/37	F Schrape	8.7	W Gray	11.5	P Brophy	6.6	A Watson	16.1	K Hardcastle	9.6
37/38	F Schrape	8.7	W Gray	9.4	R Longney	7.3	WA Bristowe	7.7	K Watson	11.3
38/39	H Waters	11.1	F Schrape	9.9	E Watson	13.6	R Kneale	8.0	L Riddiford	12.8
39/40	A Wood		P Brophy	0.0	E Watson	10.0	R Gillam	0.0	D Dent	12.0
40/41	A Wood		R Kneale		R Whitehead		W Harwood		F Hopkins	
41/42	A Schrape		E Watson		R Whitehead		W Harwood		R Parker	
42/43	R Whitehead		T Kirk		R Parker		T Walker		J Carland	
43/44	N Hall	8.3	T Kirk	8.7	M Dyson	8.9	W Harwood	11.4		
44/45	F Schrape		T Kirk		T Walker		W Harwood			
45/46	R Willison	8.5	T Kirk	7.4	G Barker	7.8	P Brown	5.2	J Laycock	4.5
46/47	A Schrape	7.8	L Rees	11.5	S Jeffreys	8.1	J Robie	14.2	T Ryan	7.3
47/48	J Francis	9.5	T Kirk	7.7	K Jeffreys	8.5	J Brown	6.6	N Rodgers &	5.5
									T Walker	
48/49	J Francis		T Kirk	8.4	S Jeffreys	6.8	T Ryan	7.2	G Waterman	8.5
49/50	A Schrape	7.2	P Barr	8.1	J McKinnon	9.8	W Bailey	8.1	G Tuddin	7.8
50/51	A Wood	8.5	G Marsh	7.3	J Harwood	8.1	N Riach	7.2	L Robinson	7.1
51/52	A Schrape	11.1	L Taylor	8.6	J Macwhirter	6.7	R Seal	15.5	A Pollard	12.6
52/53	A Schrape	8.8	T Kirk	10.1	L Rees	5.2	G Browne	10.1	W Waterman	8.6
53/54	S Jeffreys	7.2	T Kirk	9.2	L Rees	8.9	G Tuddin	7.3	N Riach	7.3
54/55	A Schrape	5.4	J McNabb	5.7	T Kirk	12.3	W Armstrong	17.6	No Winner	
55/56	A Schrape	6.6	E Calvert	7.0	K Rule	12.8	E Watson	12.3		
56/57	D Johnston	6.8	R Hanna	8.8	J McAlister	8.5	J Macwhirter	9.2		
57/58	D Johnston	9.8	R Hanna	11.1	J McAlister	6.6	J Macwhirter	8.0		
58/59	A Schrape	8.7	A Smith	10.4	W Butler	10.0	A Francis	15.0		
59/60	A Schrape	12.8	J McAlister	15.2	M Hardham	8.9	R Johnston	6.8		
60/61	D Johnston	11.3	R Johnston	7.3	D Duff	7.7	J Macwhirter	6.2	W Moore	13.7
61/62	D Johnston	14.9	R Johnston	11.9	P Wiseman	12.9	T Killen	8.4	W Moore	16.8
62/63	D McDermott	13.9	R Johnston	9.6	W Butler	12.0	A Cooper	5.9	W Moore	10.8
63/64	D Johnston	8.5	A Cooper	8.3	W Butler	8.7	M Hardham	9.8	A Campbell	10.3
64/65	R Johnston	9.3	A Cooper	13.5	D Wilkinson	11.3	M Hardham	9.2	N Burne	7.2
65/66	K Jungwirth	16.6	D Wilkinson	12.1	W Butler	10.1	N Harbour	10.4	C Rudge	10.8
66/67	A Graham			11.3			N Harbour	6.8	M Horton	16.7
67/68		11.8	D Johnston		C Rudge L Morison	11.9		11.6	P Murr	
	R Parker	14.3	D Johnston	12.0		12.8	J Ricato			20.6
68/69	R Parker	11.9	D Johnston	10.5	R Johnston	13.8	N Macwhirter	11.2	No Winner	
69/70	P White	8.0	D Johnston	7.9	C Rudge	8.9	M Vandersluys		No Winner	
70/71	I Wilton	11.1	D Johnston	7.4	D Macwhirter	14.2	N Harbour	18.1		
71/72	R Parker &	13.2	P Hidson	9.3	J Coghill	9.1	N Harbour	15.7		
	P White									
72/73	P Way	16.3	P Hidson	13.6	L Morison	12.4	H Hayes	16.5	W Gunther	16.6
73/74	P White	12.8	G Ryan	13.4	H Hayes	7.0	J Gange	9.9	J Cafarella	12.0
74/75	A Graham	9.2	D Weaver	9.6	S Goold	9.2	N Harbour	13.9	R Jones	10.8

# Senior Bowling Averages (Cont.)

0	First VI		0		The land VI		Farrath VI		Fifth VI	
Season	First XI	16.0	Second XI	0.2	Third XI	10.7	Fourth XI	11.0	Fifth XI	12.0
75/76	A Graham	16.8	G Ryan	9.2	G Burns	12.7	N Harbour	11.0	I Lonsdale	13.9
76/77	P Way	15.1	D Weaver	15.2	R Trevethan	16.7	N Macwhirter	11.5	T Collins	10.5
77/78	J Graham	12.2	P Hidson	14.3	P White	8.7	H Hayes	13.1	J Gange	14.0
78/79	J Whitelaw	10.8	P White	10.8	P Murr	10.1	H Hayes	13.6	J Gange	11.7
79/80	P Way	15.3	P Hidson	22.7	J Dennis	9.9	G Samson	14.2	P Gellie	19.9
80/81	J Graham	12.3	G Burns	9.8	D Macwhirter	7.3	J Gange	10.0	R McConchie	10.3
81/82	P Way	14.7	R Breddy	15.7	P Hidson	11.6	G de Laine	12.1	P Gellie	16.4
82/83	J Graham	18.7	R Breddy	21.8	P Hidson	12.7	P Murr	8.3	B Nash	19.3
83/84	P Way	14.8	P Thompson	19.1	J Gange	13.1	C Dent	14.7	A Price	13.4
84/85	P Way	16.8	No Winner		R Breddy	20.9	S Gifford	11.3	H Laurenson	14.0
85/86	R Humphries	16.4	No Winner		B King	5.8	G de Laine	12.5	No Winner	
86/87	R Laws	19.6	S Goold	9.8	D Allamby	11.2	G Burns	16.9	No Winner	
87/88	R Laws	12.8	D Wilkinson	15.9	G de Laine	12.6	G Burns	12.1	R Breddy	8.6
88/89	D Weaver	15.2	D Wilkinson	12.2	R Breddy	10.6	P Gellie	14.1	J Gange	13.9
89/90	B Carbone	10.4	P Way	12.2	S Goold	15.8	R Obee	15.9	J Dent	13.5
90/91	D Weaver	14.7	No Winner		R Obee	28.9	A Williams	13.2	J Gange	19.0
91/92	A Paton	21.5	R Bohemann	11.8	No Winner		No Winner		No Winner	
92/93	D Weaver	16.3	R Obee	18.4	S Goold	14.3	No Winner		M Sperling	13.6
93/94	D Weaver	14.4	R Obee	14.9	D Hardham	11.8	S Mills	12.0	No Winner	
94/95	D Allamby	17.7	R Obee	17.5	S Goold	13.7	C Bannon	8.8		
95/96	R De Silva	13.9	C Bannon	11.0	A Yusuf	22.5	R Paton	14.1	B Gillespie	14.9
96/97	A Paton	20.9	No Winner		R Breddy	11.8	P Way	10.5	P Gyi	20.6
97/98	A Paton	17.2	G Hay	24.8	P Gyi	17.3	J Hancock	9.1	C Martin	15.3
98/99	A Paton	12.8	No Winner		P Way	13.2	J Gange	20.3		
99/00	A Paton	15.6	R Breddy	11.1	No Winner		J Gange	10.1		
00/01	A Paton	14.7	No Winner		S Shaw	20.8	J Gange	12.6		
01/02	A Paton	11.0	No Winner		S McDonell	16.7	S Thornton	8.5		
02/03	S Hay	10.3	L Hardham	11.7	D Tigges	14.1	D Anderson	8.1		
03/04	A Paton	13.5	A Strain	11.5	l Walker	16.1	S Thornton	10.3		
04/05	N Edwards	12.4	D Hardham	7.8	l Walker	12.5	Ron Nahas	10.3		
05/06	B Hardham	11.9	D Hardham	8.3	E Stevenson	12.4	P Carter	17.9		
06/07	G Poulter	16.0	S Hay	10.8	G de Laine	10.6	P Carter	12.5		
07/08	D Scott	15.1	D Hardham	9.6	V Mehta	18.3	D Hay	15.2		
08/09	B Hardham	9.9	No Winner		D Carrick	6.4	P Paranagama	a 9.8		
09/10	B Hardham	13.8	L Hardham	7.6	V Mehta	10.1	No Winner			
10/11	W Rudge	10.2	D Hay	7.5	D Hardham	10.1	No Winner			
11/12	No Winner		P Gupta	12.8	D Tigges	14.7	No Winner			
12/13	J Handley	14.8	A Paton	9.5	D Hardham	12.2	No Winner			
13/14	F Fairhead	22.5	T Fierenzi	12.4	I Khan	9.0	P Paranagama	a 13.7		
14/15	T Lamb	13.5	I Khan	17.4	No Winner		R Gupta	9.5		
15/16	L Hill	14.8	P Gupta	13.7	No Winner		P Carter	14.2	No Winner	
16/17	No Winner		No Winner		J Ward	18.2	P Carter	14.6	No Winner	
17/18	D Parkinson	12.8	P Gupta	20.6	No Winner		V Hooda	9.7	No Winner	
18/19	B Kruger	17.5	T Fierenzi	18.2	No Winner		D Prasad	10.7		
19/20	B Kruger	10.1	Z Goold	17.7	No Winner		H Adapa	12.8		
20/21	No Winner		No Winner		No Winner		K Inampudi	14.7		
21/22	No Winner		S Hillemacher	15.1	No Winner		J Patel	7.9		
22/23	No Winner		J Handley	16.6	J Vanderkruk	13.1	J Patel	9.7		
23/24	T Ryan	13.4	J Vanderkruk		C Lloyd	11.6	J Gill	9.2	P Gupta	16.9
	Sixth XI									
48/49	K Bolle	9.7								
75/76	J Hilton	7.8								
76/77	J Hilton	9.4								
77/78	J Hilton	6.1								
23/24	J Gill	9.2								

# **Junior Batting Averages**

0.0/0=	Under 16		Under 16 B		Under 14		Under 14 B
26/27	Unknown		Unknown				
47/48 48/49	Unknown K Anderson	14.1	Unknown S Wilson	23.3			
49/50	B Dutton	14.1	3 WIISON	23.3			
50/51		18.2					
51/52		18.2					
52/53	D McDermott	21.0					
53/54		46.8					
54/55		16.1					
55/56		33.0					
56/57 57/58		31.0 20.8					
58/59		12.2	R Levey	15.5			
59/60		27.0	Unknown	10.0			
60/61		15.8	M Cooke	21.1			
61/62		34.8	B Salmon	39.9			
62/63	N Mansell	37.8	W Mitchell	12.9			
63/64	,	64.8	No Winner				
64/65		38.5	No Winner	/			
65/66 66/67	N Carbery	26.4	P Snooks	30.1			
66/67 67/68		36.1 31.6					
68/69		50.7					
69/70		58.9					
70/71		14.4					
71/72	P Chapman &	G Hallih	nan 13.9				
72/73		21.7					
73/74		25.4			R Rintoull	31.9	
74/75		12.9			I Griffin	55.3	
75/76 76/77		32.9 30.3			T Collins P Byford	43.0 31.3	
77/78		44.6			A Hanley	22.1	
78/79		25.3			A White	25.6	
79/80		24.8			B Nash	19.1	
80/81	J Smith	29.0			B Nash	30.2	
81/82		36.9			J Mark	64.1	
82/83	-	67.6			C Krivaci	63.2	
83/84 84/85		50.8 46.7			C Krivaci C Young	46.6 34.1	
85/86		37.6			J Dent	35.6	
86/87	O Tanvaoi	07.0			N Paton	58.9	
87/88	P Hajdinjak	23.9			A Gillbee	34.6	
88/89	N Paton 1	12.0			M Thomas	25.2	
89/90		71.9			B Jenkinson	27.1	
90/91		42.8					
91/92		56.9					
92/93	R Marshall	21.6					
95/96					J Short	25.9	
96/97	D Whitehouse	247			R Whitehouse		I Malaan 242
97/98 98/99	R Whitehouse J Rivett	24. <i>1</i> 25.4			B Hardham JG Banks	63.5 26.2	J McLean 34.3 B Hardham 29.6
99/00		86.5			A Hammer	36.7	J McLean 329.0
00/01		46.7			T Hardham	44.3	
01/02	T Hardham	29.8			J Sasson	33.9	
02/03	D Kell	75.3			S Hall	53.8	

# **Junior Batting Averages (cont.)**

03/04	Under 17		Under 17		<b>Under 15</b> JN Banks	35.0	Under 15		Under 15	
04/05	L Morrison	42.6			T Newton	25.1				
05/06	M Bunting	30.5			B Pratt	32.7	A Dimmick	27.0		
06/07	T Jedwab	34.0			D Freeman	18.6	B Skelton	16.0		
07/08	B Skelton	40.3			B Baxter	96.3	B Baxter	24.4		
08/09	J Mauro	30.8			L Wood	29.0				
09/10	L Wood	29.0	F D'addazio	39.0	R Sambell	57.0				
10/11					N Chapman	29.8				
11/12					T Fierenzi	59.5	A Ross	59.3	J Lee	27.0
12/13					S Pennell	85.0	T Emrose	33.3		
13/14	J Lee	52.0			J Brasher	31.8	A Hay	209.5		
14/15	T Emrose	88.8			J Williams	44.0	C Joyce	28.8		
15/16	T Deighton	33.0			J Williams	34.0	C Menara	24.4	S Seach	36.3
16/17	J Williams	54.0			M Delaney	33.5	W Slupecki	25.7	C Menara	28.9
17/18	J Coplestone	38.8	M Synman	13.4	J Hoyne	47.8	N Copleston	ne 50.6		
18/19	M Delaney	54.2	N.Eyres	35.00	D Holt	10.1	K Rossiter	48.0	C Anstee	43.7
19/20	No Winner				J Anstee	52.3	C Anstee	27.3	T Gardner	22.8
					Under 16					
20/21					A Mehta	135.3	H Zandberg	46.8	No Winner	
					Under 15					
21/22	W Parkin	72.5	H Zandberg	42.0	S Darvell	22.6	No Winner		O Scott-Wat	ers 44.3
					Under 16					
22/23	S Hawkina	52.7	S Briggs	48.3	R Parton	25.3	S Darvell	88.6	M Esposito	28.2
					Under 15					
23/24	L Anstee	41.0			J Williams	26.5	L Yankov	23.8		

# **Junior Bowling Averages**

Season 26/27	<b>Under 16</b> Unknown		Under 16 B Unknown		Under 14	Under 14 B
47/48	Unknown		Unknown			
48/49	G Marsh	4.1	Unknown			
49/50	S Thomas					
50/51	K Round	14.8				
51/52	P Tuddin	8.8				
52/53	F Jungwirth	10.8				
53/54	N Thornhill	5.4				
54/55	F Jungwirth	4.7				
55/56	G Jacobs	6.2				
56/57	J Burdekin	14.5				
57/58	G Clark	10.8				
58/59	R Taylor	6.4	R Thurston	12.0		
59/60	P Wiseman	5.7	Unknown			
60/61	B Salmon	4.8	M Cooke	4.3		
61/62	A Cooper	8.3	A Graham	7.0		
62/63	A Graham	6.9	P Hidson	14.8		
63/64	L Morison	7.6	BG Stevens	13.8		
64/65	P Hidson	12.1	No Winner			
65/66	N Carbery		P Snooks	15.4		
66/67	L Hardham	8.4				
67/68	N Macwhirter	6.8				
68/69	S Watson	8.6				
69/70	T Barker	7.4				

# Junior Bowling Averages (cont.)

Season	Under 16		Under 16 B		Under 14		Under 14 B				
70/71	P Chapman	12.5									
71/72	P Black	5.9									
72/73	D Weaver	10.3									
73/74	W Heslop	11.2			T Collins	10.4					
74/75	R McConchie	10.5			T Collins	5.2					
75/76	G Hay	11.1			R Richards	7.1					
76/77	T Collins	15.4			J Potter	8.6					
77/78	T Collins	13.4			G de Laine	11.7					
78/79	S Hay	19.2			B Nash	7.5					
79/80	G de Laine	26.0			B Nash	12.7					
80/81	M Vimpany	15.0			B Nash	6.6					
81/82	B Carbone	11.2			J Mark	8.9					
82/83	B Nash	12.5			A Paton	10.8					
83/84	J Mark	13.5			D Allamby	6.6					
84/85	A Price	15.0			C Young	12.0					
85/86	A Paton	6.3			J Dent	6.2					
86/87	711 atom	0.0			E Pyrgolios	4.4					
87/88	P Hajdinjak	21.8			E Pyrgolios	9.8					
88/89	N Paton	15.6			A Williams	8.1					
89/90	M Jenkinson	10.1			B Jenkinson	16.6					
					D Jenkinson	10.0					
90/91	A Williams	24.2									
91/92	W Dutton	15.3									
92/93	No Winner										
95/96					No Winner						
96/97					M Stevenson	11.8					
97/98	J Guest	28.8			A Roberts	12.1	B. Hardham	12.8			
98/99	J Guest	15.1			L Smith	10.0	M Goold	9.7			
99/00	T Lamb	11.6			No Winner		M Sherman	11.5			
00/01	M Goold	9.1			JN Banks	10.6					
01/02	No Winner	• • •			L Grant	18.9					
02/03	J Sasson	19.4			J Thurston	9.1					
02/00	Under 17	10.1	Under 17		Under 15	0.1	Under 15		Under 15		
03/04	Ondo: 17		Ondor 17		A Pogoriller	7.9	Ondor 10		Olidoi 10		
04/05	L Grant	9.7			No Winner	7.0					
05/06	L Skelton	15.5			M Arendtz	8.1	No Winner				
06/07	T Jedwab	17.4			C Walker	11.4	No Winner				
07/08	C Walker	14.2			L Middag	6.0	No Winner				
08/09	B Baxter	17.7			No Winner	0.0	INO WITHIE				
09/10		17.1	No Winner		S Richards	12.2					
10/11	J Walker	17.1	NO WITHE		S Holzer						
11/12						7.6	J Curtis	12.8	J Lee	13.4	
					W Kelly	7.6			J Lee	13.4	
12/13	11.00	10.0			PN Paranagar			18.3			
13/14	J Lee	12.2			W Elliot	13.3	P Hayne	8.6			
14/15	J Brasher	21.4			A Siioukas	6.1	No Winner	40.7	D.D. (	7.0	
15/16	No Winner	45.7			D Venturoni	14.4		13.7	D Porter	7.9	
16/17	D Venturoni	15.7	N. 140		No Winner		No Winner	- 4	J King	8.9	
17/18	T Kelly	11.9	No Winner		No Winner		T Noonan	7.4			
18/19	J Coplestone	10.2	No Winner		No Winner		K Rossiter	7.3	No Winner		
19/20	S McInerney	11.4			No Winner		H McInerney	8.6	No Winner		
					Under 16						
20/21					S Hawkins	7.1	No Winner		T Egan		9.2
					Under 15						
21/22	P Chivers	11.3	E Daly	18.2	O Lamba	16.7	H Cashman	9.6	R Parton	6.4	
					Under 16						
22/23	J Vanderkruk	13.5	No Winner		No Winner		R Bhargava	7.9	G Tragoma	ılas	9.7
					Under 15						
23/24	No Winner				No Winner		A Desai	11.9			

#### **Thanks**

On behalf of the Committee I would like to thank the following people: -

Mark Langham and his Junior Committee, Coaches, Team Managers, Umpires and Scorers

John Dennis for his role as First XI scorer and his tireless effort in preparing the Annual Report

John Hindmarsh for his role as Chairman of Selectors

Leigh Hardham for organising the Special Effort Raffle

The City of Glen Eira for their continued support

To the executives of the CSB, ISEC & AGCC

Murrumbeena Junior Football Club for their support and assistance

Murrumbeena Football Netball Club for their support and assistance

To all junior players who made themselves available to play senior cricket throughout the season

Jarrod Martin Honorary President

#### **Congratulations**

Hat-tricks

Oliver Croxford Hat-trick U/11 Sunday Croxford Round 6

Jack Byrne Hat-trick U/11 Sunday Ward Round 3

Our junior representative players: -

Harry Brennan (U12 Mitchell Shield)

Henry Taylor (U12 Browne Plate)

Flynn Corrie (U12 Squad)

Archer Heath (U14 Nolan Cup)

Liam Anstee (U18 Arnold Shield)

Harry Zandberg (U18 Arnold Shield)

Giorgia Tragomalas (Craig – Caulfield)

Sean Darvell (Craig – Malvern)

**Sam Briggs** (Dowling – Kingston Hawthorn)

Shriman Adapa (Dowling – Richmond)

100 game players:

Shriman Adapa

Premiership winning teams:

1st XI, 3rd XI, Sunday XI, U13B Ward and U13C Taylor

All senior and junior award winners

To all the premiership winning teams in the CSB and ISEC

Jarrod Martin

**Honorary President**